

Forsyth County,

North Carolina

Annual Comprehensive Financial Report

For the Fiscal Year Ended June 30, 2022

Prepared by the Forsyth County Finance Department:

Terri L. Goodman, CPA, Chief Financial Officer
Michael J. Phelps, CPA, Deputy Chief Financial Officer
Lee H. Plunkett, Assistant Chief Financial Officer
Carlton E. Absher, CPA, Controller and Systems Manager
Teresa G. Everhart, CISR, Risk Manager
Daphne Avery, Payroll System Manager
Kimberly N. Price-Shore, Grants Program Compliance Manager

Matthew W. Day, Fiscal Analyst
Adam J. Fernbach, Fiscal Analyst
Richard C. Rabold, Fiscal Analyst
Miranda C. Stafford, Fiscal Analyst
Marta Soriano, Risk Management Analyst

Regina G. Ireland, *Fiscal Supervisor*Mary Elizabeth (Beth) Godwin, *Accounting Specialist*

Ramona A. Jessup, *Payroll Specialist*Michelle A. Powell, *Payroll Specialist*


Brandi L. Holub, *Fiscal Technician*

Patricia L. Martin, Fiscal Technician

Linda S. McKenzie, Fiscal Technician

Richard G. Messick, Jr., Fiscal Technician

Kathy F. Taylor, Fiscal Technician



Forsyth County, North Carolina


Annual Comprehensive Financial Report For the Fiscal Year Ended June 30, 2022

TABLE OF CONTENTS

			Page
	oductory Section		
	Letter of Transmi		, I
	· · · · · · · · · · · · · · · · · · ·	Commissioners and County Officials	VII
	Organization Cha		VIII
	Certificate of Ach	ievement for Excellence in Financial Reporting	IX
II. Fina	ancial Section:		
	Report of Indepe	ndent Auditor	i
	Management's D	iscussion and Analysis	1
	Basic Financial St	atements:	9
	Government-	wide Financial Statements:	
	Exhibit 1	Statement of Net Position	10
	Exhibit 2	Statement of Activities	11
	Fund Financia	al Statements:	
	Exhibit 3	Balance Sheet – Governmental Funds	12
	Exhibit 3.1	Reconciliation of Governmental Funds Balance Sheet to the Statement of Net Position	14
	Exhibit 4	Statement of Revenues, Expenditures, and Changes in Fund Balances – Governmental Funds	15
	Exhibit 4.1	Reconciliation of the Statement of Revenues, Expenditures, and Changes in Fund Balances of	
		Governmental Funds to the Statement of Activities	17
	Exhibit 5	Statement of Revenues, Expenditures, and Changes in Fund Balance – Budget and Actual –	
		General Fund	18
	Exhibit 6	Statement of Net Position – Proprietary Fund – Internal Service Fund	19
	Exhibit 7	Statement of Revenues, Expenses, and Changes in Net Position – Proprietary Fund –	40
	Entitle 0	Internal Service Fund	19
	Exhibit 8	Statement of Cash Flows – Proprietary Fund – Internal Service Fund	20
	Exhibit 9	Statement of Fiduciary Net Position – Fiduciary Funds	21
	Exhibit 10	Statement of Changes in Fiduciary Net Position – Fiduciary Funds	22
	Notes to the I	Financial Statements	23
	Required Suppler	mentary Information	55
	Local Governi	mental Employees' Retirement System – Schedule of Proportionate Share of the	
	Net Pensio	n Liability (Asset)	56
	Local Governi	mental Employees' Retirement System – Schedule of Employer Contributions	56
	Law Enforcen	nent Officers' Special Separation Allowance - Schedule of Changes in Total Pension Liability (Asset)	57
	Law Enforcen	nent Officers' Special Separation Allowance - Schedule of Total Pension Liability (Asset) as a	
	Percentage	of Covered Payroll	57
	Law Enforcen	nent Officers' Special Separation Allowance – Notes to the Required Schedules	57
	Register of De	eeds' Supplemental Pension Fund – Schedule of Proportionate Share of the Net Pension Liability (Asset)	58
	Register of De	eeds' Supplemental Pension Fund – Schedule of Employer Contributions	58
	Healthcare Pl	an – Schedule of Changes in Net OPEB Liability and Related Ratios	59
	Healthcare Pl	an – Schedule of Employer Contributions	60
	Healthcare Pl	an – Notes to the Required Schedules	60
	Healthcare Pl	an – Schedule of Investment Returns	60

	parison Schedules – Major Governmental Funds:	61
Schedule of Rev	renues, Expenditures, and Changes in Fund Balance – Budget and Actual	
A-1	General Fund	62
Schedule of Rev	renues, Expenditures, and Changes in Fund Balance – Budget and Actual – From Inception:	
A-2	County Facilities Capital Projects Fund	65
A-2.1	2011 Library Bond Capital Project Ordinance	68
A-2.2	2016 Kaleideum Museum Capital Project Ordinance	69
A-2.3	2016 2/3rds Bonds Capital Project Ordinance	70
A-2.4	2016 Parks and Recreation Facilities Capital Project Ordinance	71
A-2.5	2017 Court Facilities Capital Project Ordinance	71
A-2.6	2017 Tanglewood Business Park Capital Project Ordinance	72
A-2.7	2018 2/3rds Bonds Capital Project Ordinance	72
A-2.8	2018 Smith Reynolds Airport Capital Project Ordinance	73
A-2.9	2018 Pay-Go Capital Project Ordinance	74
A-2.10	2018 First and Chestnut Parking Capital Project Ordinance	75
A-2.11	2019 Pay-Go Capital Project Ordinance	76
A-2.12	2020 Mobile Equipment Replacement Capital Project Ordinance	77
A-2.13	2020 2/3rds Bonds Capital Project Ordinance	78
A-2.14	2020 Radio System Upgrade Capital Project Ordinance	78
A-2.15	2020 Pay-Go Capital Project Ordinance	79
A-2.16	2021 Pay-Go Capital Project Ordinance	80
A-2.17	2022 Belews Lake Park Capital Project Ordinance	81
A-3	Education Facilities Capital Projects Fund	82
A-3.1	2016 Winston-Salem/Forsyth County Schools Capital Maintenance Capital Project Ordinance	83
A-3.2	2016 Schools Facilities Capital Project Ordinance	83
A-3.3	2016 Forsyth Technical Community College Facilities Capital Project Ordinance	84
A-3.4	2018 Winston-Salem/Forsyth County Schools Capital Maintenance Capital Project Ordinance	84
A-3.5	2018 Forsyth Technical Community College Capital Maintenance Capital Project Ordinance	85
A-3.6	2020 Winston-Salem/Forsyth County Schools Capital Maintenance Capital Project Ordinance	85
A-3.7	2020 Forsyth Technical Community College Capital Maintenance Capital Project Ordinance	86
A-4	Capital Reserve Fund	87
A-5	Debt Service Fund	88
A-6	Pandemic Response Fund	89
Combining and	Individual Fund Financial Statements and Schedules - Nonmajor Governmental Funds:	90
B-1	Combining Balance Sheet	91
B-2	Combining Statement of Revenues, Expenditures, and Changes in Fund Balances	92
	pecial Revenue Funds:	32
C-1	Combining Balance Sheet	93
C-1 C-2		93 94
	Combining Statement of Revenues, Expenditures, and Changes in Fund Balances	34
C-3	f Revenues, Expenditures, and Changes in Fund Balance – Budget and Actual:	95
C-3 C-4	Fire Tax Districts Fund Law Enforcement Equitable Distribution Fund	95 97
C-4 C-5	·	97
C-5 C-6	Emergency Telephone System Fund Moser Bequest for Care of Elderly Fund	98
		30
	f Revenues, Expenditures, and Changes in Fund Balance – Budget and Actual – From Inception:	
C-7	State Public School Building Capital Fund	98
C-8	Community Development Projects Fund	99
C-8.1	2017 Housing Grant Project Ordinance	100
C-8.2	2018 Housing Grant Project Ordinance	101
C-8.3	2019 Housing Grant Project Ordinance	102
C-8.4	2020 Housing Grant Project Ordinance	103
C-8.5	2021 Housing Grant Project Ordinance	104
C-8.6	2022 Housing Grant Project Ordinance	105

	Justice Assistance Fund	106
	2017 Justice Assistance Grant Project Ordinance	107
	2 Justice Assistance Coronavirus Emergency Supplemental Grant Project Ordinance	108
	3 2021 Justice Assistance Grant Project Ordinance	109
	Opioid Settlement Fund	110
Fidu	Funds: Custodial Funds	111
	Combining Statement of Fiduciary Net Position	112
	Combining Statement of Changes in Fiduciary Net Position	112
Oth	nedules:	113
	Schedule of Ad Valorem Taxes Receivable - General Fund	114
	Analysis of Current Tax Levy - Countywide Levy	115
	Ten Largest Taxpayers	116
III. Statistica	tion:	117
Sched	Net Position by Component - Last Ten Fiscal Years	118
Sched	Changes in Net Position - Last Ten Fiscal Years	119
Sched	Fund Balances of Governmental Funds - Last Ten Fiscal Years	121
Sched	Changes in Fund Balances of Governmental Funds - Last Ten Fiscal Years	122
Sched	Assessed Value and Actual Value of Taxable Property - Last Ten Fiscal Years	124
Sched	Direct and Overlapping Property Tax Rates - Last Ten Fiscal Years	125
Sched	Principal Property Tax Payers – Current Year and Ten Years Ago	127
Sched	Property Tax Levies and Collections – Last Ten Fiscal Years	128
Sched	Ratios of Outstanding Debt by Type - Last Ten Fiscal Years	129
Sched	Direct and Overlapping Governmental Activities Debt	130
Sched	L Legal Debt Margin Information - Last Ten Fiscal Years	131
Sched	Demographic and Economic Statistics - Last Ten Calendar Years	132
Sched	Principal Employers – Current Year and Ten Years Ago	133
Sched	Full-Time-Equivalent County Government Employees by Function - Last Ten Fiscal Years	134
Sched	Operating Indicators by Function – Last Ten Fiscal Years	135
Sched	Capital Asset Statistics by Function – Last Ten Fiscal Years	137
IV. Compliar	ection:	
Repor	ndependent Auditor on Internal Control over Financial Reporting and on Compliance and	
	r Matters Based on an Audit of Financial Statements Performed in Accordance with	
	rnment Auditing Standards	139
	dependent Auditor on Compliance for Each Major Federal Program and on Internal Control Over	
	pliance in accordance with OMB Uniform Guidance and the State Single Audit Implementation Act	141
	ndependent Auditor on Compliance for Each Major State Program and on Internal Control Over	
	pliance in accordance with OMB Uniform Guidance and the State Single Audit Implementation Act	144
	Expenditures of Federal and State Awards	147
	hedule of Expenditures of Federal and State Awards	152
	Findings and Questioned Costs	153
Sched	Corrective Action Plan	159



Terri L. Goodman, CPA
CHIEF FINANCIAL OFFICER

Michael J. Phelps, CPA
DEPUTY CHIEF FINANCIAL OFFICER



Lee H. Plunkett ASSISTANT CHIEF FINANCIAL OFFICER

Teresa G. Everhart, CISR RISK MANAGER

FINANCE DEPARTMENT

January 30, 2023

Honorable Members of the Forsyth County Board of Commissioners and Citizens of Forsyth County, North Carolina:

State law requires that all local governments publish at the close of each fiscal year a complete set of financial statements presented in conformity with generally accepted accounting principles (GAAP) and audited in accordance with generally accepted auditing standards by a firm of licensed certified public accountants. Pursuant to that requirement, we hereby issue the annual comprehensive financial report of Forsyth County for the fiscal year ended June 30, 2022.

This report consists of management's representations concerning the finances of Forsyth County. Consequently, management assumes full responsibility for the completeness and reliability of all of the information presented in this report. To provide a reasonable basis for making these representations, management of Forsyth County has established a comprehensive internal control framework that is designed both to protect the government's assets from loss, theft, or misuse and to compile sufficient reliable information for the preparation of Forsyth County's financial statements in conformity with GAAP. Because the cost of internal controls should not outweigh their benefits, Forsyth County's comprehensive framework of internal controls has been designed to provide reasonable rather than absolute assurance that the financial statements will be free from material misstatement. As management, we assert that, to the best of our knowledge and belief, this financial report is complete and reliable in all material respects.

Forsyth County's financial statements have been audited by Cherry Bekaert LLP, a firm of licensed certified public accountants. The goal of the independent audit was to provide reasonable assurance that the financial statements of Forsyth County for the fiscal year ended June 30, 2022, are free of material misstatement. The independent audit involved examining, on a test basis, evidence supporting the amounts and disclosures in the financial statements; assessing the accounting principles used and significant estimates made by management; and evaluating the overall financial presentation. The independent auditor concluded, based upon the audit, that there was a reasonable basis for rendering an unmodified opinion that Forsyth County's financial statements for the fiscal year ended June 30, 2022, are fairly presented in conformity with GAAP. The report of the independent auditor is presented as the first component of the financial section of this report.

The independent audit of the financial statements of Forsyth County was part of a broader, federally mandated "Single Audit" designed to meet the special needs of federal grantor agencies. The standards governing Single Audit engagements require the independent auditor to report not only on the fair presentation of the financial statements, but also on the audited government's internal

controls and compliance with legal requirements, with special emphasis on internal controls and legal requirements involving the administration of federal awards.

GAAP require that management provide a narrative introduction, overview, and analysis to accompany the basic financial statements in the form of Management's Discussion and Analysis (MD&A.) This letter of transmittal is designed to complement MD&A and should be read in conjunction with it. Forsyth County's MD&A can be found immediately following the report of independent auditor.

Profile of the Government

Forsyth County is located in the northwestern piedmont section of the state and includes the City of Winston-Salem, which is the County seat and fifth most populous city in the state. The County was created by Act of the North Carolina General Assembly in 1849. The County operates under a commission-manager form of government with seven publicly elected commissioners comprising the governing body. The County is divided into two districts for election purposes, and commissioners are elected on a staggered basis for terms of four years: two from one district, four from the second district, and one at-large. The Board of Commissioners meets twice a month to adopt local regulations and ordinances, establish policies, make appointments, and set the level of services to be provided to County residents. Forsyth County is empowered by state statute to levy a property tax on both real and personal properties located within its boundaries. The Board of Commissioners annually adopts a balanced budget and establishes a tax rate for the support of County programs. The County's annual budget allocates its resources for the health, education, welfare, and protection of its citizens. The County Manager is appointed by and serves at the pleasure of the Board of Commissioners. The manager, administrative staff, and all departments of County government must administer the County programs in accordance with the policies and annual budget ordinance adopted by the Board of Commissioners.

The mission of Forsyth County government is to help create a community, which is safe and healthy, convenient and pleasant to live in, with educational and economic opportunities for everyone. We cooperate with many other public agencies and community organizations in this mission. We provide certain services and functions, which are responsibilities of all county governments, and other services, which the Board of Commissioners has determined to be necessary and appropriate. We are committed to providing quality services, efficiently and effectively, with courteous attention to the opinions and needs of individual citizens. To fulfill its mission, Forsyth County provides a broad range of services that include public safety, environmental protection, health and social services, cultural and recreational programs, community and economic development, and education. This report encompasses the County's activities in maintaining these services and includes its financial support to certain separate agencies, boards, and commissions to assist their efforts in serving citizens. Among these are the Winston-Salem/Forsyth County Schools and Forsyth Technical Community College.

The financial reporting entity includes all funds of the primary government, Forsyth County, as well as its component unit. Component units are legally separate entities for which the primary government is financially accountable. The Forsyth County Industrial Facilities and Pollution Control Financing Authority is a component unit of Forsyth County; however, this authority has no financial transactions or account balances and, therefore, is not reported in the financial statements.

The annual budget serves as the foundation for Forsyth County's financial planning and control. Each year all County departments are required to submit requests for appropriations to the County Manager, who then compiles a proposed budget and presents it to the Board of Commissioners for review. The Board is required to hold public hearings on the proposed budget and to adopt a final budget by July 1 of the fiscal year, or the Board must adopt an interim budget that covers that time until the annual ordinance can be adopted. The annual ordinance includes appropriations for the

General Fund, the Capital Reserve Fund, the Debt Service Fund, and four annually budgeted special revenue funds. Note 1c provides additional information on budgetary data. Budget-to-actual comparisons are provided in this report for each individual governmental fund for which an appropriated annual budget has been adopted. For the General Fund, this comparison is presented on page 18 as part of the basic financial statements for the governmental funds and, in greater detail, on pages 62 - 64 in the subsection for major fund budgetary comparison schedules. For annually budgeted special revenue funds, this comparison is presented in the nonmajor governmental fund subsection of this report, which starts on page 90. Also included in the governmental fund subsection are project-length budget-to-actual comparisons for each nonmajor governmental fund for which a project-length budget has been adopted (i.e., grant project special revenue funds and capital project funds).

Attesting to the sound financial management of the Board of Commissioners, the County remains one of only a handful of AAA-rated counties nationwide, as ranked by Standard & Poor's, Fitch Ratings, and Moody's Investor Services.

Factors Affecting Financial Condition

The information presented in the financial statements is perhaps best understood when it is considered from the broader perspective of the specific environment within which Forsyth County operates.

Local economy. Located midway between Washington, D.C. and Atlanta, Georgia, Forsyth County is in the heart of the state's Piedmont Triad region, a 12-county area with more than 1.7 million people. Three cities comprise the Triad: Winston-Salem, Greensboro and High Point. Each city has its own character, its own heritage, and its own industrial base. Yet the area's commercial and cultural growth transcends geographic boundaries with the strengths of each city combining to form a vibrant economic hub.

Forsyth County, with an estimated population of 385,489 and a workforce of more than 185,000, plays a vital role in the Triad's economy. With a strong and well diversified core of manufacturing companies, health care, biotechnology, financial services, and tourism sectors, the County serves as the major employment center for the counties which comprise northwest North Carolina and portions of southwest Virginia. The County's average unemployment rate for the year ended June 30, 2022 is 4.0 percent, which is lower than the national rate of 4.2 percent and higher than the state rate pf 3.9 percent.

Economic resilience and employment stability have formed the foundation for strong local consumer and commercial markets. The most recent per capita personal income levels from 2019 remain consistently higher than state figures. The County's per capita income is \$51,323, the thirteenth highest among counties in the state, and higher than the State's \$50,305. Capital investment, as measured by the value of new residential and commercial building permits issued during the year, totaled \$917.7 million during the year ended June 30, 2022, an increase of 19.4 percent over the prior year.

Long-term financial planning. The Forsyth County Major Capital Improvements Program ("CIP") is the result of an ongoing process by County officials to assess the need for major capital expenditures, the feasibility of funding these projects, and to establish an orderly plan for implementing these projects. The CIP is reviewed by the Commissioners periodically, usually twice a year, once at the annual Commissioners' Planning Workshop, and then again during their annual budget deliberations.

As of June 30, 2022, the County's CIP through the year 2028 consists of \$131.3 million for proposed projects that are yet to be funded. General obligation bonds will be incurred for public schools (\$99.9 million), community college projects (\$19.4 million), park system development and maintenance

(\$6.0 million), and County general capital maintenance (\$6.0 million). A bond referendum, approved in November 2016, provides \$86.9 million of schools, community college and park system development and maintenance funds with the balance, \$44.4 million, coming from non-voter approved two-thirds bonds.

Financial Policies. These financial policies are the basis for our budgeting decisions:

Tax Rate - The Board of Commissioners strives to limit the growth of the annual operating budget to an amount which can be accommodated by growth in the tax base as well as other local, state and federal revenues, without a tax rate increase, whenever possible. The fiscal year 2022 tax rate of \$.6778 is \$.0657 lower than the prior year rate.

Education Debt Leveling Plan ("EDLP") – In order to level the effects of issuing \$250 million schools and \$25 million community college bonds authorized in the November 2006 referendum, the County has dedicated proceeds from the state education lottery and from a 3-cent property tax increase first levied in fiscal year 2008 to debt service on these bonds. Similarly, the fiscal year 2010 budget included an additional 1.1-cent tax increase over the revenue-neutral rate to fund the \$62 million educational facilities bond authorization approved in the November 2008 referendum. These EDLP tax rates were adjusted to \$.033 and \$.0121 for the 2006 and 2008 EDLP reserves, respectively, following the fiscal year 2014 revaluation. No additional tax increases are anticipated to pay this debt service. Each year lottery funds will be applied first, and the balance of applicable debt service will be paid from fund balance designated from the 3.3-cent and 1.21-cent levies plus any interest on that designated fund balance. The EDLP currently has a balance of \$11.6 million.

Library Debt Leveling Plan ("LDLP") – In order to level the effects of issuing \$40 million library bonds authorized in the November 2010 referendum, the County has dedicated proceeds from a \$.0057 property tax increase first levied in fiscal year 2016 to debt service on these bonds. No additional tax increases are anticipated to pay this debt service. Each year applicable debt service will be paid from fund balance designated from the \$.0057 levy plus any interest on that designated fund balance. The LDLP currently has a balance of \$1.8 million.

Public Improvement Debt Leveling Plan ("PIDLP") – In order to level the effects of issuing \$163.6 million schools, \$30.4 million community college, and \$7.0 million parks bonds authorized in the November 2016 referendum, the County has dedicated proceeds from annual operating contributions and from a 2.9-cent property tax increase first levied in fiscal year 2018 to debt service on these bonds. No additional tax increases are anticipated to pay this debt service. Each year applicable debt service will be paid from fund balance designated from the 2.9-cent levy plus any interest on that designated fund balance. The PIDLP currently has a balance of \$11.0 million.

Courthouse Debt Leveling Plan ("CHDLP") – In order to level the effects of debt issued for the construction of a new courthouse facility, the County has dedicated proceeds from a \$.02 property tax rate increase first levied in fiscal year 2020 to debt service incurred for this project. No additional tax increases are anticipated to pay this debt service. Each year applicable debt service will be paid from fund balance designated from the 2.0-cent levy plus any interest on that designated fund balance. The CHDLP currently has a balance of \$13.2 million.

Debt Policy - Forsyth County recognizes that a formally adopted debt policy is fundamental to sound financial management. The fiscal year 2022 budget was adopted under the policy goal that the total annual debt service for long-term obligations would not exceed 18% of the appropriations in the annually adopted budget as shown in the Budget Ordinance. The policy of keeping debt service at less than a specified percent of the budget can greatly influence the timing and/or amount of funding for a project, as well as the method of funding.

Fund Balance Policy – Available fund balance in the General Fund should be at least 14% of the subsequent year's budget. The County exceeded this policy target ending the 2022 fiscal year with an available fund balance, net of committed fund balance, of 20.8% of its 2023 budget. \$13.9 million of available fund balance was appropriated to balance the fiscal 2023 budget leaving 18.2% available fund balance of which 14% was set aside in accordance with the County's fund balance policy. The remaining 4.2%, or \$22.2 million, was assigned for fiscal 2023 economic development and management special projects. One of the County's goals for future budgets is to reduce the amount of appropriated fund balance needed to balance the budget.

Major Initiatives. While fiscal stress remains for businesses, citizens and local governments due to the ongoing pandemic, the two major revenue sources for the County (property and sales tax) remain strong. This relative strength plus another influx of federal American Rescue Plan Act funding resulted in another strong balance sheet. Additionally, continued efforts at reorganization, reengineering of work processes, efficiency improvements and other efforts to control costs have provided some easing of budgetary pressures. The County expects to have a strong focus on these types of efforts as it seeks to find and implement innovative strategies and systems throughout the organization.

Forsyth County is continuing its transition from a manufacturing base to a more balanced economy with growth in medical, medical research and services sectors. The County expects growth to continue with the transition.

The focus of the fiscal year 2023 budget is on maintaining the policies which form the financial foundation of the County; the 18% debt ceiling, the 14% fund balance target, the school, library and public improvement debt leveling plans, and the use of a multi-year approach to mitigate effects of revaluations. Also, capital maintenance plans for the County, schools and community college which utilize two-thirds bonds for funding every other year provide resources to keep facilities safe, sound and usable and allow for maintenance planning over the life of facilities.

The County provides all of its statutory services and a variety of services which, though not required, have strong public support. The County does not expect to undertake any major new programs, projects or expansion of services without substantial public support for both the services and the tax rate increase, if necessary, to support them.

Awards and Acknowledgements

Awards. The Government Finance Officers Association of the United States and Canada (GFOA) awarded a Certificate of Achievement for Excellence in Financial Reporting to Forsyth County for its comprehensive annual financial report for the fiscal year ended June 30, 2021. This was the 38th consecutive year that the County has achieved this prestigious award. In order to be awarded a Certificate of Achievement, the County must publish an easily readable and efficiently organized comprehensive annual financial report. This report must satisfy both generally accepted accounting principles and applicable legal requirements.

A Certificate of Achievement is valid for a period of one year only. We believe that our current comprehensive annual financial report continues to meet the Certificate of Achievement Program's requirements, and we are submitting it to the GFOA to determine its eligibility for another certificate.

GFOA also presented the County with a Distinguished Budget Presentation Award for the County's fiscal year 2022 annual budget. To receive this award, a governmental unit must publish a budget document that meets program criteria. This award is valid for one year only. We believe the fiscal year 2023 budget continues to conform to program requirements, and we are submitting it to GFOA to determine eligibility for another award.

Acknowledgements. The preparation of the annual financial report was made possible by the dedicated service of the entire staff of the Finance Department. The year-end closing of the accounting system, report preparation and overall coordination was effectively managed by Terri L. Goodman, Chief Financial Officer. Also providing substantial support in report preparation and related accounting activities were: Michael J. Phelps, Deputy Chief Financial Officer; Lee H. Plunkett, Assistant Chief Financial Officer; and, Matthew Day, Fiscal Analyst.

In closing, without the continued leadership and support of the Board of County Commissioners, preparation of this report would not have been possible.

Sincerely,

J. Budley Watts, Jr.
County Manager

*Tevri L. Goodman*Chief Financial Officer

Forsyth County Board of Commissioners

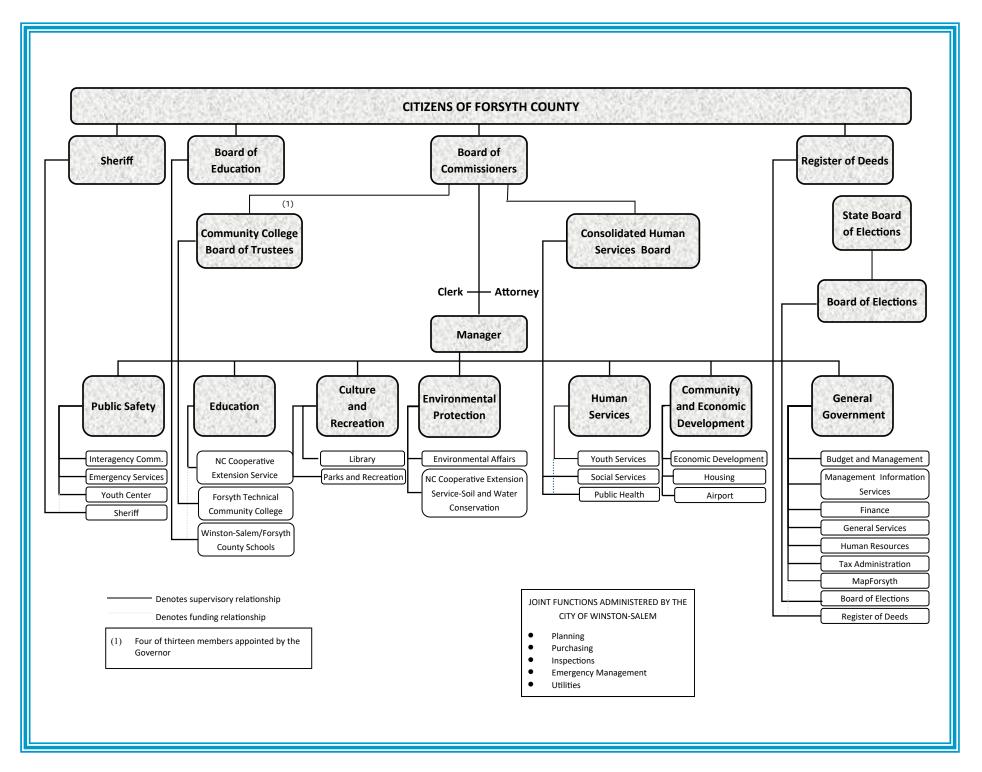


Seated (left to right): Vice-Chairman Don Martin, Gloria D. Whisenhunt and Chairman David R. Plyler Standing (left to right): Ted Kaplan, Fleming El-Amin, Tonya D. McDaniel and Richard V. Linville

County Manager



J. Dudley Watts, Jr. County Manager





Government Finance Officers Association

Certificate of Achievement for Excellence in Financial Reporting

Presented to


County of Forsyth North Carolina

For its Annual Comprehensive Financial Report For the Fiscal Year Ended

June 30, 2021

Christopher P. Morrill

Executive Director/CEO





Report of Independent Auditor

To the Honorable Members of the Board of County Commissioners Forsyth County, North Carolina

Report on the Audit of the Financial Statements

Opinions

We have audited the accompanying financial statements of the governmental activities, each major fund, and the aggregate remaining fund information of Forsyth County, North Carolina (the "County") as of and for the year ended June 30, 2022, and the related notes to the financial statements, which collectively comprise the County's basic financial statements as listed in the table of contents.

In our opinion, the financial statements referred to above present fairly, in all material respects, the respective financial position of the governmental activities, each major fund, and the aggregate remaining fund information of the County as of June 30, 2022, and the respective changes in financial position and, where applicable, cash flows thereof, and the budgetary comparison for the general fund for the year then ended in accordance with accounting principles generally accepted in the United States of America.

Basis for Opinions

We conducted our audit in accordance with auditing standards generally accepted in the United States of America and the standards applicable to financial audits contained in Government Auditing Standards, issued by the Comptroller General of the United States. Our responsibilities under those standards are further described in the Auditor's Responsibilities for the Audit of the Financial Statements section of our report. We are required to be independent of the County, and to meet our other ethical responsibilities, in accordance with the relevant ethical requirements relating to our audit. We believe that the audit evidence we have obtained is sufficient and appropriate to provide a basis for our audit opinions.

Emphasis of Matter

As discussed in Note 5g to the financial statements, the County restated the beginning net position and fund balance due to a correction of an error. Our opinions are not modified with respect to this matter.

Responsibilities of Management for the Financial Statements

Management is responsible for the preparation and fair presentation of the financial statements in accordance with accounting principles generally accepted in the United States of America, and for the design, implementation, and maintenance of internal control relevant to the preparation and fair presentation of financial statements that are free from material misstatement, whether due to fraud or error.

In preparing the financial statements, management is required to evaluate whether there are conditions or events, considered in the aggregate, that raise substantial doubt about the County's ability to continue as a going concern for twelve months beyond the financial statement date, including any currently known information that may raise substantial doubt shortly thereafter.

Auditor's Responsibilities for the Audit of the Financial Statements

Our objectives are to obtain reasonable assurance about whether the financial statements as a whole are free from material misstatement, whether due to fraud or error, and to issue an auditor's report that includes our opinions. Reasonable assurance is a high level of assurance, but is not absolute assurance, and therefore, is not a guarantee that an audit conducted in accordance with generally accepted auditing standards and Government Auditing Standards will always detect a material misstatement when it exists. The risk of not detecting a material misstatement resulting from fraud is higher than for one resulting from error, as fraud may involve collusion, forgery, intentional omissions, misrepresentations, or the override of internal control. Misstatements are considered material if there is a substantial likelihood that, individually or in the aggregate, they would influence the judgment made by a reasonable user based on the financial statements.

i

cbh.com

In performing an audit in accordance with generally accepted auditing standards and Government Auditing Standards, we:

- Exercise professional judgment and maintain professional skepticism throughout the audit.
- Identify and assess the risks of material misstatement of the financial statements, whether due to fraud or error, and design and perform audit procedures responsive to those risks. Such procedures include examining, on a test basis, evidence regarding the amounts and disclosures in the financial statements.
- Obtain an understanding of internal control relevant to the audit in order to design audit procedures that are appropriate in the circumstances, but not for the purpose of expressing an opinion on the effectiveness of the County's internal control. Accordingly, no such opinion is expressed.
- Evaluate the appropriateness of accounting policies used and the reasonableness of significant accounting estimates made by management, as well as evaluate the overall presentation of the financial statements.
- Conclude whether, in our judgment, there are conditions or events, considered in the aggregate, that
 raise substantial doubt about the County's ability to continue as a going concern for a reasonable period
 of time.

We are required to communicate with those charged with governance regarding, among other matters, the planned scope and timing of the audit, significant audit findings, and certain internal control related matters that we identified during the audit.

Required Supplementary Information

Accounting principles generally accepted in the United States of America require that the Management's Discussion and Analysis (MD&A) and the required supplementary information, as listed in the table of contents, be presented to supplement the basic financial statements. Such information is the responsibility of management and, although not a part of the basic financial statements, is required by the Governmental Accounting Standards Board, who considers it to be an essential part of financial reporting for placing the basic financial statements in an appropriate operational, economic, or historical context. We have applied certain limited procedures to the required supplementary information in accordance with auditing standards generally accepted in the United States of America, which consisted of inquiries of management about the methods of preparing the information and comparing the information for consistency with management's responses to our inquiries, the basic financial statements, and other knowledge we obtained during our audit of the basic financial statements. We do not express an opinion or provide any assurance on the information because the limited procedures do not provide us with sufficient evidence to express an opinion or provide any assurance.

Supplementary Information

Our audit was conducted for the purpose of forming opinions on the financial statements that collectively comprise the County's basic financial statements. The accompanying budgetary comparison schedules - major government funds, schedule of revenues, expenditures, and changes in fund balance - budget and actual - from inception and the combining and individual fund financial statements, schedules - nonmajor governmental funds, as listed in the table of contents, and schedule of expenditures of federal and State awards as required by Title 2 U.S. Code of Federal Regulations (CFR) Part 200, Uniform Administrative Requirements, Cost Principles, and Audit Requirements for Federal Awards, and State Single Audit Implementation Act, are presented for purposes of additional analysis and are not a required part of the basic financial statements. Such information is the responsibility of management and was derived from and relates directly to the underlying accounting and other records used to prepare the basic financial statements. The information has been subjected to the auditing procedures applied in the audit of the basic financial statements and certain additional procedures, including comparing and reconciling such information directly to the underlying accounting and other records used to prepare the basic financial statements or to the basic financial statements themselves, and other additional procedures in accordance with auditing standards generally accepted in the United States of America. In our opinion, the budgetary comparison schedules - major government funds, schedule of revenues, expenditures and changes in fund balance - budget and actual - from inception and the combining and individual fund financial statements, schedules - nonmajor governmental funds, as listed in the table of contents, and schedule of expenditures of federal and State awards are fairly stated, in all material respects, in relation to the basic financial statements as a whole.

Other Information

Management is responsible for the other information included in the annual report. The other information comprises the introductory and statistical sections but does not include the basic financial statements and our auditor's report thereon. Our opinions on the basic financial statements do not cover the other information, and we do not express an opinion or any form of assurance thereon.

In connection with our audit of the basic financial statements, our responsibility is to read the other information and consider whether a material inconsistency exists between the other information and the basic financial statements, or the other information otherwise appears to be materially misstated. If, based on the work performed, we conclude that an uncorrected material misstatement of the other information exists, we are required to describe it in our report.


Other Reporting Required by Government Auditing Standards

In accordance with *Government Auditing Standards*, we have also issued our report dated January 30, 2023, on our consideration of the County's internal control over financial reporting and on our tests of its compliance with certain provisions of laws, regulations, contracts, and grant agreements and other matters. The purpose of that report is solely to describe the scope of our testing of internal control over financial reporting and compliance and the results of that testing, and not to provide an opinion on the effectiveness of the County's internal control over financial reporting or on compliance. That report is an integral part of an audit performed in accordance with *Government Auditing Standards* in considering the County's internal control over financial reporting and compliance.

Charlotte, North Carolina

Cherry Bekaert LLP

January 30, 2023, except for the schedule of expenditures of federal and state awards, as to which the date is March 28, 2023.



MANAGEMENT'S DISCUSSION AND ANALYSIS

As management of Forsyth County, we offer readers of the County's financial statements this narrative overview and analysis of the financial activities of the County for the fiscal year ended June 30, 2022. This narrative complements the data presented in the basic financial statements and we encourage readers to read the information presented here in conjunction with the transmittal letter at the front of this report and the County's financial statements, which follow this narrative.

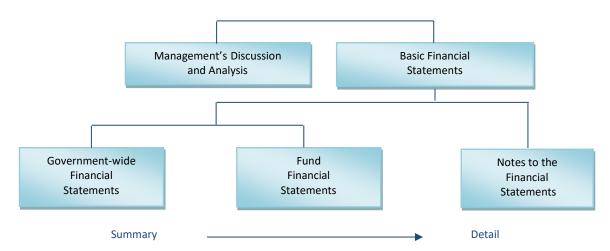
FINANCIAL HIGHLIGHTS

- The assets and deferred outflows of resources of Forsyth County were lower than its liabilities and deferred inflows of resources at the close of the fiscal year by \$33.9 million (net deficit). The deficit in total net position reflects the County's issuance of debt as provided by State law for public school and community college facilities. The assets acquired with such debt are not owned by the County, and therefore, are not included in the County's Statement of Net Position. Had this school and community college related debt (net of unspent proceeds) not been reported as a reduction of net position, total net position would be \$359.0 million.
- The County's total net position increased by \$62.9 million from net position of the prior period despite the payment of \$44.6 million for public school and community college facilities that are not reported as assets of the County.
- Forsyth County maintained its Aaa bond rating from Moody's Investors Service and AAA rating from Fitch Ratings and Standard & Poor's Corporation for the 27th consecutive year.
- As of the close of the current fiscal year, Forsyth County's governmental funds reported combined ending fund balances of \$484.4 million, a decrease of \$65.0 million in comparison with the prior year. This decrease is largely attributed to schools and community college capital project expenditures.
- The balance in the Education Debt Leveling Plans decreased by a net \$1.8 million for the year bringing the total available to pay for future education-related debt service to \$11.6 million. The balance in the Library Debt Leveling Plan increased by a net \$290,000 for the year bringing the total available to pay for future library-related debt service to \$1.8 million. The balance in the Public Improvement Debt Leveling Plan increased by a net \$1.3 million for the year bringing the total available to pay for future public improvement-related debt service to \$11.0 million. The balance in the Courthouse Debt Leveling Plan decreased by a net \$1.5 million for the year bringing the total available to pay for future courthouse-related debt service to \$13.2 million.
- At the end of the current fiscal year, unassigned fund balance for the General Fund was \$74.6 million or 18.8% of total general fund expenditures for the fiscal year.

OVERVIEW OF THE FINANCIAL STATEMENTS

This discussion and analysis are intended to serve as an introduction to Forsyth County's basic financial statements. The County's basic financial statements have three components: 1) government-wide financial statements, 2) fund financial statements, and 3) notes to the financial statements (see *Figure 1*). The basic financial statements present two different views of the County through the use of government-wide statements and fund financial statements. In addition to the basic financial statements, this report contains supplementary information that will enhance the reader's understanding of the financial condition of Forsyth County.

Required Components of Annual Financial Report



BASIC FINANCIAL STATEMENTS

Government-wide Financial Statements

The government-wide financial statements are designed to provide the reader with a broad overview of the County's finances, in a manner similar to a financial statement of a private-sector business. The government-wide statements provide short and long-term information about the County's financial status as a whole.

The **statement of net position** presents information on all of Forsyth County's assets and deferred outflows of resources and liabilities and deferred inflows of resources, with the difference reported as *net position*. Over time, increases or decreases in net position may serve as a useful way to gauge the County's financial condition.

The **statement of activities** presents information showing how the government's net position changed during the most recent fiscal year. All changes in net position are reported as soon as the underlying event giving rise to the change occurs, regardless of the timing of related cash flows. Thus, revenues and expenses are reported in this statement for some items that will result in cash flows in future fiscal periods (e.g., uncollected taxes and earned but unused vacation leave).

Both government-wide statements are intended to distinguish functions that are principally supported by taxes and intergovernmental revenues (*governmental activities*) from other functions that are expected to recover all or a significant portion of their costs through user fees and charges (*business-type activities*). Forsyth County has no business-type activities. Accordingly, the statement of net position and the statement of activities present only governmental activities, which include all of the County's basic services such as public safety, environmental protection, human services, culture and recreation, community and economic development, education, and general government. Property taxes, sales taxes and state and federal grant funds finance most of these activities. Additionally, these statements report only the activities of the primary government, Forsyth County, because the County's component unit, the Forsyth County Industrial Facilities and Pollution Control Financing Authority, has no financial transactions or account balances to report.

The government-wide financial statements are Exhibits 1 and 2 of this report.

Fund Financial Statements

The fund financial statements provide a more detailed look at the County's most significant activities. A fund is a grouping of related accounts that is used to maintain control over resources that have been segregated for specific activities or objectives. Forsyth County, like all other governmental entities in North Carolina, uses fund accounting to ensure and reflect compliance (or non-compliance) with finance-related legal requirements, such as the General Statutes or the County's budget ordinance. All of the funds of Forsyth County can be divided into three categories: governmental funds, proprietary funds, and fiduciary funds.

Governmental Funds – Governmental funds are used to account for those functions reported as governmental activities in the government-wide financial statements. However, unlike the government-wide financial statements, governmental fund financial statements focus on near-term inflows and outflows of spendable resources, as well as on quantifying monies remaining at year-end that will be available for spending in the next year. Governmental funds are reported using an accounting method called *modified accrual accounting*, which provides a current financial resources focus. As a result, the governmental fund financial statements give the reader a detailed short-term view that helps him or her determine if there are more or less financial resources available to finance the County's programs. The relationship between governmental activities (reported in the Statement of Net Position and the Statement of Activities) and governmental funds is described in reconciliations that are part of the fund financial statements.

All of the County's basic services were accounted for in 14 governmental funds for the year ended June 30, 2022. Information is presented separately in the governmental fund balance sheet and in the governmental fund statement of revenues, expenditures, and changes in fund balances for the General Fund, the County Facilities Projects Fund, the Education Facilities Projects Fund, the Capital Reserve Fund, the Debt Service Fund, and the Pandemic Response Fund which are considered to be major funds. Data for the other governmental funds are combined into a single, aggregated presentation. Individual fund data for each of these nonmajor governmental funds are provided in the form of combining statements elsewhere in this report.

Forsyth County adopts an annual budget for its General Fund, as required by the North Carolina General Statutes. The budget is a legally adopted document that incorporates input from the citizens of the County, the management of the County, and the decisions of the Board about which services to provide and how to pay for them. It also authorizes the County to obtain funds from identified sources to finance these current period activities. The budgetary statement provided for the General Fund demonstrates how well the County complied with the budget ordinance and whether or not the County succeeded in providing the services as planned when the budget was adopted. Forsyth County's budget is prepared on the modified accrual basis of accounting. The summary budgetary comparison statement on Exhibit 5 shows four columns: 1) the original budget as adopted by the Board; 2) the final budget as amended by the Board; 3) the actual resources, charges to appropriations, and ending balances in the General Fund; and 4) the difference or variance between the final budget and the actual resources and charges. A more detailed budgetary comparison schedule elsewhere in this report is presented at the legal level of budgetary control.

The basic governmental fund financial statements are Exhibits 3, 4, and 5 of this report.

Proprietary Funds – Forsyth County has one kind of proprietary fund. Internal service funds are an accounting device used to accumulate and allocate costs internally among the functions of the County. The County uses an internal service fund to account for risk retention services for health and dental benefits provided to departments of the County on a cost reimbursement basis. The Employee Health Benefits fund has been included with the governmental activities in the government-wide financial statements, and it is presented in the proprietary fund financial statements, Exhibits 6, 7, and 8 of this report.

Fiduciary Funds – Fiduciary funds are used to account for resources held for the benefit of parties outside the government. Fiduciary funds are not reflected in the government-wide financial statements because the resources of those funds are not available to support Forsyth County's own programs. One trust fund, the other post-employment benefit trust, and two custodial funds comprise the County's fiduciary funds. The basic fiduciary fund financial statements can be found on Exhibits 9 and 10.

Notes to the Financial Statements – The notes provide additional information that is essential to a full understanding of the data provided in the government-wide and fund financial statements. The notes to the financial statements are on pages 23 - 53 of this report.

Other Information – In addition to the basic financial statements and accompanying notes, this report includes certain required supplementary information concerning Forsyth County's progress in funding its obligation to provide pension benefits and other postemployment benefits ("OPEB") to certain employees. Required supplementary information can be found on pages 55 - 60 of this report.

Budgetary comparison schedules for major funds are presented following the required supplementary information on pensions and OPEB. The combining statements referred to earlier in connection with nonmajor governmental funds and individual fund statements and schedules can be found on pages 91 - 110 of this report.

GOVERNMENT-WIDE FINANCIAL ANALYSIS

As noted earlier, net position may serve over time as one useful indicator of a government's financial condition. The liabilities and deferred inflows of resources of Forsyth County exceed assets and deferred outflows of resources by \$33.9 million as of June 30, 2022. The deficit in total net position is a result of the County issuing debt for the construction, renovation, or acquisition of public school and community college facilities that are not reported as assets of the County. These facilities are necessary to provide for the education of the citizens of the County. North Carolina statutes do not permit public schools and community colleges to issue debt; responsibility for providing these facilities lies with the County. The titles to these assets are held by the Winston-Salem/Forsyth County Board of Education or Forsyth Technical Community College, and the assets are reported on their financial statements, as applicable. The outstanding amount of education-related debt, net of unspent proceeds, is \$393.0 million at year-end and is reported as a reduction of unrestricted net position for governmental activities, resulting in a deficit balance of \$376.2 million for this category of net position. Had the education-related debt not been reported as a reduction of unrestricted net position, the balance of unrestricted net position for governmental activities would be \$16.8 million and total net position would be \$359.0 million, an increase in adjusted total net position of \$52.1 million over the prior year.

The following summarizes Net Position at June 30, 2022 and 2021:

Forsyth County's Net Position							
	Government	al Activities					
	2022	2021-restated					
Current and other assets	\$ 625,288,434	\$ 635,864,239					
Capital assets, non-current lease receivable	312,645,406	248,683,695					
Total assets	937,933,840	884,547,934					
Deferred outflows of resources	48,357,243	44,516,754					
Long-term liabilities outstanding	762,970,123	915,172,371					
Other liabilities	191,767,480	70,244,665					
Total liabilities	954,737,603	985,417,036					
Deferred inflows of resources	65,472,774	40,429,531					
Net position:							
Net investment in capital assets	194,391,826	151,261,560					
Restricted	147,893,636	142,478,585					
Unrestricted deficit	(376,204,756)	(390,522,024)					
Total net position	\$ (33,919,294)	\$ (96,781,879)					

A major portion of net position reflects the County's \$194.4 million investment in capital assets (e.g., land, buildings, machinery, and equipment) less any related debt still outstanding that was issued to acquire those items. Forsyth County uses these capital assets to provide services to citizens; consequently, these assets are not available for future spending. Although Forsyth County's investment in its

capital assets is reported net of the outstanding related debt, the resources needed to repay that debt must be provided by other sources, since the capital assets cannot be used to liquidate these liabilities. An additional \$147.9 million of Forsyth County's net position are subject to external restrictions on how they may be used.

The deficit in unrestricted net position was decreased by \$14.3 million. The change in unrestricted net position resulting from governmental activities is discussed in the following section.

Governmental activities. Since the County has no business-type activities, the total change in net position is a result of governmental activities. The County's net position increased by \$62.9 million for the fiscal year ended June 30, 2022.

The following summarizes the changes in net position for the years ended June 30, 2022 and 2021:

	Government	al Activities
	2022	2021-restated
Revenues:		
Program revenues:		
Charges for services	\$ 42,428,232	\$ 34,685,119
Operating grants and contributions	88,786,082	54,474,736
Capital grants and contributions	7,389,605	489,052
General revenues:		
Property taxes	304,906,716	297,343,536
Other taxes	113,354,983	101,426,330
Grants and contributions not restricted		
to specific programs	7,097,566	6,556,826
Other	5,615,498	769,955
Total revenues	 569,578,682	495,745,554
Expenses:		
General government	44,899,011	44,665,735
Public safety	98,515,795	93,280,119
Environmental protection	3,380,634	3,017,914
Human services	99,330,693	77,789,756
Culture and recreation	18,081,134	17,985,372
Community and economic development	10,587,507	7,907,657
Education	214,269,063	215,467,699
Interest on long-term debt	17,652,260	16,711,312
Total expenses	506,716,097	476,825,564
Increase in net position	62,862,585	18,919,990
Net position, July 1	(96,781,879)	(115,701,869)
Net position, June 30	\$ (33,919,294)	\$ (96,781,879)

As noted above, the balance of assets available to meet the government's ongoing obligations is obscured by debt issued to finance capital assets that are not reported as assets of the County. In spite of the deficit reported in governmental activities, the County's financial position is strong as evidenced by the following:

- Program and general revenues increased \$73.8 million from the prior year.
- Education expenses of \$44.6 million represent debt-funded outlays for which the resulting capital assets are not reported as assets of the County; however, liability for the applicable debt is reported on the County's Statement of Net Position.

FINANCIAL ANALYSIS OF THE COUNTY'S FUNDS

As noted earlier, Forsyth County uses fund accounting to ensure and demonstrate compliance with finance-related legal requirements. For the fiscal year ended June 30, 2022, the County's six major funds were the General Fund, the County Facilities Projects Fund, the Education Facilities Projects Fund, the Capital Reserve Fund, the Debt Service Fund, and the Pandemic Response Fund.

Governmental Funds. The focus of Forsyth County's governmental funds is to provide information on near-term inflows, outflows, and balances of usable resources. Such information is useful in assessing Forsyth County's financing requirements. Specifically, fund balance available for appropriation can be a useful measure of a government's net resources available for spending at the end of the fiscal year.

As of the end of the fiscal year, the County's governmental funds reported combined fund balances of \$484.4 million, a decrease of \$65.0 million from the prior year. This decrease is largely attributed to schools and community college capital project expenditures. Approximately 60.9%, or \$295.0 million of total combined fund balance, is restricted or non-spendable. \$147.6 million of this restricted total is restricted for debt funded capital expenditures. \$79.7 million is committed for future debt service, economic development projects, or capital projects. \$36.1 million is assigned for subsequent fiscal year 2023 expenditures and capital projects. The remainder of the fund balance is unassigned.

General Fund Budgetary Highlights The General Fund is the primary operating fund of the County. During the fiscal year, the County revised the General Fund budget on several occasions. Generally, budget amendments fall into one of three categories: 1) amendments made to adjust the estimates that are used to prepare the original budget ordinance once exact information is available; 2) amendments made to recognize new funding amounts from external sources, such as Federal and State grants; and 3) increases in appropriations that become necessary to maintain services or initiate new programs where timing is critical.

Amendments to the General Fund budget during the year totaled \$87.0 million. Unanticipated state and federal grants totaling \$14.8 million were appropriated for public health and social services. \$37.6 million in transfers from the Capital Reserve Fund were appropriated to debt-leveling plan reserves. Appropriations of \$32.3 million were made from fund balance, including \$9.8 million in Article 46 sales tax earmarked for the Winston-Salem/Forsyth County Schools, \$2.4 million and \$1.1 million for economic development and human services initiatives, respectively, and \$16.1 million to fund a variety of pay-go capital projects.

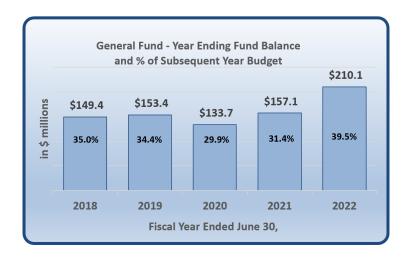
Although \$6.9 million of fund balance was appropriated in the final budget, the net change in fund balance for the year was an increase of \$53.0 million.

General Fund At the end of the current fiscal year, the fund balance in the General Fund was \$210.1 million, an increase of \$53.0 million, with \$162.4 million available for appropriation and \$74.6 million considered unassigned. To meet the cash flow needs of the County and to provide for unforeseen needs or opportunities, the governing body of Forsyth County has determined that the County should maintain a minimum available fund balance (net of committed fund balance) of 14% of its subsequent year's general fund expenditures. The County exceeded this policy target ending the 2022 fiscal year with an available fund balance, net of committed fund balance, of \$110.7

million, 20.8% of its 2023 budget. \$13.9 million of fund balance was appropriated to balance the fiscal 2023 budget leaving 18.2% available fund balance of which 14% was set aside in accordance with the County's fund balance policy.

Key factors that resulted in the \$53.0 million increase in the General Fund fund balance include:

General Fund revenues increased \$30.6
million over the prior year attributed
primarily to a \$10.1 million increase in
sales tax revenue, \$5.9 million increase
in intergovernmental revenue, \$5.0
million increase in charges for services,
and \$6.8 million increase in property



- tax revenue arising from a \$4.7 billion increase in the County's fiscal year 2022 assessed property valuation.
- Continued diligence in the collection of property taxes which resulted in a 99.38% collection percentage allows the County to realize nearly full benefit of its property tax levy.

In accordance with actions taken by the County's governing board and its fund balance policies, the following designations of fund balance have been made:

- \$37.6 million is committed for the payment of future debt service.
- \$2.5 million is committed for the future payment of Law Enforcement Special Separation Allowance benefits.
- \$1.3 million is committed for COVID response.
- \$1.1 million is committed for economic development initiatives.
- \$1.9 million is committed for Article 46 sales tax for the Winston-Salem/Forsyth County Schools.
- \$22.2 million is assigned for management special projects. This amount represents the amount by which available fund balance net of all committed and assigned balances exceeded 14% of the fiscal year 2023 budgeted expenditures.

County Facilities Projects Fund accounts for capital project ordinances adopted for the construction of and renovation to County facilities and the related acquisition of land, furnishings and equipment, funded by proceeds of general obligation bonds, limited obligation bonds, and general County revenues. Project spending during fiscal year 2022 included:

- \$42.8 million for general government projects including \$39.7 million for the County's new 250,000-square-foot, 18-courtroom courthouse facility. The project, estimated to cost \$115.9 million, is expected to be complete in 2024.
- \$9.1 million for culture and recreation projects including \$8.0 million for the new Kaleideum museum. The 73,600-square-foot, 4-story facility, estimated to cost \$32.8 million, is expected to be complete in January 2024.
- \$10.7 million for community and economic development projects including \$1.5 million for the Tanglewood Business Park and \$8.6 million for renovations, new construction, and improvements at the Smith Reynolds Airport. A total of \$94.7 million is expected to be spent at the airport over the next few years.

The fund balance in the County Facilities Projects Fund at June 30, 2022 is \$153.6 million comprised of \$120.8 million in unspent debt proceeds and \$32.7 million provided from internal funding sources.

Education Facilities Projects Fund accounts for the construction of and renovation to school and community college facilities and the related acquisition of land, furnishings and equipment financed by proceeds of general obligation bonds. Project spending during fiscal year 2022 included:

- \$4.4 million for Forsyth Technical Community College projects
- \$40.2 million for Winston-Salem Forsyth County Schools capital projects including
 - \$ 8.2 million for the John F. Kennedy High School renovation;
 - \$7.1 million for new Lewisville Middle School;
 - \$6.9 million for the North Forsyth High School renovation;
 - \$ 3.1 million for various maintenance and repair projects;
 - \$ 2.8 million for the Wiley Middle School addition and gym replacement;
 - \$2.4 million for Brunson Elementary School replacement;
 - \$2.0 million for technology upgrades;
 - \$ 964,000 for safety and camera updates;
 - \$ 828,000 for the Konnoak Elementary School replacement;
 - \$795,000 for Meadowlark Elementary and Middle Schools safety and road improvements; and,
 - \$338,000 for the Philo-Hill Middle School renovation.

The fund balance in the Education Facilities Projects Fund at June 30, 2022 is \$127.8 million comprised of \$122.4 million in unspent debt proceeds and \$5.4 million provided from internal funding sources. The County anticipates issuing the remaining authorized general obligation school bonds in 2023. Expenditure of the remaining proceeds is expected to extend out through 2026.

Capital Reserve Fund The Capital Reserve Fund accounts for reserves accumulated under the County's four debt leveling plans and for future capital projects. During the year, the Capital Reserve Fund received \$75.0 million in transfers from the General Fund. These transfers included \$49.4 million for property tax revenue collected under the debt leveling plans; and, \$25.6 million in funding required to meet all current year non-debt leveling debt service requirements. The Capital Reserve Fund transferred \$76.8 million to the Debt Service Fund to provide funds for the payment of all current year debt service. At June 30, 2022, the fund balance of the Capital Reserve Fund comprised of the following amounts was transferred to the general fund where the reserves will be held for future debt service payments:

- The unspent balance of proceeds from 4.51 cents on the ad valorem tax rate and interest earned thereon totaling \$11.6 million committed for the retirement of education debt authorized in the November 2006 and 2008 referendums. This commitment is a key component of the Education Debt Leveling Plan.
- The unspent balance of proceeds from .57 cents on the ad valorem tax rate and interest earned thereon totaling \$1.8 million committed for the retirement of library debt authorized in the November 2010 referendum. This commitment is a key component of the Library Debt Leveling Plan.
- The unspent balance of proceeds from 2.9 cents on the ad valorem tax rate and annual operating contributions, and interest earned thereon, totaling \$11.0 million. These funds are committed for the retirement of schools, community college, and parks and recreation debt authorized in the November 2016 referendum. This commitment is a key component of the Public Improvement Debt Leveling Plan.
- The unspent balance of proceeds from 2.0 cents on the ad valorem tax rate and interest earned thereon totaled \$13.2 million and has been committed for the retirement of debt issued for the design and construction of a new courthouse facility. This commitment is a key component of the Courthouse Debt Leveling Plan.

Debt Service Fund The Debt Service Fund accounts for the annual payment of debt service and related revenues and expenditures. During the year, the Debt Service Fund received \$76.8 million in transfers from the Capital Reserve Fund, \$3.6 million in transfers of lottery proceeds from the State Public School Building Capital Fund, and \$1.5 million in federal interest payment subsidies to provide funding for the payment of \$81.9 million in current year debt service. The Debt Service Fund had no fund balance at June 30, 2022.

Pandemic Response Fund The Pandemic Response special revenue fund accounts for federal grant funds received from the Emergency Rental Assistance Program and Local Fiscal Recovery Fund under the American Rescue Plan Act for expenditures incurred in response to and in recovery from the Coronavirus Disease 2019 public health emergency. During the year, the Pandemic Response Fund distributed \$27.5 million in Emergency Rental Assistance Program benefits to eligible recipients. The Fund also recognized \$9.5 million in Local Fiscal Recovery Fund revenue under the American Rescue Plan Act with an additional \$69.0 million received but unearned as of June 30, 2022.

CAPITAL ASSETS AND DEBT ADMINISTRATION

Capital assets. Forsyth County's investment in capital assets for its governmental activities as of June 30, 2022, totals \$306.9 million (net of accumulated depreciation), a \$58.3 million increase from the prior year. These assets include land, buildings, construction-in-progress, park facilities, equipment, vehicles and software.

Major capital asset transactions during the year include:

- Kaleideum museum totaling \$8.0 million.
- General government and parks maintenance projects totaling \$1.9 million.
- Court facility project costs totaling \$39.7 million.
- Tanglewood Business Park costs totaling \$1.5 million.
- Smith Reynolds Airport maintenance and improvement costs totaling \$8.6 million.
- Public safety equipment and vehicle costs totaling \$1.5 million.

Forsyth County's Capital Assets (net of depreciation)									
Governmental Activities									
	2022	2021							
Land	\$ 21,331,016	\$ 19,474,531							
Art collections	806,888	626,888							
Construction-in-progress	83,554,257	21,538,354							
Buildings	161,220,898	166,340,492							
Leased buildings	339,933								
Improvements other than buildings	29,878,014	31,667,573							
Equipment	4,703,435	4,929,301							
Leased equipment	150,930								
Vehicles	4,001,405	3,972,391							
Software	139,856	134,165							
Leased other assets	810,310								
Total Capital Assets	\$ 306,936,942	\$ 248,683,695							

Additional information on the County's capital assets can be found in Note 4e on pages 35 - 36 of the Basic Financial Statements.

Long-term Debt. At June 30, 2022, Forsyth County had total bonded debt outstanding of \$557.5 million, all of which is backed by the full faith and credit of the County, total limited obligation and installment financing debt of \$126.9 million secured solely by specified property, and unsecured long-term debt of \$4.5 million. The County's total liability for bonded debt, limited obligation bonds, installment financing agreements, and unsecured debt is \$688.9 million, a decrease of \$55.1 million from the previous year.

At June 30, 2022 and 2021, the County's bonded and non-bonded debt consisted of:

Forsyth County's Outstanding Debt								
Governmental Activities								
		2022		2021				
General obligation bonds	\$	557,500,000	\$	601,330,000				
Limited Obligation Bonds		120,275,000		127,755,000				
Installment purchase obligations		6,610,000		11,270,000				
Other long-term borrowing		4,473,000		3,646,099				
Total Outstanding Debt	\$	688,858,000	\$	744,001,099				

As mentioned in the financial highlights section of this document, Forsyth County maintained for the 27th consecutive year its Aaa bond rating from Moody's Investors Service and AAA rating from Standard and Poor's Corporation and Fitch Ratings. This bond rating is a clear indication of the sound financial condition of Forsyth County. Forsyth County is one of the few counties in the country that maintains the highest financial rating from all three major rating agencies. This achievement is a primary factor in keeping interest costs on the County's outstanding debt low.

The State of North Carolina limits the amount of general obligation debt that a unit of government can issue to 8% of the total assessed value of taxable property located within that government's boundaries. The current debt limitation for Forsyth County is \$3.4 billion. The County's total bonded debt is 1.39% of assessed valuation, well below the 8% of assessed valuation legal debt limit.

Additional information regarding Forsyth County's long-term debt can be found in Note 4i on pages 37 - 40 of the Basic Financial Statements.

ECONOMIC FACTORS AND NEXT YEAR'S GENERAL FUND BUDGET AND RATES

The County has adopted a General Fund budget for the fiscal year ending June 30, 2023 in the amount of \$532.6 million, a decrease of \$54.5 million or 9.3% from the final 2022 budget of \$587.1 million. The property tax rate of \$0.6778 per hundred dollars assessed value is unchanged from the prior year rate. \$20.1 million of the County's \$162.4 million available fund balance was appropriated, of which \$1.8 million was for the reappropriation of prior year encumbrances and \$4.4 million was from restricted and committed fund balances. Fund balance available net of committed fund balance and fund balance appropriated for the fiscal year 2023 budget is 18.2% of 2023 budgeted expenditures.

Significant factors considered in the preparation of the fiscal year 2023 County budget include:

- The County strives to limit the growth of the annual operating budget to an amount which can be accommodated by growth in the tax base as well as other local, state and federal revenues, without a tax rate increase, whenever possible.
- The three overarching themes that drive expenditures are: support for the Winston-Salem/Forsyth County Schools, debt service, and competition in the job market.
- Reduced lottery proceeds will continue to cause acceleration in the use of funds from the Education Debt Leveling Plan to cover
 education related debt costs.

REQUESTS FOR INFORMATION

This report is designed to provide an overview of Forsyth County's finances for those with an interest in this area. Additional information can be found on the County's website at www.co.forsyth.nc.us. Questions concerning any of the information found in this report or requests for additional information should be directed to the Chief Financial Officer, Forsyth County Government Center, 201 N. Chestnut Street, Winston-Salem, NC 27101-4120, or by calling (336) 703-2050.

Basic Financial Statements

Exhibit 1

Governmental

FORSYTH COUNTY, NORTH CAROLINAStatement of Net Position

June 30, 2022

	Activities
ASSETS	
Cash and cash equivalents / investments	\$ 261,686,225
Cash and cash equivalents / investments - restricted	295,211,117
Net pension asset - restricted	668,259
Taxes receivable (net)	2,498,028
Accounts receivable (net)	12,815,279
Leases Receivable - current	577,837
Accrued interest receivable	198,574
Due from other governments	51,510,865
Prepaid items	122,250
Leases Receivable - noncurrent	5,708,464
Capital assets:	
Land, collections, and construction-in-progress	105,692,161
Other capital assets, net of depreciation	201,244,781
Total capital assets	306,936,942
Total assets	937,933,840
DEFERRED OUTFLOWS OF RESOURCES	
Pension related deferrals	35,777,454
OPEB related deferrals	9,398,602
Deferred charge on refunding	3,181,187
Total deferred outflows of resources	48,357,243
LIABILITIES	
Accounts payable and accrued liabilities	29,736,027
Unearned revenue	84,625,262
Accrued interest payable	7,290,577
Due to other governments	3,529,220
Current portion of long-term liabilities	66,586,394
Noncurrent liabilities due in more than one year:	
Pension liabilities	33,919,371
Other post-employment benefits liability	33,990,978
Other long-term liabilities	695,059,774
Total liabilities	954,737,603
DEFERRED INFLOWS OF RESOURCES	
Leases	6,342,286
Pension related deferrals	30,850,969
OPEB related deferrals	28,279,519
Total deferred inflows of resources	65,472,774
NET POSITION	
Net investment in capital assets	194,391,826
Restricted for:	25 .,552,620
Stabilization by state statute	135,366,907
Pension asset - Register of Deeds	668,259
Public safety	4,045,615
Human services	3,671,076
Community and economic development	2,133,629
Other purposes	2,008,150
Unrestricted deficit	(376,204,756)
Total net position	\$ (33,919,294)
rotal fiet position	(33,313,234)

The notes to the financial statements are an integral part of this statement.

Statement of Activities

For the Fiscal Year Ended June 30, 2022

				Operating	Capital	
			Charges for	Grants and	Grants and	Governmental
Functions		<u>Expenses</u>	<u>Services</u>	Contributions	Contributions	<u>Activities</u>
Governmental:						
General government	\$	44,899,011	4,821,816	1,470,615	-	(38,606,580)
Public safety		98,515,795	23,469,031	5,199,785	-	(69,846,979)
Environmental protection		3,380,634	974,237	1,257,041	-	(1,149,356)
Human services		99,330,693	4,359,475	75,123,604	-	(19,847,614)
Culture and recreation		18,081,134	5,045,230	1,006,281	-	(12,029,623)
Community and economic						
development		10,587,507	3,719,203	1,040,484	7,389,605	1,561,785
Education		214,269,063	39,240	3,688,272	=	(210,541,551)
Interest on long-term debt	_	17,652,260			-	(17,652,260)
Total governmental activities	\$ _	506,716,097	42,428,232	88,786,082	7,389,605	(368,112,178)
			General revenue	s:		
			Taxes:			
			Property ta	xes, levied for gener	al purposes	304,906,716
			Local option	_		107,725,307
			Occupancy	taxes, levied for eco	nomic development	990,022
			Gross recei	pts tax		579,661
			Excise stam	p tax		4,059,993
			Grants and co	ntributions not restr	icted to specific programs	7,097,566
			Interest earnir	ngs		134,284
			Miscellaneous	, unrestricted		5,481,214
			Total ger	neral revenues		430,974,763
			Chang	ge in net position		62,862,585
			Net position - be	ginning, restated (se	e note 5g)	(96,781,879)
			Net position - en	ding	\$	(33,919,294)

The notes to the financial statements are an integral part of this statement.

Exhibit 3

Balance Sheet

Governmental Funds June 30, 2022 Page 1 of 2

		General Fund	County <u>Facilities</u>	Education <u>Facilities</u>	Pandemic <u>Response</u>	Nonmajor Governmental <u>Funds</u>	Total Governmental <u>Funds</u>
ASSETS							
Cash and investments	\$	183,512,762	59,792,960	5,381,822	-	5,624,697	254,312,241
Cash and investments - restricted		-	105,432,154	121,467,419	68,311,544	-	295,211,117
Receivables (net):							
Property taxes		1,760,958	-	-	-	65,626	1,826,584
Occupancy taxes		88,844	-	-	-	-	88,844
Other taxes		80,248	-	-	-	-	80,248
Accounts		12,105,204	115,375	-	-	-	12,220,579
Accrued interest		46,855	72,038	6,827	29,222	8,347	163,289
Due from other governments		42,845,929	5,829,606	932,349	781,349	1,121,632	51,510,865
Due from other funds		10,272	-	-	-	-	10,272
Leases receivable		6,286,301	-	-	-	-	6,286,301
Prepaid items		122,250	-	-	-	-	122,250
Total assets	\$	246,859,623	171,242,133	127,788,417	69,122,115	6,820,302	621,832,590
LIABILITIES AND FUND BALANCES							
Liabilities:							
Accounts payable and accrued liabilities	\$	11,610,076	17,653,514	-	179,295	159,409	29,602,294
Due to other governments		3,529,220	-	-	-	-	3,529,220
Due to other funds		-	-	-	-	10,272	10,272
Unearned revenue	_	2,117,964	12,765,909		68,980,886	759,222	84,623,981
Total liabilities	_	17,257,260	30,419,423		69,160,181	928,903	117,765,767
Deferred Inflows of Resources:	_						
Unavailable taxes		1,760,958	-	-	-	65,626	1,826,584
Unavailable other revenue		11,356,297	27,332	-	59,023	11,923	11,454,575
Leases	_	6,342,286					6,342,286
Total deferred inflows of resources	_	19,459,541	27,332		59,023	77,549	19,623,445

The notes to the financial statements are an integral part of this statement.

(continued)

Balance Sheet

Governmental Funds June 30, 2022 Exhibit 3

Page 2 of 2

				Nonmajor	Total
	County	Education	Pandemic	Governmental	Governmental
General Fund	<u>Facilities</u>	<u>Facilities</u>	Response	<u>Funds</u>	<u>Funds</u>
122,250	-	-	-	-	122,250
54,850,450	110,944,705	122,406,595	842,776	5,813,850	294,858,376
44,512,575	29,850,673	5,381,822	-	-	79,745,070
36,097,735	-	-	-	-	36,097,735
74,559,812		<u>-</u>	(939,865)		73,619,947
210,142,822	140,795,378	127,788,417	(97,089)	5,813,850	484,443,378
		_	_		
\$ 246,859,623	171,242,133	127,788,417	69,122,115	6,820,302	621,832,590
	122,250 54,850,450 44,512,575 36,097,735 74,559,812 210,142,822	General Fund Facilities 122,250 - 54,850,450 110,944,705 44,512,575 29,850,673 36,097,735 - 74,559,812 - 210,142,822 140,795,378	General Fund Facilities Facilities 122,250 - - 54,850,450 110,944,705 122,406,595 44,512,575 29,850,673 5,381,822 36,097,735 - - 74,559,812 - - 210,142,822 140,795,378 127,788,417	General Fund Facilities Facilities Response 122,250 - - - 54,850,450 110,944,705 122,406,595 842,776 44,512,575 29,850,673 5,381,822 - 36,097,735 - - - 74,559,812 - - (939,865) 210,142,822 140,795,378 127,788,417 (97,089)	General Fund County Facilities Education Facilities Pandemic Response Governmental Funds 122,250 - - - - - 54,850,450 110,944,705 122,406,595 842,776 5,813,850 44,512,575 29,850,673 5,381,822 - - 36,097,735 - - - - 74,559,812 - - (939,865) - 210,142,822 140,795,378 127,788,417 (97,089) 5,813,850

The notes to the financial statements are an integral part of this statement.

Exhibit 3.1

Reconciliation of Governmental Funds Balance Sheet to the Statement of Net Position June 30, 2022

Amounts reported for governmental activities in the statement of net position are different because:

Fund balances - total governmental funds	\$ 484,443,378
Capital assets used in governmental activities are not financial resources and, therefore, are not reported in the funds.	306,936,942
Other long-term assets used in governmental activities are not a current financial resource and, therefore, are not reported in the funds.	1,193,928
Deferred outflows of resources used in governmental activities represent a consumption of net position that applies to a future period and so will not be recognized as an expense or expenditure until then, and therefore, are not reported in the funds.	48,357,243
Earned revenue that is not available to pay current period expenditures is deferred in the funds.	13,281,159
Deferred inflows of resources used in governmental activities represent an acquisition of net position that applies to a future period and so will not be recognized as a revenue until then, and therefore, are not reported in the funds.	(59,130,488)
An internal service fund is used by management to charge the costs of health and dental benefits to individual funds. Assets and liabilities of the internal service fund are included in governmental activities of the statement of net position.	5,144,637
Long-term liabilities, including bonds payable, are not due and payable in the current period and therefore are not reported in the funds.	(834,146,093)
Net position of governmental activities	\$ (33,919,294)

The notes to the financial statements are an integral part of this statement.

Exhibit 4

Statement of Revenues, Expenditures, and Changes in Fund Balances

Governmental Funds

Page 1 of 2

For the Fiscal Year Ended June 30, 2022

	General Fund	County <u>Facilities</u>	Education <u>Facilities</u>	Capital <u>Reserve</u>	Debt <u>Service</u>	Pandemic <u>Response</u>	Nonmajor Governmental <u>Funds</u>	Total Governmental <u>Funds</u>
Revenues:								
Property taxes	\$ 294,120,682	-	-	-	-	-	10,998,076	305,118,758
Occupancy taxes	990,022	-	-	-	-	-	-	990,022
Local option sales taxes	104,700,795	-	-	-	-	-	3,024,512	107,725,307
Other taxes	579,661	-	-	-	-	-	-	579,661
Licenses and permits	964,200	-	-	-	-	-	-	964,200
Intergovernmental	50,227,372	7,535,853	-	-	1,483,826	39,276,760	5,297,021	103,820,832
Charges for services	31,341,027	-	-	-	-	-	-	31,341,027
Investment earnings	(448,158)	311,846	217,026	31,134	-	(137,062)	15,731	(9,483)
Other	12,040,798	1,178,566				-	263,305	13,482,669
Total revenues	494,516,399	9,026,265	217,026	31,134	1,483,826	39,139,698	19,598,645	564,012,993
Expenditures:								
Current:								
General government	43,700,089	-	-	-	-	-	-	43,700,089
Public safety	85,005,642	-	-	-	-	-	10,722,029	95,727,671
Environmental protection	3,443,896	-	-	-	-		-	3,443,896
Human services	68,218,113	-	-	-	-	32,998,044	4,332	101,220,489
Culture and recreation	16,733,075	-	-	-	-	-	-	16,733,075
Community and economic development	7,275,318	-	-	-	-	-	732,563	8,007,881
Education	707,748	-	-	-	-	-	-	707,748
Intergovernmental: Education	168,941,532	-	44,625,009	-	-	-	-	213,566,541
Debt service:			-			-		
Principal retirement	-	-	-	-	56,193,650	-	-	56,193,650
Interest and other charges	-	-	-	-	25,731,530	-	-	25,731,530
Capital outlay	1,605,549	64,868,245	-	-	-	179,083	30,958	66,683,835
Total expenditures	395,630,962	64,868,245	44,625,009	-	81,925,180	33,177,127	11,489,882	631,716,405
Excess (deficiency) of revenues over expenditure	s 98,885,437	(55,841,980)	(44,407,983)	31,134	(80,441,354)	5,962,571	8,108,763	(67,703,412)

The notes to the financial statements are an integral part of this statement.

(continued)

Exhibit 4

Page 2 of 2

Statement of Revenues, Expenditures, and Changes in Fund Balances

Governmental Funds

For the Fiscal Year Ended June 30, 2022

							Nonmajor	Total
		County	Education	Capital	Debt	Pandemic	Governmental	Governmental
	General Fund	<u>Facilities</u>	<u>Facilities</u>	<u>Reserve</u>	<u>Service</u>	<u>Response</u>	<u>Funds</u>	<u>Funds</u>
Other financing sources (uses):								
Lease liabilities issued	1,605,549	-	-	-	-	-	-	1,605,549
Other long-term borrowing	-	1,050,551	-	-	-	-	-	1,050,551
Transfers in	9,754,897	18,085,609	1,735,000	37,383,166	80,404,385	-	47,950	147,411,007
Transfers out	(57,251,725)			(76,755,875)		(6,064,715)	(7,338,692)	(147,411,007)
Total other financing sources (uses)	(45,891,279)	19,136,160	1,735,000	(39,372,709)	80,404,385	(6,064,715)	(7,290,742)	2,656,100
Net change in fund balances	52,994,158	(36,705,820)	(42,672,983)	(39,341,575)	(36,969)	(102,144)	818,021	(65,047,312)
Fund balance - June 30, 2021, restated (note 5g)	157,148,664	177,501,198	170,461,400	39,341,575	36,969	5,055	4,995,829	549,490,690
Fund balance - June 30, 2022 \$	210,142,822	140,795,378	127,788,417	<u>-</u>	<u>-</u>	(97,089)	5,813,850	484,443,378

Exhibit 4.1

Reconciliation of the Statement of Revenues, Expenditures, and Changes in Fund Balances of Governmental Funds to the Statement of Activities

For the Fiscal Year Ended June 30, 2022

Amounts reported for governmental activities in the statement of activities are different because:

Net change in fund balances - total governmental funds	\$ (65,047,312)
Governmental funds report capital outlays as expenditures. However, in the Statement of Activities the cost of those assets is allocated over their estimated useful lives and reported as depreciation expense. This is the amount by which capital outlays exceeded	
depreciation in the current period.	54,199,606
Contributions in the current fiscal year to the pension plans are not included on the Statement of Activities.	12,291,404
The net effect of various miscellaneous transactions involving capital assets (i.e., sales,	
trade-ins, and donations) is to decrease net position.	4,053,641
Revenues in the statement of activities that do not provide current financial resources	
are not reported as revenues in the governmental funds.	1,434,066
The issuance of long-term debt provides current financial resources to governmental	
funds, while the repayment of the principal of long-term debt consumes the current	
financial resources of governmental funds. Neither transaction has any effect on net	
position. Also, governmental funds report the effect of issuance costs, premiums,	
discounts, and similar items when debt is first issued, whereas these amounts are	
deferred and amortized in the statement of activities. This amount is the net effect	
of these differences in the treatment of long-term debt and related items.	53,831,685
Expenses in the statement of activities that do not require the use of current financial resources	
are not reported as expenditures in the governmental funds. Expenditures reported in the	
governmental funds for prepaid items using the purchases method are not reported as expenses	
in the statement of activities.	3,119,652
Internal service funds are used by management to charge the costs of health and	
dental benefits to individual funds. The profit or loss generated by the internal	
service fund is eliminated on the statement of activities.	(1,020,157)
Change in net position of governmental activities	\$ 62,862,585

Statement of Revenues, Expenditures, and Changes in Fund Balance - Budget and Actual General Fund

For the Fiscal Year Ended June 30, 2022

	Budgeted Amounts Varia				Variance with
		<u>Original</u>	<u>Final</u>	Actual Amounts	Final Budget
Revenues:					
Property taxes	\$	288,605,215	288,955,215	294,120,682	5,165,467
Occupancy taxes		655,000	655,000	990,022	335,022
Local option sales taxes		92,868,239	92,868,239	104,700,795	11,832,556
Other taxes		400,000	400,000	579,661	179,661
Total taxes	_	382,528,454	382,878,454	400,391,160	17,512,706
Licenses and permits		850,100	850,100	964,200	114,100
Intergovernmental		43,926,027	58,699,277	50,227,372	(8,471,905)
Charges for services		26,599,171	26,811,452	31,341,027	4,529,575
Investment earnings		350,000	350,000	(448,158)	(798,158)
Other		12,000,565	12,079,583	12,040,798	(38,785)
Total revenues	_	466,254,317	481,668,866	494,516,399	12,847,533
Expenditures:					
Current:					
General government		62,595,073	62,360,411	43,700,089	18,660,322
Public safety		92,348,269	93,510,892	85,005,642	8,505,250
Environmental protection		3,672,193	3,703,139	3,443,896	259,243
Human services		79,101,087	93,587,592	68,218,113	25,369,479
Culture and recreation		18,188,646	19,298,358	16,733,075	2,565,283
Community and economic development		6,333,636	10,372,998	7,275,318	3,097,680
Education		875,037	886,831	707,748	179,083
Intergovernmental:					
Education		158,966,613	168,942,532	168,941,532	1,000
Capital Outlay:		-	1,643,203	1,605,549	37,654
Total expenditures	_	422,080,554	454,305,956	395,630,962	58,674,994
Excess (deficiency) of revenues over expenditures		44,173,763	27,362,910	98,885,437	71,522,527
Other financing sources (uses):					
Lease liabilities issued		_	1,480,000	1,605,549	125,549
Transfers in		21,508,213	21,697,031	9,754,897	(11,942,134)
Transfers out		(77,989,974)	(57,472,220)	(57,251,725)	220,495
Total other financing sources (uses)	_	(56,481,761)	(34,295,189)		
Total other illialicing sources (uses)	_	(30,461,761)	(54,295,169)	(45,891,279)	(11,596,090)
Net change in fund balance	\$ _	(12,307,998)	(6,932,279)	52,994,158	59,926,437
Fund balance - June 30, 2021				157,148,664	
Fund balance - June 30, 2022			;	210,142,822	

Exhibit 6

Statement of Net Position Proprietary Fund - Internal Service Fund

June 30, 2022

	Governmenta	
ASSETS		<u>Activities</u>
Current assets:		
Cash and cash equivalents / investments	\$	7,373,984
Accounts receivable		594,700
Accrued interest		11,968
Total assets		7,980,652
LIABILITIES		
Current liabilities:		
Accounts payable		133,733
Claims liability		2,701,001
Unearned revenue		1,281
Total liabilities		2,836,015
NET POSITION		
Unrestricted	\$ <u></u>	5,144,637

The notes to the financial statements are an integral part of this statement.

FORSYTH COUNTY, NORTH CAROLINA

Exhibit 7

Statement of Revenues, Expenses, and Changes in Net Position Proprietary Fund - Internal Service Fund

For the Fiscal Year Ended June 30, 2022

	(Governmental	
		Activities	
Operating revenues:			
Charges for services	\$	25,478,822	
Other revenue		1,953,915	
Total operating revenues		27,432,737	
Operating expenses:			
Professional services		740,730	
Claims		27,739,330	
Total operating expenses		28,480,060	
Operating loss		(1,047,323)	
Nonoperating revenues:			
Interest earnings		27,166	
Change in net position		(1,020,157)	
Net position at beginning of year		6,164,794	
Net position at end of year	\$_	5,144,637	

Exhibit 8

FORSYTH COUNTY, NORTH CAROLINA

Statement of Cash Flows

Proprietary Fund - Internal Service Fund

For the Fiscal Year Ended June 30, 2022

	(Governmental Activities
Cash flows from operating activities:		Activities
Cash received from user departments and participants	\$	27,354,209
Cash paid to suppliers, participants and others	·	(29,326,630)
Net cash used by operating activities		(1,972,421)
Cash flows from investing activities:		
Interest and dividends on investments		17,233
Net decrease in cash and cash equivalents		(1,955,188)
Cash/cash equivalents at beginning of year		9,329,172
Cash/cash equivalents at end of year	\$_	7,373,984
Reconciliation of operating income to net cash provided by operating activities:		
Operating loss	\$	(1,047,323)
Adjustments to reconcile operating income to net cash		
provided (used) by operating activities:		
Decrease in accounts receivable		89,289
Increase in accounts payable		69,609
Decrease in claims payable		(916,179)
Decrease in unearned revenue	_	(167,817)
Total adjustments	_	(925,098)
Net cash used by operating activities	\$_	(1,972,421)

Exhibit 9

FORSYTH COUNTY, NORTH CAROLINA

Statement of Fiduciary Net Position Fiduciary Funds

June 30, 2022

ASSETS Cash and cash equivalents / investments \$ - 3,239,787 Cash and investments held by fiscal agent: Short-Term OPEB Fund 4,239,747 - Long-Term OPEB Fund 9,485,639 - OPEB Equity Funds 23,234,827 - Receivables - Property taxes - 2,996,227 Total assets 36,960,213 6,236,014 LIABILITIES Due to other governments - 2,724,379 Accounts payable and accrued liabilities - 160,223 Total liabilities - 2,884,602 NET POSITION Restricted for: Post-employment benefits other than pensions 16,960,213 - Individuals, organizations, and other governments - 3,351,412		Other Post-employment Benefit <u>Trust Fund</u>	Custodial <u>Funds</u>	
Cash and investments held by fiscal agent: Short-Term OPEB Fund 4,239,747 - Long-Term OPEB Fund 9,485,639 - OPEB Equity Funds 23,234,827 - Receivables - Property taxes - 2,996,227 Total assets 36,960,213 6,236,014 LIABILITIES Due to other governments - 2,724,379 Accounts payable and accrued liabilities - 160,223 Total liabilities - 160,223 Total liabilities - 2,884,602 NET POSITION Restricted for: Post-employment benefits other than pensions 36,960,213 - Individuals, organizations, and other governments - 3,351,412	ASSETS			
Short-Term OPEB Fund 4,239,747 - Long-Term OPEB Fund 9,485,639 - OPEB Equity Funds 23,234,827 - Receivables - Property taxes - 2,996,227 Total assets 36,960,213 6,236,014 LIABILITIES Due to other governments - 2,724,379 Accounts payable and accrued liabilities - 160,223 Total liabilities - 2,884,602 NET POSITION Restricted for: Post-employment benefits other than pensions 36,960,213 - Individuals, organizations, and other governments - 3,351,412	Cash and cash equivalents / investments	\$	-	3,239,787
Long-Term OPEB Fund 9,485,639 - OPEB Equity Funds 23,234,827 - Receivables - Property taxes - 2,996,227 Total assets 36,960,213 6,236,014 LIABILITIES Due to other governments - 2,724,379 Accounts payable and accrued liabilities - 160,223 Total liabilities - 160,223 Total liabilities - 2,884,602 NET POSITION Restricted for: Post-employment benefits other than pensions 36,960,213 - Individuals, organizations, and other governments - 3,351,412	Cash and investments held by fiscal agent:			
OPEB Equity Funds Receivables - Property taxes Total assets 36,960,213 6,236,014 LIABILITIES Due to other governments Accounts payable and accrued liabilities Total liabilities - 2,724,379 Accounts payable and accrued liabilities - 160,223 Total liabilities - 2,884,602 NET POSITION Restricted for: Post-employment benefits other than pensions Individuals, organizations, and other governments - 3,351,412	Short-Term OPEB Fund		4,239,747	-
Receivables - Property taxes - 2,996,227 Total assets 36,960,213 6,236,014 LIABILITIES Due to other governments - 2,724,379 Accounts payable and accrued liabilities - 160,223 Total liabilities - 2,884,602 NET POSITION Restricted for: Post-employment benefits other than pensions 36,960,213 - Individuals, organizations, and other governments - 3,351,412	Long-Term OPEB Fund		9,485,639	-
Total assets 36,960,213 6,236,014 LIABILITIES Due to other governments - 2,724,379 Accounts payable and accrued liabilities - 160,223 Total liabilities - 2,884,602 NET POSITION Restricted for: Post-employment benefits other than pensions 36,960,213 - Individuals, organizations, and other governments - 3,351,412	OPEB Equity Funds		23,234,827	-
LIABILITIES Due to other governments - 2,724,379 Accounts payable and accrued liabilities - 160,223 Total liabilities - 2,884,602 NET POSITION Restricted for: Post-employment benefits other than pensions 36,960,213 - Individuals, organizations, and other governments - 3,351,412	Receivables - Property taxes	_	<u>-</u> _	2,996,227
Due to other governments - 2,724,379 Accounts payable and accrued liabilities - 160,223 Total liabilities - 2,884,602 NET POSITION Restricted for: Post-employment benefits other than pensions 36,960,213 - Individuals, organizations, and other governments - 3,351,412	Total assets		36,960,213	6,236,014
Restricted for: Post-employment benefits other than pensions 36,960,213 - Individuals, organizations, and other governments - 3,351,412	Due to other governments Accounts payable and accrued liabilities	-	- - - -	160,223
Individuals, organizations, and other governments - 3,351,412				
Individuals, organizations, and other governments - 3,351,412	Post-employment benefits other than pensions		36,960,213	-
			, . -	3,351,412
7 55,555,225		\$	36,960,213	3,351,412

Exhibit 10

FORSYTH COUNTY, NORTH CAROLINA

Statement of Changes in Fiduciary Net Position Fiduciary Funds

For the Fiscal Year Ended June 30, 2022

	F	Other Post-employment Benefit Trust Fund	Custodial <u>Funds</u>
ADDITIONS			
Contributions:			
Employer	\$	4,421,307	-
Plan members	_	442,448	
Total contributions	_	4,863,755	-
Investment income:			
Net reduction in fair value of investments		(5,970,994)	-
Investment income		621,398	-
Less: investment expense	_	(2,339)	
Net investment earnings	-	(5,351,935)	
Ad valorem taxes collected for other governments		-	144,062,813
Collections pursuant to court orders	-		138,556
Total additions	(488,180)		144,201,369
DEDUCTIONS			
Benefits		3,263,755	-
Tax distributions to other governments		-	144,108,623
Payments pursuant to court orders	_	-	115,026
Total deductions	_	3,263,755	144,223,649
Change in net position		(3,751,935)	(22,280)
Net position - beginning	_	40,712,148	3,373,692
Net position, ending	\$ 36,960,21		3,351,412

Notes to the Financial Statements

Forsyth County, North Carolina June 30, 2022

1. Summary of Significant Accounting Policies

The accounting policies of Forsyth County conform to generally accepted accounting principles as applicable to governments. The following is a summary of the more significant policies:

1a. Reporting Entity

Forsyth County (the "County") was created by an act of the General Assembly of North Carolina in 1849. The County operates under a commission-manager form of government with seven commissioners comprising the governing body. The County is divided into two districts for election purposes, and commissioners are elected on a staggered basis for terms of four years: two from one district; four from the second district; and one at large. The County Manager is appointed by and serves at the pleasure of the Board of Commissioners. The County provides the following services to its citizens: public safety, environmental protection, human services, culture and recreation programs, community and economic development, and education. Mental health, developmental disabilities, and substance abuse services are provided in part through the County's contribution to Cardinal Innovations Healthcare Solutions. Elementary and secondary education and professional, technical and vocational training beyond the secondary level are provided by other governmental agencies.

The Forsyth County Industrial Facilities and Pollution Control Financing Authority exists to issue and service revenue bond debt of private businesses for economic development purposes. The seven-member governing board of the Authority is appointed by the County Commissioners. The County can remove any member of the Authority's board with or without cause. The Authority is considered to be a component unit of the County; however, it has no financial transactions or account balances, and, therefore, it is not presented in the government-wide financial statements. The Authority does not issue separate financial statements.

1b. Basis of Presentation, Basis of Accounting

Basis of Presentation Government-wide Statements: The statement of net position and the statement of activities report information on all of the non-fiduciary activities of the County. Eliminations have been made to minimize the double-counting of internal activities with the exception of interfund services provided and used which represent a customer-type relationship. Although such interfund activity is eliminated, the residual balances of the internal service fund are not and are included in the governmental activities column of the government-wide financial statements. These statements present the governmental activities of the County, which encompass all the financial activities of the County, except for fiduciary activities. Governmental activities generally are financed through taxes, intergovernmental revenues, and other non-exchange transactions.

The statement of activities presents a comparison between direct expenses and program revenues for each function of the County's governmental activities. Direct expenses are those that are specifically associated with a program or function and, therefore, are clearly identifiable to a particular function. Indirect expense allocations that have been made in the funds have been reversed for the Statement of Activities. Program revenues include (a) fees, fines, and charges paid by the recipients of goods or services offered by the programs and (b) grants and contributions that are restricted to meeting the operational or capital requirements of a particular program. Revenues that are not classified as program revenues, including all taxes, are presented as general revenues.

Fund Financial Statements: The fund financial statements provide information about the County's funds, including its fiduciary funds. Separate statements for each fund category – governmental, proprietary, and fiduciary – are presented. The emphasis of the fund financial statements is on major governmental funds, each displayed in a separate column. All remaining governmental funds are aggregated and reported as nonmajor funds. The proprietary fund, Employee Health Benefits internal service fund, is reported individually for that fund type.

Proprietary fund operating revenues, such as charges for services, result from exchange transactions associated with the principal activity of the fund. Exchange transactions are those in which each party receives and gives up essentially equal values. Non-operating revenues, such as subsidies, result from nonexchange transactions. Other non-operating items such as investment earnings are ancillary activities.

The County reports the following major governmental funds:

General Fund. This is the County's primary operating fund. It accounts for all financial resources of the general government, except those required to be accounted for in another fund.

County Facilities Fund. This fund is used to account for the construction of and renovation to County facilities and the related acquisition of land, furnishings and equipment.

Education Facilities Fund. This fund is used to account for the construction of and renovation to school and community college facilities and the related acquisition of land, furnishings and equipment.

Capital Reserve Fund. This fund accounts for the accumulation of reserves for future debt service and capital projects.

Debt Service Fund. This fund accounts for the annual payment of debt service and related revenues and expenditures.

Pandemic Response Fund. This fund accounts for federal grant funds received from the Emergency Rental Assistance Program and Local Fiscal Recovery Fund under the American Rescue Plan Act for expenditures incurred in response to and in recovery from the Coronavirus Disease 2019 public health emergency.

Additionally, the County reports the following fund types:

Proprietary - Internal Service Fund. The Employee Health Benefits Fund accounts for risk retention services for health and dental benefits provided to departments of the County on a cost reimbursement basis.

Fiduciary – Trust Fund. The Other Post-Employment Benefit Trust Fund accounts for the activities of the Healthcare Plan Fund, which accumulates resources to pay other post employment benefits for qualified retired County employees.

Fiduciary - Custodial Funds. Custodial funds are used to report fiduciary activities that are not required to be reported in pension (and other employee benefit) trust funds, investment trust funds, or private-purpose trust funds. These funds account for assets held by the County on behalf of others that meet certain criteria. The County maintains the following custodial funds: the Municipal Tax Fund, which accounts for property taxes and occupancy taxes collected on behalf of the County and other governments; and the Sheriff Fund, which accounts for monies held by the Sheriff's Office as a result of gathering evidence or executing court orders.

Measurement Focus, Basis of Accounting In accordance with North Carolina General Statutes, all funds of the County are maintained during the year using the modified accrual basis of accounting.

Government-wide, Proprietary, and Fiduciary Fund Financial Statements. The government-wide, proprietary, and fiduciary fund financial statements are reported using the economic resources measurement focus and the accrual basis of accounting. Revenues are recorded when earned and expenses are recorded at the time liabilities are incurred, regardless of when the related cash flows take place. Nonexchange transactions, in which the County gives (or receives) value without directly receiving (or giving) equal value in exchange, include property taxes, grants, entitlements, and donations. On an accrual basis, revenue from property taxes is recognized in the fiscal year for which the taxes are levied. Revenue from grants, entitlements, and donations is recognized in the fiscal year in which all eligibility and time requirements have been satisfied.

Amounts reported as program revenues include charges to customers or applicants for goods, services, or privileges provided, operating grants and contributions, and capital grants and contributions. Internally dedicated resources are reported as general revenues rather than as program revenues. Likewise, general revenues include all taxes.

Proprietary funds distinguish operating revenues and expenses from nonoperating items. Operating revenues and expenses generally result from providing services or producing and delivering goods in connection with a proprietary fund's principal ongoing operations. The principal operating revenues of the County internal service fund are charges for health and dental premiums. Operating expenses for enterprise funds include the cost of sales and services, administrative expenses, and depreciation on capital assets. All revenues and expenses not meeting this definition are reported as nonoperating revenues and expenses.

Governmental Fund Financial Statements. Governmental funds are reported using the current financial resources measurement focus and the modified accrual basis of accounting. Under this method, revenues are recognized when measurable and available. Expenditures are recorded when the related fund liability is incurred, except for principal and interest on general long-term debt, claims and judgments, and compensated absences, which are recognized as expenditures to the extent they have matured. General capital asset acquisitions are reported as expenditures in governmental funds. Proceeds of general long-term debt and acquisitions under leases are reported as other financing sources.

Revenues are considered to be available when they are collectible within the current period or soon enough thereafter to pay liabilities of the current period. The County considers all revenues reported in the governmental funds to be available if the revenues are collected within ninety days after year-end, except for property taxes. Uncollected property taxes are not recognized as revenue because the amount is not susceptible to accrual. At June 30, taxes receivable are materially past due and are not considered to be an available resource to finance operations of the current year. Property taxes receivable are recorded net of an allowance for estimated uncollectible delinquent taxes, with the net receivable recorded as deferred inflows of resources until collected. The State of North Carolina is responsible for billing and collecting the property taxes on registered motor vehicles on behalf of all municipalities and special tax districts. Property taxes are due when vehicles are registered. The billed taxes are applicable to the fiscal year in which they are received.

Sales taxes collected and held by the State at year-end on behalf of the County are recognized as revenue. Intergovernmental revenues and sales and services, other than those that are invoiced, are not susceptible to accrual because generally they are not measurable until received in cash. Expenditure-driven grants are recognized as revenue when the qualifying expenditures have been incurred and all other grant requirements have been satisfied.

Under the terms of grant agreements, the County funds certain programs by a combination of specific cost-reimbursement grants, categorical block grants, and general revenues. Thus, when program expenses are incurred, there are both restricted and unrestricted net position available to finance the program. It is the County's policy to first apply cost-reimbursement grant resources to such programs, followed by categorical block grants, and then by general revenues. Additionally, when both restricted and unrestricted non-grant resources are available for use, it is the government's policy to use restricted resources first, then unrestricted resources as they are needed.

1c. Budgetary Data

The County's budgets are adopted as required by the North Carolina General Statutes. An annual budget is adopted for the General Fund, the Capital Reserve Fund, the Debt Service Fund, and four special revenue funds: the Fire Tax Districts Fund, Law Enforcement Equitable Distribution Fund, Emergency Telephone System Fund, and Moser Bequest for Care of Elderly Fund. All annual appropriations lapse at fiscal year end. The Pandemic Response Fund, State Public School Building Capital Fund, the Housing Rehabilitation Fund, the Justice Assistance Fund, and the Opioid Response Fund, which are special revenue funds, and all capital projects funds are budgeted under project ordinances.

All budgets are prepared using the modified accrual basis of accounting. Expenditures may not legally exceed appropriations at the departmental level for the General Fund, except for Nondepartmental and intergovernmental education expenditures. Certain Nondepartmental appropriations are not expended until they are transferred to a specific department, so they are set apart from other Nondepartmental appropriations. Budgetary control for intergovernmental education expenditures is for current expense and capital outlay for each entity. Expenditures may not legally exceed appropriations at the fund level for the Capital Reserve Fund and Debt Service Fund. The legal level of control varies for annually budgeted special revenue funds. Appropriations in the Fire Tax Districts Fund are controlled at the fire tax district level. The Law Enforcement Equitable Distribution Fund is controlled by an appropriation for a transfer to the General Fund. The Emergency Telephone System Fund and the Moser Bequest for Care of Elderly Fund have legal appropriation control at the program level. Amendments are required for revisions to appropriations at the legal level of control in annually budgeted funds, and these amendments may be approved by the County Manager and reported to the Board of Commissioners as long as they do not alter total expenditures of the fund. Amendments that alter total expenditures of any fund must be approved by the Board of Commissioners. During the year, Board amendments to the original budget totaling \$87.0 million included \$14.8 million for unanticipated intergovernmental and local grant funding, \$39.4 million for transfers from other funds and appropriations of fund balance totaling \$32.3 million. Appropriations of fund balance included \$16.1 million to fund pay-go projects, \$9.8 million of excess Article 46 sales tax to be paid to the Winston-Salem/Forsyth County Schools, \$2.4 million for community and economic development, \$1.1 million for public and behavioral health services initiatives, and \$1.5 million for prior year encumbrances. The budget ordinance must be adopted by July 1 of the fiscal year or the governing board must adopt an interim budget that covers the period until the annual ordinance can be adopted.

1d. Assets, Liabilities, Deferred Inflows and Outflows, and Fund Equity

Deposits and Investments All deposits of the County are made in board-designated official depositories and are secured as required by North Carolina General Statutes. State statutes authorize the County to invest in obligations of the United States or obligations fully guaranteed both as to principal and interest by the United States; obligations of the State of North Carolina; bonds and notes of any North Carolina local government or public authority; obligations of certain non-guaranteed federal agencies; certain high-quality issues of commercial paper and bankers' acceptances; and the North Carolina Capital Management Trust (NCCMT). Money market investments and investments that have a remaining maturity at the time of purchase of one year or less are reported at cost or amortized cost. The County's investments with a maturity of more than one year at acquisition and non-money market investments are carried at fair value as determined by quoted market prices. As permitted under State law, from time to time the County invests in securities which are callable and which provide for periodic interest rate increases. These investments are stated at fair value in the County's financial statements.

The NCCMT Government Portfolio is an SEC-registered (2a-7) money market mutual fund which invests in treasuries and government agencies. The Government Portfolio is reported at fair value.

General Statute 159-30.1 allows the County to establish an Other Postemployment Benefit (OPEB) Trust under the management of the State Treasurer and G.S. 159-30(g) allows the County to make contributions to the Fund. The Fund is not registered with the Securities and Exchange Commission. The State Treasurer in his discretion may invest the proceeds in equities of certain publicly held companies and long or short term fixed income investments as detailed in G.S. 147-69.2(1-6) and (8). Funds submitted are managed in three different sub-funds, the State Treasurer's Short Term Investment Fund (STIF) consisting of short to intermediate treasuries, agencies and corporate issues authorized by G.S. 147-69.1, the Bond Index Fund (BIF) consisting of high quality debt securities eligible under G.S. 147-69.2(b)(1)-(6), and BlackRock's MSCI ACWI EQ Index Non-Lendable Class B Fund authorized under G.S. 147-69.2(b)(8).

Cash and Cash Equivalents The County pools moneys from all funds, except the Other Post-employment Benefit Trust Fund, to

facilitate disbursement and investment and to maximize investment income. Therefore, all cash and investments are essentially demand deposits and are considered cash and cash equivalents.

Restricted Investments The unexpended bond proceeds of the County are classified as restricted investments because their use is restricted to the purpose for which the bonds were originally issued.

Receivables and Payables The County levies ad valorem taxes on property other than motor vehicles on July 1, the beginning of the fiscal year, in accordance with State law. The taxes are due on September 1 (lien date); however, penalties and interest do not accrue until the following January 6. These taxes are based on the assessed values as of January 1, 2021.

All trade and property tax receivables are shown net of an allowance for uncollectible accounts. Historical collection experience is used to estimate the trade accounts receivable allowance. The allowance for uncollectible property taxes is estimated using the average collection rate for the last three years on back year taxes.

Outstanding balances between funds at fiscal year end result from use of pooled funds for cash flow purposes by capital projects funds or grant special revenue funds that will be reimbursed in the short-term by drawdowns from cash held by fiscal agent or grantors, respectively; or from year-end accruals of reimbursements due to the General Fund from special revenue funds. These balances are reported as "due to/from other funds."

Lease receivable The County's lease receivable is measured at the present value of lease payments expected to be received during the lease term. Under certain lease agreements, the County may receive variable lease payments that are dependent upon the lessee's revenue. The variable payments, if any, are recorded as an inflow of resources in the period the payment is received.

A deferred inflow of resources is recorded for the lease. The deferred inflow of resources is recorded at the initiation of the lease in an amount equal to the initial recording of the lease receivable plus lease payments received at or before the commencement of the lease, less lease incentives paid at or before the commencement of the lease. The deferred inflow of resources is recognized as revenue on a straight-line basis over the term of the lease.

Prepaid Items Certain payments to vendors reflect costs applicable to future accounting periods and are recorded as prepaid items in both government-wide and fund financial statements. These outlays are accounted for using the consumption method.

Capital Assets Capital assets, which include property, plant, and equipment, are reported in the government-wide financial statements. Capital assets as defined by the County are buildings and improvements other than buildings with an initial, individual cost of \$20,000 or more, and all other assets, except licensed software, with an initial, individual cost of \$5,000 or more and an estimated useful life of three years or more. Licensed software is capitalized when its initial cost is greater than \$10,000 and its annual maintenance fee is significantly less than the initial cost. Internally developed software is capitalized when development cost exceeds \$100,000 and expected useful life is 3 years or greater. Assets are recorded at cost if purchased or constructed. Donated capital assets are recorded at acquisition value at the date of the donation. The costs of normal maintenance and repairs that do not add to the value of the asset or materially extend assets' lives are not capitalized.

Capital assets are depreciated using the straight-line method over the following estimated useful lives, in years.

	Estimated
Asset Class	Useful Lives
Buildings	20 - 40
Improvements other than buildings	20
Equipment and vehicles	3 - 10
Computer software	3 - 6

The right to use assets are measured at an amount equal to the initial measurement of the related lease liability plus any lease payments made prior to the lease term, less lease incentives, and plus ancillary charges necessary to place the lease into service. The right to use assets are amortized on a straight-line basis over the life of the related lease.

Deferred outflows and inflows of resources In addition to assets, the statement of financial position reports a separate section for deferred outflow of resources. This separate financial statement element, Deferred Outflows of Resources, represents a consumption of net assets that applies to a future period and so will not be recognized as an expense or expenditure until then. The County has several items that meet this criterion - a charge on refunding, and pension and OPEB related deferrals. In addition to liabilities, the statement of financial position also reports a separate section for deferred inflows of resources. This separate financial statement element, Deferred Inflows of Resources, represents an acquisition of net assets that applies to a future period and so will not be recognized as revenue until then. The County has several items that meet this criterion – unavailable taxes and other revenue receivable, and pension and OPEB related deferrals.

Long-term Obligations In the government-wide financial statements, long-term debt and other long-term obligations are reported as liabilities on the statement of net position. Bond premiums and discounts are deferred and amortized over the life of the bonds using the effective interest method. Bonds payable are reported net of the applicable bond premium or discount. Bond issuance costs are recognized in the current period.

In the fund financial statements, governmental fund types recognize bond premiums and discounts, as well as bond issuance costs, in the current period. The face amount of debt issued is reported as other financing sources. Premiums received on debt issuances are reported as other financing sources while discounts are reported as other financing uses. Issuance costs, whether or not withheld from the actual debt proceeds received, are reported as debt service expenditures.

Compensated Absences The County permits its employees to accumulate a limited amount of vacation leave which, if not used, will be paid upon termination of service at the rates of pay then in effect. All vacation pay, including salary-related payments that are directly connected with this leave pay, are accrued when incurred in the government-wide financial statements.

The County allows unlimited accumulation of sick leave. Employees do not receive any payment for unused sick time upon separation or retirement. However, employees eligible for retirement benefits may use their unused sick leave in the determination of length of service for retirement benefit purposes. Since the County has no obligation for accumulated sick leave until it is actually taken, no accrual for sick leave has been made.

Net Position Net position in government-wide and proprietary fund financial statements are classified as net investment in capital assets, restricted, and unrestricted. The restricted component of net position represents constraints on resources that are either externally imposed by creditors, grantors, contributors, or laws or regulations of other governments or imposed by law through state statute.

Fund Balances In the fund financial statements, fund balance is composed of five classifications designed to disclose the hierarchy of constraints placed on how fund balance can be spent. The governmental fund types classify fund balances as follows:

Nonspendable. This classification includes amounts that cannot be spent because they are either not in spendable form or legally or contractually required to be maintained intact.

Prepaid items – This portion of fund balance is not an available resource because it represents the year-end balance of prepaid items, which are not spendable resources.

Restricted. This classification includes revenue sources that are statutorily restricted for specific purposes, or restricted for specific purposes by grantors or creditors.

Restricted for Stabilization by State Statute. This portion of fund balance is not available for appropriation under State law G.S. 159-8. This statute is one of several enacted by the North Carolina State Legislature in the 1930's that were designed to improve and maintain the fiscal health of local government units. G.S. 159-8(a) stipulates that appropriated fund balance in any fund shall not exceed the sum of cash and investments minus the sum of liabilities, encumbrances, and deferred revenues arising from cash receipts, as those figures stand at the close of the fiscal year next preceding the budget. The resulting amount of fund balance not available for appropriation is known as Restricted by State statute ("RSS"). RSS is calculated at the end of each fiscal year and is usually comprised of receivable balances that are not offset by deferred inflows and encumbrances related to purchase orders and contracts outstanding at year end that will be honored by the County in the next fiscal year. RSS is further reduced by inventories and prepaids as they are classified as nonspendable. RSS is included as a component of restricted net position in the Statement of Net Position and restricted fund balance in the governmental balance sheet.

Restricted for Register of Deeds. This represents the unspent portion of Register of Deeds fees whose use is restricted by State statute for expenditure on computer and imaging technology in the office of the Register of Deeds.

Restricted for Public Safety. This portion of fund balance is restricted by revenue source for law enforcement and emergency services purposes.

Restricted for Human Services. This represents the unspent portion of maintenance of efforts funding for mental health, developmental disabilities, and substance abuse services provided by a third party and unspent revenue restricted by source for social services and public health purposes.

Restricted for Environmental Protection. This portion of fund balance is restricted by revenue source for soil and water conservation activities.

Restricted for Capital Projects. This portion of fund balance is restricted by revenue source for capital expenditures.

Restricted for Community and Economic Development. This portion of fund balance is restricted by revenue source for airport operations, housing rehabilitation and home buyer related purposes.

Committed. This classification includes amounts that can only be used for specific purposes imposed by majority vote of the governing board. Any changes or removal of specific purposes requires majority action by the governing body.

Committed for Education Debt Leveling Plans. Unspent revenue generated by 4.51 cents of the ad valorem tax rate and interest on the unspent portions thereof is committed for retirement of general obligation education debt authorized by the November 2006 and 2008 referendums.

Committed for Library Debt Leveling Plan. Unspent revenue generated by .57 cents of the ad valorem tax rate and interest on the unspent portions thereof is committed for retirement of general obligation library debt authorized in a November 2010 referendum for construction of library facilities.

Committed for Public Improvement Debt Leveling Plan. Portion of fund balance committed for retirement of general obligation public improvement debt authorized by a November 2016 referendum. Balance is comprised of annual operating contributions and revenue generated by 2.9 cents of the ad valorem tax rate and interest on the unspent portions thereof.

Committed for Courthouse Debt Leveling Plan. Unspent revenue generated by 2.0 cents of the ad valorem tax rate and interest on the unspent portions thereof is committed for retirement of debt incurred for the construction of new courthouse facility.

Committed for Culture and Recreation - Library. Portion of fund balance generated by special gifts committed for library technology expenditures.

Committed for Law Enforcement Special Separation Allowance. Portion of fund balance committed for law enforcement officers' pension obligations.

Committed for Community and Economic Development. Portion of fund balance committed by action of the governing board for certain future economic development purposes.

Committed for General Government. Portion of fund balance committed by action of the governing board for pandemic response expenditures.

Committed for Intergovernmental - Education. Portion of fund balance committed by action of the governing board for certain school expenditures.

Committed for Capital Projects. Portion of fund balance committed by action of the governing board for certain school and County capital expenditures.

Assigned. The portion of fund balance that the governing board, with or without formal action, has assigned for specific management purposes. The governing board may delegate to the County Manager or Chief Financial Officer the authority to assign a portion of fund balance to promote sound financial operations of the County or to meet a future obligation. Assignment calculations may be made after the end of the fiscal year during the process of preparation of the financial statements.

Assigned for Subsequent Year Budget. This represents the portion of fund balance appropriated in the adopted 2022-2023 Budget Ordinance that is not already classified in restricted or committed.

Assigned for Special Appropriations. The portion of fund balance assigned for payment of special appropriations pledged but unpaid in the current fiscal year.

Assigned for Management Special Projects. In the General Fund, unassigned fund balance in excess of 14% of the subsequent year's budget is assigned for management special projects in the subsequent year.

Unassigned. This portion of fund balance is the residual classification for amounts not restricted, committed, or assigned to specific purposes within the General Fund. In governmental funds other than the General Fund, it includes any residual negative balances which may not be classified as restricted or committed in those funds.

The County has a revenue spending policy that provides guidance for programs with multiple revenue sources. The Chief Financial Officer will use resources in the following order: debt proceeds, federal funds, State funds, local non-County funds, and County funds. For purposes of fund balance classification expenditures are to be spent from restricted fund balance first, followed inorder by committed fund balance, assigned fund balance and lastly unassigned fund balance. The Chief Financial Officer has the authority to deviate from this policy if it is in the best interest of the County.

The County has adopted a minimum fund balance policy for the General Fund which instructs management to conduct the business of the County in such a manner that available fund balance is at least equal to or greater than 14% of budgeted expenditures. Any portion of the General Fund balance in excess of 14% of budgeted expenditures may be appropriated for one-time expenditures and may not be used for any purpose that would obligate the County in a future budget.

Defined Benefit Pension Plans and OPEB Plan The County participates in two cost-sharing, multiple-employer, defined benefit pension plans that are administered by the State: the Local Governmental Employees' Retirement System (LGERS) and the Registers of Deeds' Supplemental Pension Fund (RODSPF) (collectively, the "state-administered defined benefit pension plans"). For purposes of measuring the net pension asset or liability, deferred outflows of resources and deferred inflows of resources related to pensions, and pension expense, information about the fiduciary net positions of the state-administered defined benefit pension plans and additions to/deductions from the state-administered defined benefit pension plans' fiduciary net positions have been determined on the same basis as they are reported by the state-administered defined benefit pension plans. For this purpose, plan member contributions are recognized in the period in which the contributions are due. The County's employer

contributions are recognized when due and the County has a legal requirement to provide the contributions. Benefits and refunds are recognized when due and payable in accordance with the terms of the state-administered defined benefit pension plans. Investments are reported at fair value.

The County administers a public employee retirement plan, the Law Enforcement Officers' Special Separation Allowance, a single-employer defined benefit pension plan that provides benefits to the County's qualified sworn law enforcement officers. The County is required to provide these benefits by the North Carolina General Statutes. These benefits are funded on a pay-as-you-go basis.

The County administers a single-employer defined benefit health care other post-employment benefit plan (the OPEB Plan). For purposes of measuring the net OPEB liability, deferred outflows and inflows of resources related to OPEB, and OPEB expense, information about the fiduciary net position of the OPEB Plan and additions to and deductions from the Plan's fiduciary net position have been determined on the same basis as they are reported by the OPEB Plan. For this purpose, the OPEB Plan recognizes benefit payments when due and payable in accordance with the benefit terms. Investments for the OPEB plan are reported at fair value.

2. Reconciliation of Government-wide and Fund Financial Statements

Explanation of certain differences between the governmental fund balance sheet and the government-wide statement of net position

The governmental fund balance sheet includes a reconciliation between *fund balance* – *total governmental funds* and *net position* – *governmental activities* as reported in the government-wide statement of net position. The net adjustment of \$(518,362,672) consists of several elements detailed in the following table.

Description	Detail	Net Adjustment
Capital assets used in governmental activities are not financial resources and,		
therefore, are not reported in the funds.		\$ 306,936,942
Other long-term assets used in governmental activities are not a current		
financial resource and, therefore, are not reported in the funds.		
Pension asset - ROD	\$ 668,259	
Accrued interest and penalties on property taxes	502,352	
Accrued interest on leases receivable	23,317	1,193,928
Deferred outflows of resources used in governmental activities represent a		
consumption of net position that applies to a future period and so will not be		
recognized as an expense or expenditure until then, and therefore, are not		
reported in the funds.		
Pension and OPEB contributions, current year	\$ 12,291,404	
Pension and OPEB related deferred outflows	32,884,652	
Unamortized bond refunding charges	3,181,187	48,357,243
Earned revenue that is not available to pay current period expenditures is		
deferred in the funds.		
Property taxes	1,826,584	
Intergovernmental revenue	1,270,504	
Interest earnings	263,868	
Fees and miscellaneous	9,920,203	13,281,159
Deferred inflows of resources reported in the government-wide statements, but	:	
not the fund statements – pension and OPEB related deferrals		(59,130,488)
An internal service fund is used by management to charge the costs of health		
and dental benefits to individual funds. The assets and liabilities of the		
Employee Health Benefits Fund are included in governmental activities in the		
statement of net position.		5,144,637
Long-term liabilities applicable to the County's governmental activities are not		
due and payable in the current period. Thus, they do not require current		
resources to pay and, accordingly, are not reported in the fund statements.		
Accrued interest payable	(7,290,577)	
Bonds, limited obligation bonds, installment purchases and other borrowing	(688,858,000)	
Leases payable	(1,311,414)	
Compensated absences	(9,034,578)	
Pension liabilities	(33,919,371)	
Claims and judgments – excluding health and dental	(941,156)	
Net OPEB obligation	(33,990,978)	
Unamortized issuance premiums	(58,800,019)	(834,146,093)
Total adjustment		\$ (518,362,672)

Explanation of certain differences between the governmental fund statement of revenues, expenditures, and changes in fund balances and the government-wide statement of activities

The governmental fund statement of revenues, expenditures, and changes in fund balances includes a reconciliation between *net* change in fund balances – total governmental funds and change in net position of governmental activities as reported in the government-wide statement of activities. Additional detail on the elements that comprise the total adjustment of \$127,909,897 is given in the table that follows.

Description	Detail	Net Adjustmen
Capital outlay expenditures are recorded in the fund statements but are capitalized as assets in the statement of activities.	\$ 66,941,742	
Depreciation expense, the allocation of capital assets over their useful lives, is recorded on the statement of activities but not in the fund statements.	(12,742,136)	\$ 54,199,606
Pension plan contributions in the current fiscal year are recorded as expenditure n the fund statements but are not included in the statement of	es	
activities.		12,291,404
The statement of activities reports <i>gains</i> and <i>losses</i> arising from the trade-in, sale, or disposal of existing capital assets. Conversely, governmental funds do not report any gain or loss on such transactions, but report the sale proceeds. The change in net position differs from the change in fund balance by the net cost of capital assets sold and donated assets received.		4,053,641
Revenues in the statement of activities that do not provide current financial		
resources are not reported as revenues in the funds.		
Reverse deferred inflows recorded at July 1, 2021:		
Property taxes and accrued interest on property taxes	(2,540,978)	
Intergovernmental	(1,249,708)	
Interest earnings	(2,855)	
Fees and miscellaneous	(8,579,221)	
Record deferred inflows in the fund statements at June 30, 2022:	2 222 226	
Property taxes and accrued interest on property taxes	2,328,936	
Intergovernmental	1,270,504	
Interest earnings Fees and miscellaneous	287,185 9,920,203	1,434,066
		1,434,000
On the fund statements, new debt issued during the year is recorded as a source		
of funds, and principal payments on debt are recorded as a use of funds. Neithe	er	
transaction affects the statement of activities.	(0.050.400)	
New debt issued	(2,656,100)	F2 024 C0F
Principal payments on debt	56,487,785	53,831,685
Expenses reported in the statement of activities that do not require the use of		
current resources to pay are not recorded as expenditures in the fund statement	ts.	
Compensated absences	(298,857)	
Claims and judgments – excluding health and dental	(49,799)	
OPEB contributions	5,300,375	
OPEB expense	818,265	
Pension expense	(10,726,844)	
Accrued interest	(437,046)	
Prepaids	(10,930)	
Amortized charge on refundings	(1,536,415)	
Amortized debt premiums	10,060,903	3,119,652
Internal service fund profit or loss generated by customers within the primary		
government is eliminated from the statement of activities.		(1,020,157)
Total adjustments		\$ 127,909,897

3. Stewardship, Compliance, and Accountability

Excess of Expenditures over Appropriations Expenditures for Purchasing exceeded budget by \$9,680. An unanticipated increase in charges invoiced by the City of Winston-Salem resulted in excess expenditures for the year. Appropriations for Purchasing expenditures are based on historical costs, and the fourth quarter review indicated the budget was adequate; however, final costs invoiced after the end of the budget year exceeded the appropriation. Continued refinement of estimates should preclude future overages for these expenditures. Expenditures in the County Commissioners and Manager's Office exceeded budget by \$17,269. Midyear countywide salary adjustments were not covered with adequate funding for this department. A closer review of such adjustments will prevent a recurrence in the future. A residual equity transfer from the Capital Reserve fund exceeded appropriation by \$58,093.

Deficit Fund Balance of Individual Funds The Pandemic Response Fund has a deficit fund balance of \$97,089. The deficit resulted from investment losses that will be eliminated as investments mature.

4. Detailed Notes on All Funds

4a. Deposits

The County has pooled the cash resources of its funds in order to maximize investment opportunities. Each fund's portion of total cash and investments is reported as cash and cash equivalents/investments by the County's individual major funds and Internal Service Fund and in the aggregate for non-major and custodial funds. Interest earned is distributed monthly to the various funds based on each fund's proportionate equity in the cash and investments pool. For purposes of the statement of cash flows, all cash and investments of the proprietary fund are considered to be cash equivalents, since they are available on demand from the cash and investments pool.

In accordance with the County's investment policy, all the deposits of the County are either insured or collateralized by using the pooling method. Under the pooling method, which is a collateral pool, all uninsured deposits are collateralized with securities held by the State Treasurer's agent in the name of the State Treasurer. Since the State Treasurer is acting in a fiduciary capacity for the County, these deposits are considered to be held by the County's agent in the County's name. The amount of the pledged collateral is based on an approved averaging method for non-interest-bearing deposits and the actual current balance for interest-bearing deposits. Depositories using the pooling method report to the State Treasurer the adequacy of their pooled collateral covering uninsured deposits. The State Treasurer does not confirm this information with the County or with the escrow agent. Due to the inability to measure the exact amounts of collateral pledged for the County under the pooling method, the potential exists for under-collateralization, and this risk may increase in periods of high cash flows. However, the State Treasurer of North Carolina enforces strict standards of financial stability for each depository that collateralizes public deposits under the pooling method.

The State Treasurer enforces standards of minimum capitalization for all pooling method financial institutions. The County relies on the State Treasurer to monitor those financial institutions. The County analyzes the financial soundness of any other financial institution used by the County. The County complies with the provisions of G.S. 159-31 when designating official depositories and verifying that deposits are properly secured.

At June 30, 2022, the deposit portion of the County's cash and investment pool was \$13,795,440. The bank balances totaled \$16,061,455, of which \$250,000 was covered by federal depository insurance and the remainder was covered by collateral held under the pooling method. At June 30, 2022, the County's petty cash funds totaled \$20,415.

4b. Investments

The table below shows the distribution of the County's investment holdings by maturity as of June 30, 2022. The weighted average maturity of the total portfolio at June 30, 2022 is 60 days.

	Valuation Measurement Method	Reported Value	Fair Value	Less than 1 year	1 – 2 years	2 – 5 years
NCCMT Government portfolio	Fair value – level 1	\$ 386,979,571	386,979,571	386,979,571	-	-
US Treasury Securities	Fair value – level 1	29,728,473	29,701,600	27,766,680	1,934,920	-
Commercial Paper	Amortized cost	102,661,610	102,480,060	102,480,060	-	-
Agency Securities	Fair value – level 2	26,951,620	26,951,620	7,742,580	15,515,640	3,693,400
Total Portfolio		\$ 546,321,274	546,112,851	524,968,891	17,450,560	3,693,400

Valuation. Investments with less than one year to maturity at time of purchase and with no call features are priced at amortized cost. Investments reported at fair value are valued using prices and other relevant information generated by market transactions involving identical or comparable assets or groups of assets. Fair value – level 1 securities are valued using directly observable, unadjusted quoted prices in active markets for identical assets. Fair value – level 2 securities are valued using a matrix pricing technique which values the security based its relationship to benchmark quoted prices.

Interest Rate Risk. As a means of limiting its exposure to fair value losses arising from rising interest rates, the County's investment practice gives consideration to shortening maturities during periods of rising interest rates. The County manages its exposure to interest rate risk by purchasing a combination of shorter term and longer term investments and by timing cash flows from maturities so that a portion of the portfolio is maturing or coming close to maturity evenly over time as necessary to provide the cash flow and liquidity needed for operations.

Credit Risk. In accordance with the County's investment policy, the County limits investments to the provisions of G.S. 159-30 and restricts the purchase of securities to the highest possible ratings whenever particular types of securities are rated. State law and the County's investment policy limit investments in commercial paper to those issuers carrying the highest ratings issued by nationally recognized statistical rating organizations (NRSROs). As of June 30, 2022, the County's investments in the bonds of U.S. Agencies were rated AAA by Standard & Poor's and Aaa by Moody's Investors Service. The County's investment in the NC Capital Management Trust Government Portfolio carried a credit rating of AAAm by Standard & Poor's as of June 30, 2022.

Custodial Credit Risk. For an investment, the custodial credit risk is the risk that in the event of the failure of the counterparty, the County will not be able to recover the value of its investments or collateral securities that are in the possession of an outside party. The County's investment policy provides limited guidance on custodial credit risk, but management procedures are that the County shall utilize a third party custodial agent for book entry transactions, all of which shall be held in the County's name. The custodial agent shall be a trust department authorized to do trust work in North Carolina who has an account with the Federal Reserve. Certificated securities shall be in the custody of the Chief Financial Officer.

Concentration of Credit Risk. The County places no limit on the amount that may be invested in any one issuer. Five percent (5%) or more of the County's investments are in commercial paper issued by the Federal Home Loan Mortgage Corporation (6.0%), Barclays Capital Inc. (6.2%), Toronto Dominion Bank (6.2%), JP Morgan Securities (6.3%), Lloyds Bank Corp (6.3%), Societe General (6.3%), Toyota Motor Credit (6.3%), and United States Treasuries (18.6%).

Other Post-Employment Benefits Trust

At June 30, 2022, the Healthcare Plan had \$36,960,213 invested in a Local Government Other Post-Employment Benefits (OPEB) Trust established pursuant to G.S. 159-30.1. The OPEB Trust is deposited with the State Treasurer and may be invested in public equities and both long-term and short-term fixed income obligations as determined by the State Treasurer pursuant to the General Statutes. At year-end, the OPEB Trust was invested as follows: State Treasurer's Short Term Investment Fund (STIF), 11.47%; State Treasurer's Bond Index Fund (BIF), 25.66%; and, BlackRock's MSCI ACWI EQ Index Non-Lendable Class B Fund, 62.87% (the equities were split with 60.68% in domestic securities and 39.32% in international securities).

Valuation: North Carolina Department of State Treasurer OPEB Trust investments are measured using the market approach: using prices and other relevant information generated by market transactions involving identical or comparable assets or a group of assets. Ownership interest of the STIF is determined on a fair market valuation basis as of fiscal year end in accordance with the STIF operating procedures. STIF investments are valued by the custodian using Level 2 inputs which in this case involves inputs other than quoted prices included within Level 1 that are either directly or indirectly observable for the asset or liability. The STIF is valued at \$1 per share at June 30, 2022. Under the authority of G.S. 147-69.3, no unrealized gains or losses of the STIF are distributed to participants of the fund. Ownership of the BIF is determined monthly at fair value using the same Level 2 inputs as the STIF and is based upon units of participation. Units of participation are calculated monthly based upon inflows and outflows as well as allocations of net earnings. The BIF was valued at \$1 per unit at June 30, 2022. The BlackRock's MSCI ACWI EQ Index Non-Lendable Class B fund, authorized under G.S. 147-69.2(b)(8), is a common trust fund considered to be commingled in nature. The Fund's fair value is the number of shares times the net asset value as determined by a third party. At June 30, 2022 the fair value of the funds was \$27.230307 per share. Fair value for this Blackrock fund is determined using Level 1 inputs which are directly observable, quoted prices (unadjusted) in active markets for identical assets or liabilities.

Interest Rate Risk: The County does not have a formal investment interest rate policy that manages its exposure to fair value losses arising from increasing interest rates for the Healthcare Plan Fund. The State Treasurer's STIF had a weighted average maturity of 0.9 years at June 30, 2022. The State Treasurer's BIF had a weighted average maturity of 8.75 years at June 30, 2022.

Credit Risk: The County does not have a formal investment policy regarding credit risk for the Healthcare Plan Fund. The STIF is unrated and authorized under NC General Statute 147-69.1. The State Treasurer's STIF is invested in highly liquid fixed income securities consisting primarily of short to intermediate term treasuries, agencies, and money market instruments. The BIF is unrated and authorized under NC General Statute 147-69.1 and 147-69.2. The State Treasurer's BIF is invested in high quality debt securities eligible under NC General Statute 147-69.2(b)(1)-(6).

4c. Property tax – Use-value Assessment on Certain Lands

In accordance with the general statutes, agriculture, horticulture, and forestland may be taxed by the County at the present-use value as opposed to market value. When the property loses its eligibility for use-value taxation, the property tax is recomputed at market value for the current year and the three preceding fiscal years, along with the accrued interest from the original due date. This tax is immediately due and payable. The following are property taxes that could become due if present use-value eligibility is lost. These amounts have not been recorded in the financial statements.

Year Levied	Tax	Interest	Total
2019	\$ 2,305,092	754,918	3,060,010
2020	2,400,673	570,160	2,970,833
2021	2,368,813	349,400	2,718,213
2022	2,159,490	124,171	2,283,661
Totals	\$ 9,234,068	1,798,649	11,032,717

4d. Receivables

Receivables at June 30, 2022 for the County's individual major funds and nonmajor governmental funds in the aggregate are net of applicable allowances for uncollectible accounts as follows:

	Gross	Allowance for	Net
Description	Receivable	Uncollectible Accounts	Receivable
Property taxes			
General fund	\$ 4,616,724	(2,855,766)	1,760,958
Nonmajor governmental funds	172,052	(106,426)	65,626
Occupancy taxes – General fund	88,844	-	88,844
Other taxes – General fund	80,248	-	80,248
Accounts			
General fund	45,289,676	(33,184,472)	12,105,204
County Facilities fund	115,375	-	115,375
Accrued interest			
General fund	46,855	-	46,855
County Facilities fund	72,038	-	72,038
Education Facilities fund	6,827	-	6,827
Pandemic Response fund	29,222	-	29,222
Nonmajor governmental funds	8,347	-	8,347
Total receivables	\$50,526,208	(36,146,664)	14,379,544

Governmental funds report deferred inflows in connection with receivables for revenues that are not considered to be available to liquidate liabilities of the current period. Governmental funds also report a liability in connection with resources that have been received, but not yet earned. At June 30, 2022, the components of *unavailable* and *unearned revenue* were as follows:

Governmental Funds:	_	Unavailable Revenue	Unearned Revenue
Delinquent property taxes receivable:	General fund	\$ 1,760,958	-
	Nonmajor funds	65,626	-
Intergovernmental and private grants:	General fund	690,511	1,872,457
	Pandemic Response fund	-	68,980,886
	County Facilities Capital Projects fund	-	12,765,909
	Nonmajor funds	11,923	759,222
Fees and other revenue:	General fund	10,460,941	245,507
	County Facilities fund	27,332	-
Investment earnings:	General fund	204,845	-
	Pandemic Response fund	59,023	-
Total unavailable and unearned reven	ue for governmental funds	\$ 13,281,159	\$ 84,623,981

Total unearned revenue for governmental activities

\$ 84,625,262

4e. Lease Receivable

The County has entered into a number of agreements for the lease of County property at the Smith Reynolds Airport, downtown parking facilities, and tower sites. Lease terms range from 1 to 36 years. The lease receivable is measured as the present value of the future minimum lease payments expected to be received during the lease term. For the fiscal year ending June 30, 2022, the County recognized \$710,367 of lease revenue and \$118,002 of interest revenue under these leases.

Regulated Leases

The County has entered into certain aeronautical leases with air carriers and other aeronautical users that are regulated by the United States Department of Transportation and the Federal Aviation Administration (collectively referred to as "regulators"). Regulators define aeronautical use of an airport as any activity that involves, makes possible, is required for the safety of, or is otherwise directly related to, the operation of an aircraft. Aeronautical use includes services provided by air carriers related directly or substantially to the movement of passengers, baggage, mail, and cargo on the airport. Because of the cost-recovery nature, and in some cases, revenue-sharing provisions, regulated leases are not included as part of lease receivables. During the fiscal year, the County recognized lease revenue of \$2,269,123 from regulated leases which consisted of fixed payments in accordance with the terms of each lease.

Future minimum lease receipts as of June 30, 2022 are as follows:

Year Ending June 30	Amount
2023	\$ 1,825,892
2024	1,173,396
2025	1,173,396
2026	1,173,396
2027	1,173,396
2028-2032	5,866,980
2033-2037	5,866,980
2038-2041	4,302,452
Total	\$ 22,555,888

4f. Capital Assets

Capital asset activity for the year ended June 30, 2022, was as follows:

	Beginning			Ending
	Balances	Increases	Decreases	Balances
Governmental activities:				
Capital assets not being depreciated:				
Land	\$ 19,474,531	1,873,905	(17,420)	21,331,016
Art collections	626,888	180,000		806,888
Construction-in-progress	21,538,354	63,704,138	(1,688,235)	83,554,257
Total capital assets not being depreciated	41,639,773	65,758,043	(1,705,655)	105,692,161
Capital assets being depreciated:				
Buildings	282,008,070	1,871,658	(506,832)	283,372,896
Improvements other than buildings	50,252,300	387,811	(8,517)	50,631,594
Equipment	42,041,506	1,445,565	(1,220,137)	42,266,934
Vehicles	19,679,579	1,718,534	(309,747)	21,088,366
Software	5,204,497	63,400	(74,780)	5,193,117
Leased building		496,745		496,745
Leased equipment		224,165		224,165
Leased other assets		884,639		884,639
Total capital assets being depreciated	399,185,952	7,092,517	(2,120,013)	404,158,456
Less accumulated depreciation for:				
Buildings	115,667,578	6,964,554	(480,134)	122,151,998
Improvements other than buildings	18,584,727	2,177,370	(8,517)	20,753,580
Equipment	37,112,205	1,593,449	(1,142,155)	37,563,499
Vehicles	15,707,188	1,644,678	(264,905)	17,086,961
Software	5,070,332	57,709	(74,780)	5,053,261
Less accumulated amortization for:				
Leased assets		304,376		304,376
Total accumulated depreciation and amortization	192,142,030	12,742,136	(1,970,491)	202,913,675
Total capital assets being depreciated, net	207,043,922	(5,649,619)	(149,522)	201,244,781
Capital assets, net	\$248,683,695	60,108,424	(1,855,177)	306,936,942

Depreciation expense charged to functions for the year ended June 30, 2022, was as follows:

Function	Depreciation/ Amortization Expense		
General government	\$	3,143,149	
Public safety		5,111,708	
Environmental protection		63,675	
Human services		641,077	
Culture and recreation		2,597,516	
Community and economic development		1,164,351	
Education		20,660	
Total	\$	12,742,136	

Construction Commitments

Active construction projects as of June 30, 2022 include: Courthouse facility, Kaleideum museum, renovation and improvements to the Z. Smith Reynolds Airport, public health facility roof replacement, various park maintenance and clubhouse design projects, business park infrastructure development, chiller replacement at the social services facility, design and land acquisition costs for Belews Lake Park, and various maintenance and repair projects to County facilities. At June 30, 2022, commitments with contractors on these projects are as follows:

Project	Spent-to-Date	Remaining Commitment
Courthouse facility	\$ 51,664,756	41,657,786
Kaleideum Museum	9,620,113	20,735,588
Smith Reynolds Airport	8,800,347	13,303,485
Public Health roof replacement	207,297	681,703
Park maintenance and clubhouse design	331,548	160,702
Tanglewood Business Park	-	419,262
Department of Social Services chiller replacement	86,257	180,276
Miscellaneous capital maintenance	6,296	227,333
Belews Lake park	130,535	8,300
Totals	\$ 70,847,149	77,374,435

4g. Interfund Receivables, Payables, and Transfers

Certain special revenue funds account for revenues that are used to reimburse eligible expenditures in the General Fund. Accrual of these revenues at year-end results in interfund receivables and payables at June 30. Amounts advanced from the cash and investment pool are also included in due to and due from other funds. At June 30, 2022, interfund receivables and payables are as follows:

Payable Fund	Receivable Fund - General Fund		
Nonmajor governmental funds: 2020 Housing Fund – advance from cash and investment pool	\$	10,272	
Total	\$	10,272	

The following is a summary of interfund transfers for the year ended June 30, 2022:

	Transfers out:						
Transfers in:	General Fund	Capital Reserve Fund	Pandemic Response Fund	Nonmajor Governmental Funds	Total		
General Fund	\$		6,064,715	3,690,182	9,754,897		
County Facilities Fund	18,085,609				18,085,609		
Education Facilities Fund	1,735,000				1,735,000		
Capital Reserve Fund	37,383,166				37,383,166		
Debt Service Fund		76,755,875		3,648,510	80,404,385		
Nonmajor governmental funds	47,950				47,950		
Totals	\$ 57,251,725	76,755,875	6,064,715	7,338,692	147,411,007		

The General Fund transferred \$37,383,166 to the Capital Reserve Fund for the accumulation of reserves for future debt service and capital projects. Transfers of \$3,690,182 to the General Fund from nonmajor governmental funds included \$3,391,364 from the Fire Tax Districts special revenue fund to support the County fire department and \$298,818 from the Law Enforcement Equitable Distribution special revenue fund for law enforcement programs. The Debt Service Fund received \$76,755,875 from the Capital Reserve Fund and \$3,648,510 in lottery proceeds from the Public School Building Capital fund for the payment of current year debt service.

4h. Payables

Payables at June 30, 2022, were as follows:

Description	General Fund	County Facilities Fund	Pandemic Response Fund	Nonmajor Governmental Funds	Total
Vendors	\$ 6,226,913	17,653,514	179,295	159,409	24,219,131
Salaries and benefits	5,383,163				5,383,163
Totals	\$ 11,610,076	17,653,514	179,295	159,409	29,602,294

4i. Long-term obligations

Long-term obligation activity

Changes in long-term obligations during the year ended June 30, 2022, were as follows:

	Balance June 30, 2021	Additions	Reductions	Balance June 30, 2022	Due Within One Year
Governmental activities:					
Compensated absences	\$ 8,735,721	11,348,444	11,049,587	9,034,578	6,412,547
Net pension liability (LGERS)	49,165,696		28,043,018	21,122,678	
Pension liability (LEOSSA)	12,302,647	1,525,332	1,031,286	12,796,693	
General obligation bonds	601,330,000		43,830,000	557,500,000	43,885,000
Unamortized premiums	47,760,074		8,075,953	39,684,121	
Limited obligation bonds	127,755,000		7,480,000	120,275,000	7,370,000
Unamortized premiums	21,100,848		1,984,950	19,115,898	
Installment purchase obligations	11,270,000		4,660,000	6,610,000	4,720,000
Other long-term borrowing	3,646,099	1,050,551	223,650	4,473,000	248,500
Lease liabilities	1,605,549		294,135	1,311,414	308,190
Net OPEB liability	27,597,749	6,393,229		33,990,978	
Claims and judgments	4,508,537	24,304,536	25,170,916	3,642,157	3,642,157
Total general long-term obligations	\$ 916,777,920	44,622,092	131,843,495	829,556,517	66,586,394

Compensated absences, pension liabilities, the net other postemployment benefit obligation, and general liability claims and judgments are liquidated in the General Fund. Health and dental claims are paid from the Employee Health Benefits internal service fund.

Arbitrage In accordance with Section 148 of the Internal Revenue Code of 1986, as amended, and Sections 1.103-13 to 1.103-15 of the related Treasury Regulations, the County must rebate to the federal government "arbitrage profits" earned on governmental bonds issued after August 31, 1986. Arbitrage profits are the excess of the amount earned on investments over the interest paid on the borrowings. At June 30, 2022, the County had no liability for arbitrage.

General Obligation Bonds The County issues general obligation bonds to provide funds for the acquisition and construction of major capital facilities for governmental activities. All general obligation bonds are backed by the full faith, credit and taxing power of the County, and principal and interest requirements were appropriated in the Debt Service Fund for the year ending June 30, 2022. All future principal and interest requirements will be appropriated in the General Fund.

At June 30, 2022, the County has \$3,181,187 bond refunding charges from prior refunding issues. These charges are reported as a deferred outflow of resources on the Statement of Net Position.

The American Recovery and Reinvestment Act of 2009 (the "Recovery Act") authorizes the County to issue taxable bonds known as "Qualified School Construction Bonds" to finance construction, rehabilitation or repair of public school facilities or for the acquisition of land on which a public school facility is to be constructed. Under the Act, the County may elect to receive a subsidy payment from the United States Treasury in an amount calculated as provided in the Recovery Act. The County has designated its 2010D Bonds as "Qualified School Construction Bonds" for purposes of the Recovery Act and expects to receive such subsidy payments from the federal government. The County received \$1,197,686, or 91.0% of the interest paid on the 2010D Bonds, in such federal subsidy during the year ended June 30, 2022, and if the new federal sequester rate remains unchanged, expects to receive \$5,158,016 in such subsidies over the remaining life of the bonds. Such cash subsidy payments are not pledged to the repayment of the 2010D Bonds, but are expected to be a source of payment of debt service on the bonds. Such cash subsidy

payments do not constitute a full faith and credit guarantee of the federal government, but are required to be paid by the United States Treasury under the Recovery Act. If such cash subsidy payments from the United States Treasury are reduced or eliminated as a result of the change in the law, the 2010D Bonds are subject to extraordinary optional redemption.

A summary of outstanding general obligation bonds follows:

Purpose of Issue	Date of Issue	Final Maturity	Effective Interest Rate	Amount Issued	Principal Outstanding June 30, 2022
Governmental Activities					
School Building	09-02-2010	04-01-2027	4.9860	26,405,000	26,405,000
Community College	01-09-2013	05-01-2032	2.4014	5,000,000	2,975,000
Library	11-05-2014	05-01-2033	2.4617	34,000,000	25,600,000
Public Improvement	01-08-2013	05-01-2032	2.2334	13,750,000	8,575,000
	11-04-2014	05-01-2033	2.4455	13,550,000	10,050,000
	03-14-2017	03-01-2037	2.8348	20,535,000	15,360,000
	03-15-2017	03-01-2037	3.1155	102,610,000	88,760,000
	03-20-2019	03-01-2039	2.7236	21,375,000	18,165,000
	03-21-2019	03-01-2039	2.7459	98,415,000	83,640,000
	04-28-2021	03-01-2041	1.5584	13,065,000	12,410,000
	04-29-2021	03-01-2041	1.5255	115,975,000	110,175,000
Refunding	09-02-2010	07-01-2023	2.0350	50,295,000	10,670,000
	01-09-2013	07-01-2026	1.7692	35,090,000	16,485,000
	01-28-2015	12-01-2028	1.8425	72,245,000	54,415,000
	04-01-2020	04-01-2030	1.1763	66,810,000	57,800,000
	04-29-2021	03-01-2027	0.3996	19,850,000	16,015,000
Totals				\$ 708,970,000	557,500,000

Of the \$502,520,000 public improvement and public improvement refunding bonds outstanding, \$45,710,532 funded County facilities and capital projects, \$387,555,471 funded School facilities, and \$69,253,997 funded Community College facilities.

June 30	Principal	Interest	Total
2023	\$ 43,885,000	21,062,237	64,947,237
2024	44,075,000	18,980,887	63,055,887
2025	45,440,000	16,842,137	62,282,137
2026	46,130,000	14,645,179	60,775,179
2027	46,025,000	12,704,425	58,729,425
2028 - 2032	183,410,000	38,707,638	222,117,638
2033 - 2037	110,785,000	13,543,094	124,328,094
2038 - 2042	37,750,000	1,880,844	39,630,844
Totals	\$ 557,500,000	138,366,440	695,866,440

There are \$127,340,000 in authorized but unissued general obligation bonds at June 30, 2022.

Annual debt service requirements to maturity for general obligation bonds are as follows:

Conduit Debt Obligations Forsyth County Industrial Facility and Pollution Control Financing Authority has issued industrial revenue bonds to provide financial assistance to private businesses for economic development purposes. These bonds are secured by the properties financed as well as by letters of credit and are payable solely from payments received from the private businesses involved. Ownership of the acquired facilities is in the name of the private business served by the bond issuance. Neither the County, the Authority, the State, nor any political subdivision thereof is obligated in any manner for the repayment of the bonds. Accordingly, the bonds are not reported as liabilities in the accompanying financial statements. As of June 30, 2022, there was one series of industrial revenue bonds outstanding, with a principal amount payable of \$3,408,677.

Limited Obligation Bonds The County issues limited obligation bonds through the Forsyth County Financing Corporation ("the Corporation") to provide for the acquisition, construction, and equipping of capital facilities. The County has contractual obligations to the Corporation with terms that require annual interest and principal payments. These installment financings are non-general obligation financings and County facilities are pledged as collateral for the debt until the debt is retired. No deficiency judgment may be rendered against the County for amounts owed and the taxing power of the County may not be pledged directly or indirectly to

collateralize amounts due pursuant to these contracts. Principal and interest requirements for limited obligation bonds are provided by a General Fund appropriation in the year in which they are due.

A summary of outstanding limited obligation bonds follows:

Purpose of Issue	Principal Outstanding June 30, 2022
Governmental Activities	
Issued \$100,480,000 on June 29, 2021 to finance the construction of a new	
courthouse facility and new children's museum and the refunding of the PNC Bank	
installment financing and Series 2009 limited obligation bonds; collateralized by the	
courthouse facility; interest varies from 2.00% to 5.00%; final maturity 04-01-2041	\$ 100,480,000
Issued \$26,460,000 of taxable bonds on June 29, 2021 to finance construction and	
renovation projects at the airport and advance refund a majority of the Series 2012	
limited obligation bonds; collateralized by the courthouse facility; interest varies	
from 0.179% to 1.585%; final maturity 04-01-2028	19,795,000
Total	\$ 120,275,000

Debt service requirements to maturity for limited obligation bonds are as follows:

Year Ending June 30	Principal	Interest	Total
2023	\$ 7,370,000	4,139,010	11,509,010
2024	7,305,000	4,116,974	11,421,974
2025	7,170,000	4,076,066	11,246,066
2026	7,110,000	3,836,986	10,946,986
2027	7,040,000	3,595,471	10,635,471
2028 – 2032	32,990,784	13,193,435	46,184,219
2033 – 2037	28,859,216	5,816,961	34,676,177
2038 – 2042	22,430,000	1,681,800	24,111,800
Total	\$ 120,275,000	40,456,702	160,731,702

Installment Purchases As authorized by State law, the County has entered into direct borrowing installment financing agreements secured by a deed of trust on County property as follows:

Purpose of Issue	Date of Issue	Final Maturity	Interest Rate	Amount Issued	Principal Outstanding June 30, 2022
Governmental Activities					
Refunding	01-22-2014	02-01-2026	2.47 %	\$ 8,230,000	2,550,000
Refunding	10-01-2015	10-01-2022	1.90	29,720,000	4,060,000
Totals		·		\$ 37,950,000	6,610,000

Annual maturities are as follows:

Year Ending June 30	Principal		Interest	Total
2023	\$	4,720,000	101,555	4,821,555
2024		645,000	46,683	691,683
2025		630,000	30,752	660,752
2026		615,000	15,191	630,191
Total	\$	6,610,000	194,180	6,804,180

Other long-term borrowing. On December 20, 2019, the County entered a \$4,473,000 unsecured direct installment financing draw program with the State of North Carolina for the purpose of constructing and equipping a sanitary sewer project to serve the western area of the county. The project was completed on April 19, 2021 at a total cost to the County of \$5.1 million. The County was reimbursed on a periodic basis from the draw program for actual cost. On November 10, 2021, the County amended the

original promissory note to receive an additional 10 percent, \$447,300, which was allowable under the original loan terms to finance a portion of the project amount that exceeded the original loan amount. The final draw down for \$1,051,551 was received during the fiscal year ending June 30, 2022.

As authorized by State law, the County has entered into an unsecured direct borrowing financing agreement as follows:

Purpose of Issue	Principal Outstanding June 30, 2022
Governmental Activities	
Issued \$4,473,300 on December 20, 2019 to finance sanitary sewer project; interest rate 1.91%; Issue amount increased to \$4,920,300 on November 10, 2021; final	
maturity 05-01-2040	\$ 4,473,000
Total	\$ 4,473,000

Debt service requirements to maturity for other long-term borrowing are as follows:

Year Ending June 30	Principal	Interest	Total
2023	\$ 248,500	100,520	349,020
2024	248,500	80,688	329,188
2025	248,500	75,942	324,442
2026	248,500	71,195	319,695
2027	248,500	66,449	314,949
2028 - 2032	1,242,500	261,049	1,503,549
2033 - 2037	1,242,500	142,391	1,384,891
2038 - 2042	745,500	28,478	773,978
Total	\$ 4,473,000	826,712	5,299,712

Principal and interest requirements for other long-term borrowing are provided by a General Fund appropriation in the year in which they are due.

Legal Debt Limit. As of June 30, 2022, the County's legal debt limit was \$3,445,097,187, computed at 8% of the total appraised property valuation of \$43,063,714,841. With \$597,184,121 in County, School, and Community College general obligation bonds outstanding at June 30, 2022 and \$150,473,898 committed under limited obligation bonds, installment purchase and other long-term borrowing, the County could issue additional bonds up to \$2,697,439,168 if authorized.

Debt Related to Capital Activities. Of the total governmental activities debt, \$223,740,549 relates to assets to which the County holds title. Unspent restricted investments related to this debt is \$111,195,433.

Leases. The County has entered into agreements to lease certain equipment, office space and tower sites. The lease agreements qualify as other than short-term leases under GASB 87 and, therefore, have been recorded at the present value of the future minimum lease payments as of the date of their inception. As a result of these leases, the County has recorded a right to use asset with a net book value of \$1,301,173 at June 30, 2022.

The minimum future lease obligations and the net present value of these minimum lease payments as of June 30, 2022, were as follows:

Year Ending June 30	Principal		Interest	Total
2023	\$	308,190	17,243	325,433
2024		265,277	14,337	279,614
2025		104,456	12,245	116,701
2026		68,141	11,025	79,166
2027		71,341	9,822	81,163
2028-2032		417,724	28,711	446,435
2033		76,285	1,180	77,465
Total	\$	1,311,414	94,563	1,405,977

4j. Fund Balances

The following are details of the governmental funds fund balances as of June 30, 2022:

	General Fund	County Facilities Fund	Education Facilities Fund	Pandemic Response Fund	Non- major Funds	Total Governmental Funds
Nonspendable – prepaid items	\$ 122,250					122,250
Restricted:						
State statute reserve	43,821,055	5,989,687	939,176	751,548	1,118,056	52,619,522
Encumbrance reserve	3,752,495	78,789,438		91,228	114,224	82,747,385
Total Stabilization by State Statute	47,573,550	84,779,125	939,176	842,776	1,232,280	135,366,907
Register of Deeds	1,980,160					1,980,160
Public Safety	123,338				3,922,277	4,045,615
Human Services	3,371,408				299,668	3,671,076
Environmental Protection	27,990					27,990
Capital Projects		26,165,580	121,467,419			157,529,443
Community & Economic Development	1,774,004				359,625	2,133,629
Total Restricted	54,850,450	110,944,705	122,406,595	842,776	5,813,850	294,858,376
Committed:						
Education Debt Leveling Plans	11,638,518					11,638,518
Library Debt Leveling Plan	1,804,477					1,804,477
Public Improvement Debt Leveling Plan	10,952,807					10,952,807
Courthouse Debt Leveling Plan	13,231,909					13,231,909
Culture and Recreation - Library	40,000					40,000
Law Enforcement Separation Allowance	e 2,548,277					2,548,277
Community & Economic Development	1,082,811					1,082,811
General Government	1,288,077					1,288,077
Intergovernmental - Education	1,925,699					1,925,699
Capital Projects		29,850,673	5,381,822			35,232,495
Total Committed	44,512,575	29,850,673	5,381,822			79,745,070
Assigned:						
Subsequent Year Budget	13,901,975					13,901,975
Special Appropriations	10,000					10,000
Management Special Projects	22,185,760					22,185,760
Total Assigned	36,097,735					36,097,735
Unassigned	74,559,812			(939,865)		73,619,947
Total Fund Balances	\$ 210,142,822	140,795,378	127,788,417	(97,089)	5,813,850	484,443,378

Subsequent Years Budget Appropriation. The following schedule provides information on the portion of restricted and committed fund balance that has been appropriated in the general fund budget for the fiscal year ending June 30, 2023:

	Subsequent Year's Budget Appropriation	Unappropriated Fund Balance	Total
Restricted:			
Register of Deeds	\$ 45,659	1,934,501	1,980,160
Public Safety	104,438	18,900	123,338
Human Services	1,264,400	2,107,008	3,371,408
Committed:			
Education debt leveling	\$ 891,917	10,746,601	11,638,518
Court facility debt leveling	2,137,383	11,094,526	13,231,909

5. Other Information

5a. Pension Costs

North Carolina Local Governmental Employees' Retirement System

Plan Description. Forsyth County is a participating employer in the statewide Local Governmental Employees' Retirement System (LGERS), a cost-sharing multiple-employer defined benefit pension plan administered by the State of North Carolina. LGERS provides retirement and disability benefits to plan members and beneficiaries. Article 3 of G. S. Chapter 128 assigns the authority to establish and amend benefit provisions to the North Carolina General Assembly. Management of the plan is vested in the LGERS Board of Trustees, which consists of 13 members – nine appointed by the Governor, one appointed by the state Senate, one appointed by the state House of Representatives, and the State Treasurer and State Superintendent, who serve as ex-officio members. The Local Governmental Employees' Retirement System is included in the Annual Comprehensive Financial Report (ACFR) for the State of North Carolina. The State's ACFR includes financial statements and required supplementary information for LGERS. That report may be obtained by writing to the Office of the State Controller, 1410 Mail Service Center, Raleigh, North Carolina 27699-1410, visiting their website at www.osc.nc.gov, or calling (919) 981-5454.

Benefits Provided. LGERS provides retirement and survivor benefits. Retirement benefits are determined as 1.85% of the member's average final compensation times the member's years of creditable service. A member's average final compensation is calculated as the average of a member's four highest consecutive years of compensation. Plan members are eligible to retire with full retirement benefits at age 65 with five years of creditable service, at age 60 with 25 years of creditable service, or at any age with 30 years of creditable service. Plan members are eligible to retire with partial retirement benefits at age 50 with 20 years of creditable service or at age 60 with five years of creditable service (age 55 for firefighters). Survivor benefits are available to eligible beneficiaries of members who die while in active service or within 180 days of their last day of service and who have either completed 20 years of creditable service regardless of age (15 years of creditable service for firefighters and rescue squad members who are killed in the line of duty) or have completed five years of service and have reached age 60. Eligible beneficiaries may elect to receive a monthly survivor's alternate benefit for life or a return of the member's contributions. The plan does not provide for automatic post-retirement benefit increases. Increases are contingent upon actuarial gains of the plan.

LGERS plan members who are law enforcement officers (LEO) are eligible to retire with full retirement benefits at age 55 with five years of creditable service as an officer, or at any age with 30 years of creditable service. LEO plan members are eligible to retire with partial retirement benefits at age 50 with 15 years of creditable service as an officer. Survivor benefits are available to eligible beneficiaries of LEO members who die while in active service or within 180 days of their last day of service and who also have either completed 20 years of creditable service regardless of age, or have completed 15 years of service as a LEO and have reached age 50, or have completed five years of creditable service as a LEO and have reached age 55, or have completed 15 years of creditable service as a LEO if killed in the line of duty. Eligible beneficiaries may elect to receive a monthly survivor's alternate benefit for life or a return of the member's contributions.

Funding Policy. Contribution provisions are established by General Statute 128-30 and may be amended only by the North Carolina General Assembly. Plan members are required to contribute 6.0% of their annual covered salary. The County is required to contribute at an actuarially determined rate. The current rate for employees not engaged in law enforcement and for law enforcement officers is 11.35% and 12.04%, respectively, of annual covered payroll. The County's contribution to LGERS for the year ended June 30, 2022 was \$11,915,695. The contribution made by the County equaled the required contribution for the year.

County employees who have terminated service as a contributing member of LGERS may file an application for a refund of their contributions. By state law, refunds to members with at least five years of service include 4% interest. State law requires a 60-day waiting period after service termination before the refund may be paid. The acceptance of a refund payment cancels the individual's right to employer contributions or any other benefit provided by LGERS.

Pension Liabilities, Pension Expense, and Deferred Outflows of Resources and Deferred Inflows of Resources Related to Local Governmental Employees' Retirement System (LGERS) Pension

At June 30, 2022, the County reported a liability of \$21,122,678 for its proportionate share of the net pension liability. The net pension liability was measured as of June 30, 2021. The total pension liability used to calculate the net pension liability was determined by an actuarial valuation as of December 31, 2020. The total pension liability was then rolled forward to the measurement date of June 30, 2021 utilizing update procedures incorporating the actuarial assumptions. The County's proportion of the net pension liability was based on a projection of the County's long-term share of future payroll covered by the pension plan, relative to the projected future payroll covered by the pension plan of all participating LGERS employers, actuarially determined. At June 30, 2022, the County's proportion was 1.377% (measured as of June 30, 2021), which was an increase of .001% from its proportion measured as of June 30, 2021 (measured as of June 30, 2020).

For the year ended June 30, 2022, the County recognized pension expense of \$9,215,765. At June 30, 2022, the County reported deferred outflows of resources and deferred inflows of resources related to pensions from the following sources:

	 ferred Outflows of Resources	Deferred Inflows of Resources
Differences between expected and actual experience	\$ 6,719,883	-
Changes of assumptions	13,270,437	-
Net difference between projected and actual earnings		
on pension plan investments	-	30,177,961
Changes in proportion and differences between employer		
contributions and proportionate share of contributions	160,925	338,473
Employer contributions subsequent to the measurement date	11,915,695	-
Totals	\$ 32,066,940	30,516,434

The amount reported as deferred outflows of resources related to pensions resulting from contributions subsequent to the measurement date will be recognized as a decrease of the net pension liability in the subsequent fiscal year. Other amounts reported as deferred outflows and deferred inflows of resources related to LGERS pension benefits will be recognized in pension expense as follows:

Year ending June 30,	
2023	\$ 1,930,944
2024	(704,803)
2025	(2,356,696)
2026	(9,234,634)
Total	\$ (10,365,189)

Actuarial Assumptions. The total pension liability in the December 31, 2020 actuarial valuation was determined using the following actuarial assumptions, applied to all periods included in the measurement:

Inflation 2.50 percent

Salary increases 3.25 to 8.25 percent, including inflation and productivity factor

Investment rate of return 6.50 percent, net of pension plan investment expense, including inflation

The plan currently uses mortality tables that vary by age, gender, employee group (i.e. general, law enforcement officer) and health status (i.e. disabled and healthy). The current mortality rates are based on published tables and based on studies that cover significant portions of the U.S. population. The healthy mortality rates also contain a provision to reflect future mortality improvements.

The actuarial assumptions used in the December 31, 2020 valuation were based on the results of an actuarial experience review for the period January 1, 2015 through December 31, 2019. Future ad hoc cost of living adjustment amounts are not considered to be substantively automatic and are therefore not included in the measurement.

The projected long-term investment returns and inflation assumptions are developed through review of current and historical capital markets data, sell-side investment research, consultant whitepapers, and historical performance of investment strategies. Fixed income return projections reflect current yields across the U.S. Treasury yield curve and market expectations of forward yields projected and interpolated for multiple tenors and over multiple year horizons. Global public equity return projections are established through analysis of the equity risk premium and the fixed income return projections. Other asset categories and strategies' return projections reflect the foregoing and historical data analysis. These projections are combined to produce the long-term expected rate of return by weighting the expected future real rates of return by the target asset allocation percentage and by adding expected inflation. The target allocation and best estimates of arithmetic real rates of return for each major asset class as of June 30, 2021 (measurement date) are summarized in the following table:

Asset Class	Target Allocation	Long-term Expected Real Real Rate of Return
Fixed income	29.0 %	1.4 %
Global equity	42.0	5.3
Real estate	8.0	4.3
Alternatives	8.0	8.9
Credit	7.0	6.0
Inflation protection	6.0	4.0
Total	100.0 %	

The information above is based on 30-year expectations developed with the consulting actuary for the 2016 asset, liability and investment policy study for the North Carolina Retirement Systems, including LGERS. The long-term nominal rates of return underlying the real rates of return are arithmetic annualized figures. The real rates of return are calculated from nominal rates by multiplicatively subtracting a long-term inflation assumption of 3.05%. All rates of return and inflation are annualized.

Discount rate. The discount rate used to measure the total pension liability was 6.5%. The projection of cash flows used to determine the discount rate assumed that contributions from plan members will be made at the current contribution rate and that contributions from employers will be made at statutorily required rates, actuarially determined. Based on these assumptions, the pension plan's fiduciary net position was projected to be available to make all projected future benefit payments of the current plan members. Therefore, the long-term expected rate of return on pension plan investments was applied to all periods of projected benefit payments to determine the total pension liability.

Sensitivity of the County's proportionate share of the net pension liability to changes in the discount rate. The following presents the County's proportionate share of the net pension liability calculated using the discount rate of 6.50 percent, as well as what the County's proportionate share of the net pension asset or net pension liability would be if it were calculated using a discount rate that is 1-percentage-point lower (5.50 percent) or 1-percentage-point higher (7.50 percent) than the current rate:

		1% Decrease (5.50%)	Discount Rate (6.50%)	1% Increase (7.50%)
County's proportionate share of	'			
the net pension liability (asset)	\$	81,996,477	21,122,678	(28,972,922)

Pension plan fiduciary net position. Detailed information about the pension plan's fiduciary net position is available in the separately issued Annual Comprehensive Financial Report for the State of North Carolina.

Law Enforcement Officers' Special Separation Allowance

Plan Description. Forsyth County administers a public employee retirement plan (the Separation Allowance), a single-employer defined benefit pension plan that provides retirement benefits to the County's qualified sworn law enforcement officers under the age of 62 who have completed at least 30 years of creditable service or have attained 55 years of age and have completed five or more years of creditable service. Article 12D of G.S. Chapter 143 assigns the authority to establish and amend benefit provisions to the North Carolina General Assembly.

All full-time County law enforcement officers are covered by the Separation Allowance. At December 31, 2020, the Separation Allowance's membership consisted of:

Total	287
Active plan members	247
Retirees currently receiving benefits	40

Benefits Provided. The Separation Allowance is equal to .85% of the annual equivalent of the base rate of compensation most recently applicable to the officer for each year of creditable service. The retirement benefits are not subject to any increases in salary or retirement allowances that may be authorized by the General Assembly.

Funding Policy. The County is required by Article 12D of G.S. Chapter 143 to provide these retirement benefits and has chosen to fund the amounts necessary to cover the benefits earned on a pay-as-you-go basis through appropriations in the General Fund. There are no contributions made by employees. The County's obligation to contribute to this plan is established and may be amended by the North Carolina General Assembly. For the fiscal year ended June 30, 2022, the County's required and actual benefits paid were \$725,915.

The Separation Allowance has no assets accumulated in a trust that meets the criteria which are outlined in GASB Statement 73.

Basis of Accounting. Pension expenditures are made from the General Fund, which is maintained on the modified accrual basis of accounting. Benefits are recognized when due and payable in accordance with the terms of the plan.

Pension Liabilities, Pension Expense, and Deferred Outflows of Resources and Deferred Inflows of Resources Related to Law Enforcement Officers' Special Separation Allowance (LEOSSA) Pension

At June 30, 2022, the County reported a total pension liability of \$12,796,693. The total pension liability was measured as of December 31, 2021 based on an actuarial valuation as of December 31, 2020. The total pension liability was then rolled forward to the measurement date of December 31, 2021 utilizing update procedures incorporating the actuarial assumptions.

For the year ended June 30, 2022, the County recognized pension expense of \$1,851,110. Benefit payments and administrative costs paid during the current fiscal year, but before the measurement date totaled \$394,971.

At June 30, 2022, the County reported deferred outflows of resources and deferred inflows of resources related to the LEOSSA pension from the following sources:

	Deferred Outflows of Resources	Deferred Inflows of Resources
Differences between expected and actual experience	\$ 1,186,176	-
Changes of assumptions and other inputs	2,064,615	316,575
Benefit payments subsequent to the measurement date	332,542	-
Totals	\$ 3,583,333	316,575

The amount reported as deferred outflows of resources related to pensions resulting from benefit payments made subsequent to the measurement date will be recognized as a decrease of the total pension liability in the subsequent fiscal year. Other amounts reported as deferred outflows and deferred inflows of resources related to LEOSSA pension benefits will be recognized in pension expense as follows:

Year ending June 30,		
2023	\$	932,423
2024		859,409
2025		747,007
2026		363,668
2027		31,709
Total	\$ 2	2,934,216

Actuarial Assumptions. The total pension liability in the December 31, 2020 actuarial valuation was determined using the following actuarial assumptions, applied to all periods included in the measurement:

Inflation	2.50 percent
-----------	--------------

Salary increases 3.25 to 7.75 percent, including inflation and productivity factor

Discount rate 2.25 percent

The discount rate used to determine the total pension liability is the Standard and Poor's Municipal Bond 20 Year High Grade Rate Index.

All mortality rates use Pub-2010 amount-weighted tables and are projected from 2010 using generational improvement with Scale MP-2019.

Sensitivity of the County's total pension liability to changes in the discount rate. The following presents the County's total pension liability calculated using the discount rate of 2.25 percent, as well as what the County's total pension liability would be if it were calculated using a discount rate that is 1-percentage-point lower (1.25 percent) or 1-percentage-point higher (3.25 percent) than the current rate:

	1% Decrease (1.25%)	Discount Rate (2.25%)	1% Increase (3.25%)
County's total pension liability	\$ 13,788,588	12,796,693	11,887,331

Schedule of changes in total pension liability.

Total pension liability as of December 31, 2020	\$ 12,302,647
Changes for the year:	
Service cost at end of year	644,063
Interest	230,463
Change in benefit terms	-
Difference between expected and actuarial experience	650,806
Changes of assumptions and inputs	(308,192)
Benefit payments	(723,094)
Other	-
Net changes	494,046
Total pension liability as of December 31, 2021	\$ 12,796,693

Changes of assumptions and benefit terms. Since the prior measurement date of December 31, 2020 to the current measurement date of December 31, 2021, the discount rate has changed from 1.93 percent to 2.25 percent due to a change in the Municipal Bond Index Rate.

Supplemental Retirement Income Plan for Law Enforcement Officers

Plan Description. The County contributes to the Supplemental Retirement Income Plan (Plan), a defined contribution pension plan administered by the Department of State Treasurer and a Board of Trustees. The Plan provides retirement benefits to law enforcement officers employed by the County. Article 5 of G.S. Chapter 135 assigns the authority to establish and amend benefit provisions to the North Carolina General Assembly. The Supplemental Retirement Income Plan for Law Enforcement Officers is included in the Annual Comprehensive Financial Report (ACFR) for the State of North Carolina. The State's ACFR includes the pension trust fund financial statements for the Internal Revenue Code Section 401(k) plan that includes the Supplemental Retirement Income Plan for Law Enforcement Officers. That report may be obtained by writing to the Office of the State Controller, 1410 Mail Service Center, Raleigh, North Carolina 27699-1410, visiting their website at www.osc.nc.gov, or by calling (919) 981-5454.

Funding Policy. Article 12E of G.S. Chapter 143 requires that the County contribute each month an amount equal to 5.0% of each officer's salary, and all amounts contributed are vested immediately. Also, the law enforcement officers may make voluntary contributions to the Plan. The County's contributions for the year ended June 30, 2022 were \$837,301, exclusive of voluntary employee contributions.

Register of Deeds' Supplemental Pension Fund

Plan Description. The County contributes to the Register of Deeds' Supplemental Pension Fund (RODSPF), a noncontributory, cost-sharing multiple-employer defined benefit plan administered by the North Carolina Department of State Treasurer. The RODSPF provides supplemental pension benefits to any eligible county register of deeds who is retired under the Local Governmental Employees' Retirement System (LGERS) or an equivalent locally sponsored plan. Article 3 of G.S. Chapter 161 assigns the authority to establish and amend benefit provisions to the North Carolina General Assembly. Management of the plan is vested in the LGERS Board of Trustees, which consists of 13 members – nine appointed by the Governor, one appointed by the state Senate, one appointed by the state House of Representatives, and the State Treasurer and State Superintendent, who serve as ex-officio members. The Register of Deeds' Supplemental Pension Fund is included in the Annual Comprehensive Financial Report (ACFR) for the State of North Carolina. The State's ACFR includes financial statements and required supplementary information for the Registers of Deeds' Supplemental Pension Fund. That report may be obtained by writing to the Office of the State Controller, 1410 Mail Service Center, Raleigh, North Carolina 27699-1410, visiting their website at www.osc.nc.gov or calling (919) 981-5454.

Benefits Provided. An individual's benefits for the year are calculated as a share of accumulated contributions available for benefits for that year, subject to certain statutory limits. An individual's eligibility is based on at least 10 years of service as a register of deeds with the individual's share increasing with years of service. Because of the statutory limits noted above, not all contributions available for benefits are distributed.

Funding Policy. On a monthly basis, the County remits to the Department of State Treasurer an amount equal to 1.5% of the monthly receipts collected pursuant to Article 1 of North Carolina General Statute Chapter 161. The statutory contribution currently has no relationship to the actuarial required contribution. The actuarially determined contribution this year and for the foreseeable future is zero. Registers of Deeds do not contribute. Immediately following January 1 of each year, the Department of State Treasurer divides 93% of the amount in the RODSPF at the end of the preceding calendar year into equal shares, up to the statutory maximum, to be disbursed as monthly benefits. The remaining 7% of the fund's assets may be used by the State Treasurer in administering the fund. For the fiscal year ended June 30, 2022, the County's required and actual contributions were \$43,167.

Pension Asset, Pension Expense, and Deferred Outflows of Resources and Deferred Inflows of Resources Related to Register of Deeds' Supplemental Pension Fund (RODSPF)

At June 30, 2022, the County reported an asset of \$668,259 for its proportionate share of the net pension asset. The net pension asset was measured as of June 30, 2021. The total pension liability used to calculate the net pension asset was determined by an actuarial valuation as of December 31, 2020. The total pension liability was then rolled forward to the measurement date of June 30, 2021 utilizing update procedures incorporating the actuarial assumptions. The County's proportion of the net pension asset was based on the County's share of contributions to the pension plan, relative to contributions to the pension plan of all participating RODSPF employers. At June 30, 2021 (measurement date), the County's proportion was 3.478%, which was a decrease of .086% from its proportion measured as of June 30, 2020.

For the year ended June 30, 2022, the County recognized pension expense of \$54,940. At June 30, 2022, the County reported deferred outflows of resources and deferred inflows of resources related to pensions from the following sources:

		erred Outflows of Resources	Deferred Inflows of Resources	
Differences between expected and actual experience	\$	7,130	8,092	
Changes of assumptions		48,729	-	
Net difference between projected and actual earnings				
on pension plan investments		-	2,052	
Changes in proportion and differences between employer				
contributions and proportionate share of contributions		28,155	7,816	
Employer contributions subsequent to the measurement date		43,167		
Totals	\$	127,181	17,960	

The amount reported as deferred outflows of resources related to pensions resulting from contributions subsequent to the measurement date will be recognized as an increase of the net pension asset in the subsequent fiscal year. Other amounts reported as deferred outflows and deferred inflows of resources related to RODSPF pension benefits will be recognized in pension expense as follows:

Year ending June 30,		
2023	Ş	33,411
2024		18,614
2025		(1,565)
2026	_	15,594
Total		\$ 66,054

Actuarial Assumptions. The total pension liability in the December 31, 2020 actuarial valuation was determined using the following actuarial assumptions, applied to all periods included in the measurement:

Inflation 2.50 percent

Salary increases 3.25 to 8.25 percent, including inflation and productivity factor

Investment rate of return 3.00 percent, net of pension plan investment expense, including inflation

The plan currently uses mortality rates based on the *RP-2014 Total Data Set for Healthy Annuitants Mortality Table* that vary by age, gender, employee group (i.e. general, law enforcement officer) and health status (i.e. disabled and healthy). The current mortality rates are based on published tables and based on studies that cover significant portions of the U.S. population. The healthy mortality rates also contain a provision to reflect future mortality improvements.

The actuarial assumptions used in the December 31, 2020 valuation were based on the results of an actuarial experience study prepared as of December 31, 2019.

Future ad hoc cost of living adjustment amounts are not considered to be substantively automatic and are therefore not included in the measurement.

The projected long-term investment returns and inflation assumptions are developed through review of current and historical capital markets data, sell-side investment research, consultant whitepapers, and historical performance of investment strategies. Fixed income return projections reflect current yields across the U.S. Treasury yield curve and market expectations of forward yields projected and interpolated for multiple tenors and over multiple year horizons. These projections are combined to produce the long-term expected rate of return by weighting the expected future real rates of return by the target asset allocation percentage and by adding expected inflation. The adopted asset allocation policy for the RODSPF is 100% in the fixed income asset class. The best estimate of arithmetic real rate of return for the fixed income asset class as of June 30, 2022 is 1.4%.

The information above is based on 30-year expectations developed with the consulting actuary for the 2022 asset, liability and investment policy study for the North Carolina Retirement Systems, including LGERS. The long-term nominal rates of return underlying the real rates of return are arithmetic annualized figures. The real rates of return are calculated from nominal rates by multiplicatively subtracting a long-term inflation assumption of 3.05%. All rates of return and inflation are annualized.

Discount rate. The discount rate used to measure the total pension liability was 3.00%. The projection of cash flows used to determine the discount rate assumed that contributions from employers will be made at statutorily required rates. Based on these assumptions, the pension plan's fiduciary net position was projected to be available to make all projected future benefit payments of the current plan members. Therefore, the long-term expected rate of return on pension plan investments was applied to all periods of projected benefit payments to determine the total pension liability.

Sensitivity of the County's proportionate share of the net pension asset to changes in the discount rate. The following presents the County's proportionate share of the net pension asset calculated using the discount rate of 3.00 percent, as well as what the

County's proportionate share of the net pension asset would be if it were calculated using a discount rate that is 1-percentage-point lower (2.00 percent) or 1-percentage-point higher (4.00 percent) than the current rate:

_	1% Decrease (2.00%)	Discount Rate (3.00%)	1% Increase (4.00%)
County's proportionate share of			
the net pension liability (asset)	\$ (530,802)	(668,259)	(783,769)

Pension plan fiduciary net position. Detailed information about the pension plan's fiduciary net position is available in the separately issued Annual Comprehensive Financial Report for the State of North Carolina.

Total Expense, Liabilities (Assets), and Deferred Outflows of Resources and Deferred Inflows of Resources Related to Pensions

The following is information related to the proportionate share and pension expense for all pension plans as of June 30, 2022:

	LGERS	LEOSSA	RODSPF	Total
Pension Expense	\$ 9,215,765	1,851,110	54,940	11,121,815
Pension Liability (Asset)	21,122,678	12,796,693	(668,259)	33,251,112
Proportionate share of pension liability (asset)	1.377%		3.480%	
Deferred Outflows of Resources:				
Differences between expected and actual experience	6,719,883	1,186,176	7,130	7,913,189
Changes of Assumptions	13,270,437	2,064,615	48,729	15,383,781
Net difference between projected and actual earnings				
on pension plan investments				
Changes in proportion and differences between employer				
contributions and proportionate share of contributions	160,925		28,155	189,080
Employer contributions subsequent to the measurement date	11,915,695	332,542	43,167	12,291,404
Total Deferred Outflows of Resources	\$ 32,066,940	3,583,333	127,181	35,777,454
Deferred Inflows of Resources:				
Differences between expected and actual experience			8,092	8,092
Changes of Assumptions		316,575		316,575
Net difference between projected and actual earnings				
on pension plan investments	30,177,961		2,052	30,180,013
Changes in proportion and differences between employer				
contributions and proportionate share of contributions	338,473		7,816	346,289
Total Deferred Inflows of Resources	\$ 30,516,434	316,575	17,960	30,850,969

5b. Other Post-employment Benefits (OPEB)

Healthcare, Life Insurance, and Death Benefits

Plan Description. Forsyth County administers a single-employer defined benefit Healthcare Plan (the Plan). The Board of County Commissioners established and may amend the benefit provisions of the Plan.

As of July 1, 2007, the Plan provides postemployment healthcare benefits to retirees of the County until they reach age 65 or are eligible for Medicare, provided they participate in the North Carolina Local Governmental Employees' Retirement System (System) and (1) have at least 5 years of creditable service with the County if employed prior to July 1, 2007; (2) have at least twenty years of creditable service with the County if employed on or after July 1, 2007. Coverage on eligible dependents that are on the retiree's policy the day before retirement may be continued until eligibility ceases. Based on level of coverage, the County pays between 68.8% and 87.9% of the established premium cost. Retirees pay the same premium as active employees.

All employees that retire with fifteen or more continuous years of full-time service, other than those that retire under a disability retirement, are eligible to receive a benefit in the amount of \$2,000 in the event of death. This benefit is provided at no cost to the retiree.

Those members that retire under a disability retirement are entitled to a life insurance benefit equal to one and a half times salary at the time they retire, subject to age reductions. The County pays the full cost of the life insurance premium.

The County has elected to partially pay the future overall cost of coverage for these benefits. A separate report was not issued for the Plan.

Membership of the Plan consisted of the following at June 30, 2020, the date of the latest actuarial valuation:

Total	2,937
Active plan members	1,923
Retirees currently receiving benefits	1,014

Contributions. The contribution requirements of plan members and the County are established and may be amended by the Board of County Commissioners. The required contribution is based on projected pay-as-you-go financing requirements and an additional amount to prefund benefits as determined annually by the Board of County Commissioners.

The County pays the full costs of retiree death benefits and life insurance for disability retirees, which were \$4,000 and \$10,184, respectively, for fiscal year 2022. The monthly cost of healthcare benefits is shared by the County and covered retirees, respectively, as follows: retiree-only coverage, \$820 and \$113; retiree and one dependent, \$1,020 and \$320; and retiree and more than one dependent, \$1,426 and \$646. For fiscal year 2022, the County contributed \$2,807,122 for healthcare benefits, and retiree Plan members contributed \$442,448. Additionally, the County contributed \$1,600,000 to prefund benefits.

Investments. The allocation of invested assets is determined by an Investment Advisory Committee established by the County's Chief Financial Officer. The target asset allocation and best estimates of geometric real rates of return for each major asset class, as provided by the Plan's investment consultant, are summarized in the following table:

	Target Allocation	10 year expected geometric real rate of return		
Equity index fund	65%	7.10%		
Bond index fund	25%	1.75%		
Short-term investment fund	10%	.75%		

For the year ended June 30, 2022, the money weighted annual rate of return on investments, net of investment expense, was negative 12.65 percent.

Net OPEB Liability. The components of the net OPEB liability at June 30, 2022 are:

Net OPEB liability	\$ 33,990,978
Plan fiduciary net position	36,960,213
Total OPEB liability	\$ 70,951,191

The ratio of plan fiduciary net position to total OPEB liability is 52.09 percent.

Actuarial assumptions. The total OPEB liability was determined by an actuarial valuation as of June 30, 2020 using the following key actuarial assumptions and other inputs:

Inflation	2.50 percent
Real wage growth	.75 percent
Wage inflation	3.25 percent
Salary increases, including wage inflation:	
General employees	3.25 – 8.41 percent
Firefighters	3.25 – 8.15 percent
Law enforcement officers	3.25 – 7.90 percent
Long-term investment rate of return, net of OPEB	
plan investment expense, including price inflation	5.13 percent
Municipal bond index rate:	
Prior measurement date	2.16 percent
Measurement date	3.54 percent
Year fiduciary net position to be depleted:	
Prior measurement date	N/A
Measurement date	N/A
Single equivalent interest rate, net of OPEB plan	
investment expense, including price inflation:	
Prior measurement date	5.33 percent
Measurement date	5.13 percent
Health care cost trends: Pre-Medicare	7.00 percent for 2020 decreasing to an ultimate rate of 4.50 percent by 2030

The total OPEB liability was rolled forward to June 30, 2022, utilizing update procedures incorporating the actuarial assumptions.

Mortality rates were based on the Pub-2010 mortality tables, with adjustments for Local Government Employees Retirement System experience and generational mortality improvements using Scale MP-2019.

The demographic actuarial assumptions for retirement, disability incidence, withdrawal, and salary increases used in the June 30, 2020 valuation were based on the results of an actuarial experience study for the period January 1, 2015 – December 31, 2019, adopted by the Local Government Employees Retirement System.

Several factors were considered in evaluating the long-term rate of return assumption, including long-term historical data, estimates inherent in current market data, and a log-normal distribution analysis in which best-estimate ranges of expected future real rates of return (expected return, net of investment expense and inflation) were developed for each major asset class. These ranges were combined to produce the long-term expected rate of return by weighting the expected future real rates of return by the target asset allocation percentage and then adding expected inflation.

Discount rate. The discount rate used to measure the total OPEB liability was based upon the long-term expected rate of return. The projection of cash flows used to determine the discount rate assumed that the County pays benefits directly to Plan members as the benefits come due and will contribute an additional \$1,600,000 annually toward the Plan's financial net position. Based on these assumptions, the Plan's financial net position was projected to not be depleted.

Sensitivity of the net OPEB liability to changes in the discount rate. The following presents the Plan's net OPEB liability using the discount rate of 5.13 percent, as well as what the Plan's net OPEB liability would be if it were calculated using a discount rate that is 1-percentage-point lower (4.13 percent) or 1-percentage-point higher (6.13 percent) than the current rate:

Discount

	1% Decrease	Rate	1% Increase	
	 (4.13%)	(5.13%)	(6.13%)	
Net OPEB liability	\$ 40,371,132	33,990,978	28,320,966	

Sensitivity of the net OPEB liability to changes in the health care cost trend rates. The following presents the Plan's net OPEB liability using the health care cost trend rate of 7.00 percent, as well as what the Plan's net OPEB liability would be if it were calculated using a health care cost trend rate that is 1-percentage-point lower (6.00 percent) or 1-percentage-point higher (8.00 percent) than the current rate:

	1% Decrease	Healthcare Cost Trend Rate	1% Increase
Net OPEB liability	\$ 26,726,227	33,990,978	42,564,876

Changes in Net OPEB Liability, OPEB Expense and Deferred Outflows of Resources and Deferred Inflows of Resources related to OPEB. At June 30, 2022, the County reported a net OPEB liability of \$33,990,978. The total OPEB liability used to calculate the net OPEB liability is based upon an actuarial valuation as of June 30, 2020. The expected total OPEB liability is determined as of June 30, 2022 using standard roll forward techniques.

At June 30, 2022, the components of the net OPEB liability are as follows:

	Total OPEB Liability	Plan Net Position	Net OPEB Liability
Balance as of June 30, 2021	\$ 68,309,897	40,712,148	27,597,749
Changes for the year:			
Service cost	2,477,659		2,477,659
Interest	3,543,583		3,543,583
Difference between expected			
and actual experience	(867,655)		(867,655)
Changes of assumptions or other inputs	1,188,082		1,188,082
Contributions – employer		5,300,375	(5,300,375)
Net investment income		(5,351,935)	5,351,935
Benefit payments	(3,700,375)	(3,700,375)	
Net changes	2,641,294	(3,751,935)	6,393,229
Balance as of June 30, 2022	\$ 70,951,191	36,960,213	33,990,978

For the year ended June 30, 2022, the County recognized OPEB income of \$818,265. At June 30, 2022, the County reported deferred outflows of resources and deferred inflows of resources related to OPEB from the following sources:

	De	eferred Outflows of Resources	Deferred Inflows of Resources
Differences between expected and actual experience	\$	-	24,329,437
Changes of assumptions and other inputs		6,928,584	3,950,082
Net difference between projected and actual earnings			
on pension plan investments		2,470,018	
Totals	\$	9,398,602	28,279,519

Amounts reported as deferred outflows of resources and deferred inflows of resources related to OPEB will be recognized in OPEB expense as follows:

Year ending June 30,	
2023	\$ (4,570,057)
2024	(4,418,416)
2025	(5,664,000)
2026	(4,281,409)
2027	52,965
Total	\$ (18,880,917)

5c. Risk Management

The County is exposed to various risks of loss related to torts; theft of, damage to, and destruction of assets; errors and omissions; injuries to employees on the job; certain employee, dependent, and retiree health care costs; and natural disasters. These risks of loss are handled through a combination of risk retention and insurance. The County uses the Employee Health Benefits Fund (an internal service fund) to account for and finance its risks of loss for employee, dependent, and retiree health care. Other risks of loss are accounted for in the General Fund.

The County's risk retention program provides coverage for a maximum of \$700,000 for each workers' compensation claim except Law Enforcement and Emergency Services which has a retention limit of \$750,000 for each workers' compensation claim, \$75,000 for each auto liability and general liability claim, \$250,000 for each public officials and law enforcement claim, \$100,000 for each property damage claim, and \$175,000 for each health care claim. The County purchases commercial insurance for claims in excess of the retention limits. There were no settlements in excess of the insurance coverage in any of the prior three fiscal years.

The County carries commercial flood insurance with maximum coverage of \$15,000,000 per year for property in areas that have been mapped and designated "X" (an area with moderate to minimal flood hazard) by the Federal Emergency Management Agency (FEMA.) Most of the County's property is located in areas designated "X." The County has some property of lower value located in areas designated "A" (an area close to a river, lake, or stream) by FEMA, and the County has purchased flood insurance with maximum coverage of \$1,000,000 per year for this property.

In accordance with G.S. 159-29, the County's employees that have access at any given time to \$100 or more of the County's funds are performance bonded through a commercial surety bond. The chief financial officer and tax collector are individually bonded for \$100,000 and \$150,000, respectively. The remaining employees that have access to funds are bonded under a blanket bond for \$4.000.000.

Claims liabilities are reported when it is probable that a loss has occurred and the amount of the loss can be reasonably estimated. Liabilities include an amount for claims that have been incurred but not reported (IBNRs). For losses other than employee, dependent, and retiree health care costs, the County's actuarially determined claims liability, which does not include non-incremental claims adjustment expenses, is \$941,156 at June 30, 2022. It is reported in the Statement of Net Position as a long-term liability, due within one year.

The County's estimated claims liability for employee, dependent, and retiree health care costs is \$2,701,001 at June 30, 2022. It is reported as a current liability in the proprietary fund Statement of Net Position and as a long-term liability, due within one year, in the government-wide Statement of Net Position.

The County's risk retention program for employee, dependent, and retiree health care costs, and premiums is maintained at a level to cover future catastrophic losses as well as the actuarially determined claims liability, and also to enable matching revenues and expenses over a reasonable period of time without significant year-to-year increases. The net position of \$5,144,637 in the Employee Health Benefits Fund are designated for these purposes.

Changes in the claims liability amount in fiscal 2021 and fiscal 2022 were as follows:

		Current-Year		
	Beginning	Claims and Changes	Claims	Ending
	Balance	in Estimates	Payments	Balance
2020-2021	\$4,101,645	28,938,479	(28,531,587)	4,508,537
2021-2022	4,508,537	24,304,536	(25,170,916)	3,642,157

The County also provided risk management services, contractually, to local agencies and municipalities. There was no transfer or pooling of risks between or among any of the participants, and each participant was completely responsible for (and only responsible for) its own claims liabilities.

5d. Contingent Liabilities

The County has received proceeds from a number of Federal and State of North Carolina grants. Periodic audits of these grants are required, and certain costs may be questioned as not being appropriate expenditures under the grant agreements. Such audits could result in the refund of grant moneys to the grantor agencies. Management believes that any required refunds will be immaterial.

The County is involved in several other claims and lawsuits, which it intends to defend vigorously. The County's legal counsel estimates that any possible liability to the County resulting from such litigation and not covered by insurance would not have a material adverse effect on the financial position of the County at June 30, 2022.

5e. Joint Ventures

The County, in conjunction with the State of North Carolina and the Winston-Salem/Forsyth County Board of Education, participates in a joint venture to operate Forsyth Technical Community College. Each of the three participants appoints four members of the thirteen-member board of trustees of the community college. The president of the community college's student government serves as an ex officio nonvoting member of the community college's board of trustees. The community college is included as a component unit of the State. The County has the basic responsibility for providing funding for the facilities of the community college and also provides some financial support for the community college's operations. In addition to providing annual appropriations for the facilities, the County periodically issues general obligation bonds or other debt instruments to provide financing for new facilities. The County has an ongoing financial responsibility for the community college because of the statutory responsibilities to provide funding for the community college's facilities. The County contributed \$10,937,699 and \$4,881,811 to the community college for operating and capital purposes, respectively, during the fiscal year ended June 30, 2022. In addition, the County made debt service payments of \$6,718,829 during the fiscal year on general obligation bonds and an installment financing agreement issued for community college capital facilities. The participating governments do not have an equity interest in the joint venture; therefore, no equity interest has been reflected in the County's financial statements at June 30, 2022. Complete financial statements for the community college may be obtained from the community college's administrative offices at 2100 Silas Creek Parkway, Winston-Salem, North Carolina 27103.

In conjunction with the City of Winston-Salem and the Greater Winston-Salem Chamber of Commerce, Inc., the County takes part in a joint venture to operate the Forsyth County Tourism Development Authority, which was established pursuant to state statute for the purpose of furthering the development of travel, tourism, and conventions in the County. The Authority board is comprised of nine members of which the County and the City of Winston-Salem each appoint four, and the Chamber appoints one. The Authority receives approximately 61.4% of room occupancy taxes which are levied and collected by the County. For the year ended June 30, 2022, occupancy taxes totaling \$4,400,098 were distributed to the Authority. The County also provided \$23,674 in financial services to the Authority during fiscal year 2022. The participating governments and agency do not have an equity interest in the joint venture, so no equity interest has been reflected in the financial statements at June 30, 2022. Complete financial statements for the Authority can be obtained from the Authority's finance officer at Forsyth County Government Center, 201 N. Chestnut Street, Winston-Salem, North Carolina 27101.

5f. Jointly Governed Organizations

The County, in conjunction with eleven other counties and 62 municipalities, is a member of the Piedmont Triad Regional Council (PTRC). The PTRC is a voluntary association of municipal and county governments, enabled by state law to promote regional issues and cooperation among members and to coordinate funding from federal and state agencies. Each participating government appoints one member to the Council's governing board. The County paid membership fees of \$79,478 to the Council during the fiscal year ended June 30, 2022.

The County participates with Guilford County and three municipalities in the Piedmont Triad International Airport Authority which operates the airport of the same name. Each participating government has one appointment to the seven-member board except Guilford County, which has three appointments. The County made no payments to the Airport Authority in the fiscal year ended June 30, 2022.

5g. Prior Period Adjustment

The County recognized \$23,146,113 of revenue in the Pandemic Response fund in the prior year that should have been presented as unearned revenue. Fund balance as of June 30, 2021 was restated from \$23,151,168 to \$5,055 as result of this prior period adjustment. Net position in the governmental activities at June 30, 2021 was also restated from \$(73,635,766) to \$(96,781,879).

Required Supplementary Schedules

This section contains additional information required by generally accepted accounting principles.

Local Governmental Employees' Retirement System – Schedule of the Proportionate Share of the Net Pension Liability (Asset)

Local Governmental Employees' Retirement System – Schedule of Employer Contributions

Law Enforcement Officers' Special Separation Allowance – Schedule of Changes in Total Pension Liability (Asset)

Law Enforcement Officers' Special Separation Allowance – Schedule of Total Pension Liability (Asset) as a Percentage of Covered Payroll

Law Enforcement Officers' Special Separation Allowance - Notes to the Required Schedules

Register of Deeds' Supplemental Pension Fund – Schedule of the Proportionate Share of the Net Pension Liability (Asset)

Register of Deeds' Supplemental Pension Fund – Schedule of Employer Contributions

Healthcare Plan - Schedule of Changes in Net OPEB Liability and Related Ratios

Healthcare Plan – Schedule of Employer Contributions

Healthcare Plan – Notes to the Required Schedules

Healthcare Plan - Schedule of Investment Returns

LOCAL GOVERNMENTAL EMPLOYEES' RETIREMENT SYSTEM

REQUIRED SUPPLEMENTARY INFORMATION

SCHEDULE OF THE PROPORTIONATE SHARE OF THE NET PENSION LIABILITY (ASSET)

FORSYTH COUNTY, NORTH CAROLINA

Last Nine Fiscal Years (see Note 1 below)

	2022	<u>2021</u>	2020	2019	2018	2017	<u>2016</u>	<u>2015</u>	<u>2014</u>
Proportion of the net pension liability (asset)	1.377%	1.376%	1.369%	1.402%	1.383%	1.380%	1.400%	(1.394%)	1.454%
County's proportionate share of the net pension liability (asset)	\$ 21,122,678	49,165,696	37,388,507	33,257,151	21,135,895	29,287,603	6,283,987	(7,691,093)	17,531,105
County's covered payroll	\$ 96,981,503	96,946,393	92,640,576	87,585,656	86,954,681	84,323,090	82,451,507	81,718,579	81,535,693
County's proportionate share of the net pension liability (asset) as a percentage of its covered payroll	21.78%	50.71%	40.36%	37.97%	24.31%	34.73%	7.62%	(9.41%)	21.50%
Plan fiduciary net position as a percentage of the total pension liability	95.51%	88.61%	90.86%	91.63%	94.18%	91.47%	98.09%	102.64%	94.35%

¹ The amounts presented for each fiscal year were determined as of the prior fiscal year ending June 30. This data is presented for those years that information is available.

LOCAL GOVERNMENTAL EMPLOYEES' RETIREMENT SYSTEM

REQUIRED SUPPLEMENTARY INFORMATION SCHEDULE OF EMPLOYER CONTRIBUTIONS ¹

FORSYTH COUNTY, NORTH CAROLINA

	<u>2022</u>	<u>2021</u>	<u>2020</u>	<u>2019</u>	<u>2018</u>	<u>2017</u>	<u>2016</u>	<u>2015</u>	<u>2014</u>
Contractually required contribution	\$ 11,915,695	10,046,439	8,915,568	7,328,062	6,896,296	6,435,317	5,736,808	5,880,990	5,791,279
Contributions in relation to the contractually required contribution	11,915,695	10,046,439	8,915,568	7,328,062	6,896,296	6,435,317	5,736,808	5,880,990	5,791,279
Contribution deficiency (excess)	\$ -	-	-	-	-	-	-	-	-
Covered payroll	\$ 102,625,794	96,981,503	96,946,393	92,640,576	87,585,656	86,954,681	84,323,090	82,451,507	81,718,579
Contributions as a percentage of covered payroll	11.61%	10.36%	9.20%	7.91%	7.87%	7.40%	6.80%	7.13%	7.09%

¹ This data is presented for those years that information is available.

LAW ENFORCEMENT OFFICERS' SPECIAL SEPARATION ALLOWANCE

REQUIRED SUPPLEMENTARY INFORMATION
SCHEDULE OF CHANGES IN TOTAL PENSION LIABILITY (ASSET) 1

FORSYTH COUNTY, NORTH CAROLINA

Last Six Fiscal Years (see Note 1 below)

	<u>2022</u>	<u>2021</u>	<u>2020</u>	<u>2019</u>	<u>2018</u>	<u>2017</u>
Service Cost	\$ 644,063	365,467	300,482	317,852	254,543	292,100
Interest	230,463	273,412	288,665	243,471	280,573	235,450
Difference between expected and actual experience	650,806	560,209	362,962	617,333	155,543	-
Changes of assumptions and other inputs	(308,192)	3,091,178	222,999	(278,708)	415,966	(455,706)
Benefit payments	(723,094)	(748,979)	(688,187)	(660,575)	(680,570)	(622,315)
Net change in Total Pension Liability	\$ 494,046	3,541,287	486,921	239,373	426,055	(550,471)
Total Pension Liability - beginning	12,302,647	8,761,360	8,274,439	8,035,066	7,609,011	8,159,482
Total Pension Liability - ending	\$ 12,796,693	12,302,647	8,761,360	8,274,439	8,035,066	7,609,011

¹ The amounts presented for each fiscal year were determined as of the prior fiscal year ending June 30. This data is presented for those years that information is available.

LAW ENFORCEMENT OFFICERS' SPECIAL SEPARATION ALLOWANCE

REQUIRED SUPPLEMENTARY INFORMATION

SCHEDULE OF TOTAL PENSION LIABILITY (ASSET) AS A PERCENTAGE OF COVERED PAYROLL ¹

FORSYTH COUNTY, NORTH CAROLINA

For the fiscal year ended June 30,

	<u>2021</u>	<u>2020</u>	<u>2019</u>	<u>2019</u>	<u>2018</u>	<u>2017</u>
Total Pension Liability	\$ 12,796,693	12,302,647	8,761,360	8,274,439	8,035,066	7,609,011
Covered-employee payroll	\$ 15,629,155	13,941,026	12,300,412	11,753,403	10,996,359	10,680,124
Total Pension Liability as a percent of covered-employee payroll	81.88%	88.25%	71.23%	70.40%	73.07%	71.24%

¹ This data is presented for those years that information is available.

Notes to the Required Schedules:

- (1) No assets are accumulated in a trust that meets the criteria in paragraph 4 of GASB 73 nor does the Plan provide pay related benefits.
- (2) The amounts presented for each fiscal year were determined as of the prior December 31.

REGISTER OF DEEDS' SUPPLEMENTAL PENSION FUND

REQUIRED SUPPLEMENTARY INFORMATION

SCHEDULE OF PROPORTIONATE SHARE OF THE NET PENSION LIABILITY (ASSET)

FORSYTH COUNTY, NORTH CAROLINA

Last Nine Fiscal Years (see Note 1 below)

	2022	<u>2021</u>	<u>2020</u>	<u>2019</u>	<u>2018</u>	<u>2017</u>	<u>2016</u>	<u>2015</u>	<u>2014</u>
Proportion of the net pension liability (asset)	3.478%	3.564%	3.440%	3.780%	3.962%	3.961%	3.929%	3.869%	3.798%
County's proportionate share of the net pension liability (asset)	\$ (668,259)	(816,749)	(679,188)	(626,106)	(676,308)	(740,482)	(910,408)	(877,043)	(811,150)
Plan fiduciary net position as a percentage of the total pension liability	156.53%	173.62%	164.11%	153.31%	153.77%	160.17%	197.29%	102.64%	190.50%

¹ The amounts presented for each fiscal year were determined as of the prior fiscal year ending June 30. This data is presented for those years that information is available.

REGISTER OF DEEDS' SUPPLEMENTAL PENSION FUND

REQUIRED SUPPLEMENTARY INFORMATION SCHEDULE OF EMPLOYER CONTRIBUTIONS ¹

FORSYTH COUNTY, NORTH CAROLINA

		2022	<u>2021</u>	<u>2020</u>	<u>2019</u>	<u>2018</u>	<u>2017</u>	<u>2016</u>	<u>2015</u>	<u>2014</u>
Contractually required contribution	\$	43,167	41,743	34,124	32,699	32,350	34,426	32,356	31,436	31,593
Contributions in relation to the contractually required contribution Contribution deficiency (excess)	<u>,</u>	43,167	41,743	34,124	32,699	32,350	34,426	32,356	31,436	31,593
, , , , ,	´ =									

 $^{^{\}mbox{\scriptsize 1}}$ This data is presented for those years that information is available.

HEALTHCARE PLAN

REQUIRED SUPPLEMENTARY INFORMATION SCHEDULE OF CHANGES IN NET OPEB LIABILITY AND RELATED RATIOS ¹

FORSYTH COUNTY, NORTH CAROLINA

For the fiscal year ended June 30,

		<u>2022</u>	<u>2021</u>	2020	<u>2019</u>	<u>2018</u>	<u>2017</u>
TOTAL OPEB LIABILITY							
Service Cost	\$	2,477,659	4,414,974	4,365,019	3,081,527	3,045,210	2,876,639
Interest on total OPEB liability		3,543,583	4,088,383	3,936,358	4,719,619	4,605,929	4,422,422
Difference between expected and actual experience		(867,655)	(29,169,251)	(3,215,577)	(6,122,054)	(1,342,048)	-
Changes of assumptions or other inputs		1,188,082	(5,155,058)	(991,320)	16,450,078	-	-
Benefit payments ²		(3,700,375)	(3,643,164)	(2,775,016)	(4,366,227)	(4,371,688)	(4,025,629)
Net change in total OPEB liability		2,641,294	(29,464,116)	1,319,464	13,762,943	1,937,403	3,273,432
Total OPEB liability - beginning	_	68,309,897	97,774,013	96,454,549	82,691,606	80,754,203	77,480,771
Total OPEB liability - ending	:	70,951,191	68,309,897	97,774,013	96,454,549	82,691,606	80,754,203
PLAN FIDUCIARY NET POSITION							
Contributions - employer ³	\$	5,300,375	5,243,164	4,375,016	5,991,311	5,971,688	5,625,629
Net investment income		(5,351,935)	7,985,876	1,174,573	1,635,661	1,616,544	2,398,737
Benefit payments ²		(3,700,375)	(3,643,164)	(2,775,016)	(4,366,227)	(4,371,688)	(4,025,629)
Plan administrative expenses	_	-			(25,084)		
Net change in Plan fiduciary net position	-	(3,751,935)	9,585,876	2,774,573	3,235,661	3,216,544	3,998,737
Plan fiduciary net position - beginning		40,712,148	31,126,272	28,351,699	25,116,038	21,899,494	17,900,757
Plan fiduciary net position - ending	:	36,960,213	40,712,148	31,126,272	28,351,699	25,116,038	21,899,494
NET OPEB LIABILITY	\$	33,990,978	27,597,749	66,647,741	68,102,850	57,575,568	58,854,709
Plan fiduciary net position as a							
percentage of the total OPEB liability		52.09%	59.60%	31.83%	29.39%	30.37%	27.12%
Covered employee payroll ⁴ Net OPEB liability as a pecentage of	\$	91,324,641	91,324,641	85,024,648	85,024,648	79,583,427	79,583,427
covered employee payroll		37.22%	30.22%	78.39%	80.10%	72.35%	73.95%

 $^{^{\}rm 1}\,$ This data is presented for those years that information is available.

² Benefit payments are net of member contributions. Net benefit payments paid outside the Trust are also included.

³ Employer contributions include benefit payments paid outside the Trust.

⁴ For years following the valuation date (when no new valuation is performed), covered payroll has been set to equal the covered payroll from the most recent valuation.

HEALTHCARE PLAN

REQUIRED SUPPLEMENTARY INFORMATION

SCHEDULE OF EMPLOYER CONTRIBUTIONS

FORSYTH COUNTY, NORTH CAROLINA

Last Seven Fiscal Years (data is presented for those years that information is available)

		<u>2022</u>	<u>2021</u>	<u>2020</u>	<u>2019</u>	<u>2018</u>	<u>2017</u>	<u>2016</u>
TOTAL OPEB LIABILITY								
Actuarially Determined Contribution	\$	5,096,713	7,277,688	7,277,688	7,144,036	7,144,036	5,627,638	5,321,271
Contributions in relation to the Actuarially Determined Contribution	_	5,300,375	5,243,164	4,375,016	5,991,311	5,971,688	5,625,629	6,926,372
Annual contribution excess (deficiency)	\$_	203,662	(2,034,524)	(2,902,672)	(1,152,725)	(1,172,348)	(2,009)	1,605,101
Covered employee payroll ¹ Actual contributions as a pecentage of	\$	91,324,641	91,324,641	85,024,648	85,024,648	79,583,427	79,583,427	79,583,427
covered employee payroll		5.80%	5.74%	5.15%	7.05%	7.50%	7.07%	8.70%

¹ For years following the valuation date (when no new valuation is performed), covered payroll has been set to equal the covered payroll from the most recent valuation.

Notes to the Required Schedules: The information presented in the required supplementary schedules was determined as part of the actuarial valuations at the dates indicated. Additional information as of the latest actuarial valuation follows.

Valuation date 06/30/2020

Actuarial cost method Entry Age Normal (Level Percentage of Pay)

Amortization method Level dollar Remaining amortization period 20 years

Asset valuation method Market value of Assets

Actuarial assumptions: Investment rate of return* 5.33%

Medical cost trend rate 7.00% - 4.50%

Year of ultimate trend rate 2030 *Includes inflation at 2.50%

HEALTHCARE PLAN

REQUIRED SUPPLEMENTARY INFORMATION SCHEDULE OF INVESTMENT RETURNS

FORSYTH COUNTY, NORTH CAROLINA

Last Seven Fiscal Years (data is presented for those years that information is available)

	<u>2022</u>	<u>2021</u>	<u>2020</u>	<u>2019</u>	<u>2018</u>	<u>2017</u>	<u>2016</u>
Annual money-weighted rate of return,							
net of investment expenses	-12.65%	24.63%	3.91%	6.32%	7.00%	12.67%	-0.93%

Major Governmental Funds

Budgetary Comparison Schedules

General Fund

The General Fund accounts for resources traditionally associated with government that are not required legally or by sound financial management to be accounted for in other funds.

Capital Project Funds

County Facilities Capital Projects Fund – This fund is used to account for the construction of and renovation to County facilities and the related acquisition of land, furnishings and equipment, funded by proceeds of general obligation bonds, limited obligation bonds, and general County revenues.

Education Facilities Capital Projects Fund – This fund is used to account for the construction of and renovation to school and community college facilities and the related acquisition of land, furnishings and equipment, financed by proceeds of general obligation bonds and general County revenues.

Capital Reserve Fund

Capital Reserve Fund – This fund accounts for the accumulation of reserves for debt service and capital projects.

Debt Service Fund

Debt Service Fund – This fund accounts for the payment of debt service and related revenues and expenditures.

Special Revenue Fund

Pandemic Response Fund – This fund accounts for federal grant funds received from the Emergency Rental Assistance Program and Local Fiscal Recovery Fund under the American Rescue Plan Act for expenditures incurred in response to and in recovery from the Coronavirus Disease 2019 public health emergency.

GENERAL FUND A-1

SCHEDULE OF REVENUES, EXPENDITURES, AND CHANGES IN FUND BALANCE - BUDGET AND ACTUAL

FORSYTH COUNTY, NORTH CAROLINA

For the Fiscal Year Ended June 30, 2022

Page 1 of 3

		Variance with			
		Original	<u>Final</u>	Actual Amounts	Final Budget
Revenues:					
Taxes:					
Property:					
Current year	\$	286,555,215	286,905,215	291,348,789	4,443,574
Prior years		1,200,000	1,200,000	1,647,362	447,362
Interest and fees		850,000	850,000	1,124,531	274,531
Total property		288,605,215	288,955,215	294,120,682	5,165,467
Occupancy taxes		655,000	655,000	990,022	335,022
Local option sales:					
Article 39 one cent		35,280,347	35,280,347	37,965,733	2,685,386
Article 40 one-half cent		19,338,136	19,338,136	23,236,521	3,898,385
Article 42 one-half cent		21,062,233	21,062,233	24,386,632	3,324,399
Article 44 one-half cent		-	-	(1,313)	(1,313)
Article 46 one-quarter cent		17,187,523	17,187,523	19,113,222	1,925,699
Total sales	_	92,868,239	92,868,239	104,700,795	11,832,556
Other taxes	_	400,000	400,000	579,661	179,661
Total taxes	_	382,528,454	382,878,454	400,391,160	17,512,706
Licenses and permits		850,100	850,100	964,200	114,100
Intergovernmental		43,926,027	58,699,277	50,227,372	(8,471,905)
Charges for services		26,599,171	26,811,452	31,341,027	4,529,575
Investment earnings		350,000	350,000	(448,158)	(798,158)
Other		12,000,565	12,079,583	12,040,798	(38,785)
Total revenues		466,254,317	481,668,866	494,516,399	12,847,533
Expenditures:					
Current:					
General government:					
Budget and management		577,224	570,429	516,338	54,091
Management information services		7,210,441	7,478,924	6,556,916	922,008
Finance		3,366,049	3,626,724	3,044,444	582,280
General services		15,456,340	17,016,709	15,475,908	1,540,801
Human resources		1,426,459	1,591,850	1,480,108	111,742
Planning		1,519,100	1,519,100	1,242,479	276,621
Purchasing		139,900	139,900	149,580	(9,680)
MapForsyth		706,607	715,165	712,939	2,226
Attorney		1,781,069	1,803,516	1,798,668	4,848
Board of elections		1,773,000	1,896,580	1,514,391	382,189
County commissioners and manager		1,403,583	1,452,376	1,469,645	(17,269)
Register of deeds		1,629,394	1,637,910	1,310,841	327,069
Tax administration		7,181,097	7,232,881	6,422,578	810,303
Non-departmental:		,,101,007	,,,	0, 122,070	010,000
Contingency		12,929,430	13,333,689	_	13,333,689
County-wide salary savings		(3,000,000)	(8,000,000)	_	(8,000,000)
Other services and adjustments		3,380,432	2,214,872	1,741,504	473,368
Employee salary adjustments		3,019,948	7,834,786	1,741,304	7,834,786
Prior year encumbrances		1,800,000	7,034,700	- -	7,034,700
Special appropriations		295,000	295,000	- 263,750	31,250
Total general government	-	62,595,000	62,360,411	43,700,089	18,660,322
rotai generai governinent	_	02,333,073	02,300,411	43,700,003	10,000,322

GENERAL FUND A-1

SCHEDULE OF REVENUES, EXPENDITURES, AND CHANGES IN FUND BALANCE - BUDGET AND ACTUAL

FORSYTH COUNTY, NORTH CAROLINA

For the Fiscal Year Ended June 30, 2022

Page 2 of 3

	Budgeted Amounts			Variance with		
	<u>Original</u>	<u>Final</u>	Actual Amounts	Final Budget		
Public safety:						
Emergency management	\$ 445,110	445,110	417,749	27,361		
Interagency communications	1,022,796	1,050,115	859,727	190,388		
Sheriff	64,108,441	65,212,405	60,174,827	5,037,578		
Emergency services	21,805,847	22,125,530	19,728,614	2,396,916		
Court services	420,223	461,210	261,536	199,674		
Medical examiner	359,150	-	-	-		
Youth services	2,440,852	2,470,672	1,861,507	609,165		
Nondepartmental other services and adjustments	1,745,850	1,745,850	1,701,682	44,168		
Total public safety	92,348,269	93,510,892	85,005,642	8,505,250		
Environmental protection:						
NC cooperative extension service - conservation						
of natural resources	664,024	665,004	540,535	124,469		
Environmental assistance and protection	2,447,710	2,477,676	2,426,752	50,924		
Inspections	549,670	549,670	465,915	83,755		
Nondepartmental other services and adjustments	10,789	10,789	10,694	95		
Total environmental protection	3,672,193	3,703,139	3,443,896	259,243		
Human services:						
Behvioral health services	2,604,186	2,616,631	2,052,532	564,099		
Public health	26,842,231	38,432,888	23,730,354	14,702,534		
Social services	47,414,650	49,724,165	40,245,323	9,478,842		
Aging services	641,500	915,388	611,781	303,607		
Special appropriations	760,720	1,060,720	761,878	298,842		
Nondepartmental other services and adjustments	837,800	837,800	816,245	21,555		
Total human services	79,101,087	93,587,592	68,218,113	25,369,479		
Culture and recreation:						
Library	8,416,370	8,509,580	7,510,052	999,528		
Parks and recreation	8,945,158	9,664,860	8,336,333	1,328,527		
Special appropriations	580,000	876,800	646,196	230,604		
Nondepartmental other services and adjustments	247,118	247,118	240,494	6,624		
Total culture and recreation	18,188,646	19,298,358	16,733,075	2,565,283		
Community and economic development:						
Airport	3,291,452	3,312,248	1,990,927	1,321,321		
Community and economic development	3,026,698	7,045,264	5,269,357	1,775,907		
Nondepartmental other services and adjustments	15,486	15,486	15,034	452		
Total community and economic development	6,333,636	10,372,998	7,275,318	3,097,680		
		· · ·				
Education:	050 676	070 470	604.065	470.605		
NC cooperative extension service	858,676	870,470	691,865	178,605		
Nondepartmental other services and adjustments	16,361	16,361	15,883	478		
Total education	875,037	886,831	707,748	179,083		
Intergovernmental:						
Education:						
Forsyth Technical Community College:						
Current expense	10,788,763	10,938,699	10,937,699	1,000		
Capital outlay	455,000	455,000	455,000			
Total Forsyth Technical Community College	11,243,763	11,393,699	11,392,699	1,000		

GENERAL FUND A-1

SCHEDULE OF REVENUES, EXPENDITURES, AND CHANGES IN FUND BALANCE - BUDGET AND ACTUAL

FORSYTH COUNTY, NORTH CAROLINA

For the Fiscal Year Ended June 30, 2022

Page 3 of 3

		Budgeted Amounts			Variance with
		<u>Original</u>	<u>Final</u>	Actual Amounts	Final Budget
Winston-Salem/Forsyth County Schools:					
Instructional programs	\$	90,690,733	100,516,716	100,516,716	-
Support services		44,008,172	44,008,172	44,008,172	-
Community services		69,767	69,767	69,767	-
Charter schools		8,987,722	8,987,722	8,987,722	-
Capital outlay	_	3,966,456	3,966,456	3,966,456	
Total Winston-Salem/Forsyth County Schools	_	147,722,850	157,548,833	157,548,833	
Total intergovernmental education	_	158,966,613	168,942,532	168,941,532	1,000
Capital Outlay		-	1,643,203	1,605,549	37,654
Total expenditures	_	422,080,554	454,305,956	395,630,962	58,674,994
Excess (deficiency) of revenues over expenditure	s _	44,173,763	27,362,910	98,885,437	71,522,527
Other financing sources (uses):					
Lease liabilities issued		-	1,480,000	1,605,549	125,549
Transfers in:					
Pandemic Response Fund		18,194,145	18,194,145	6,064,715	(12,129,430)
Fire Tax Districts Fund		3,130,694	3,130,694	3,391,364	260,670
Law Enforcement Equitable Distribution Fund		183,374	198,374	125,000	(73,374)
Emergency Telephone System Fund		-	173,818	173,818	-
Total transfers in		21,508,213	21,697,031	9,754,897	(11,942,134)
Transfers out:					
County Facilities Fund		(1,600,000)	(18,359,957)	(18,085,609)	274,348
Education Facilities Fund		(1,735,000)	(1,735,000)	(1,735,000)	-
Capital Reserve Fund		(74,602,784)	(37,325,073)	(37,383,166)	(58,093)
Housing Rehabilitation Fund		(52,190)	(52,190)	(47,950)	4,240
Total transfers out		(77,989,974)	(57,472,220)	(57,251,725)	220,495
Total other financing sources (uses)		(56,481,761)	(34,295,189)	(45,891,279)	(11,596,090)
Net change in fund balance	\$ _	(12,307,998)	(6,932,279)	52,994,158	59,926,437
Fund balance - June 30, 2021				157,148,664	
Fund balance - June 30, 2022			\$	210,142,822	

COUNTY FACILITIES CAPITAL PROJECTS FUND

A-2

SCHEDULE OF REVENUES, EXPENDITURES, AND CHANGES IN FUND BALANCE - BUDGET AND ACTUAL

FORSYTH COUNTY, NORTH CAROLINA

From Project Inception and for the Year Ended June 30, 2022

Page 1 of 3

Revenues:		<u>Budget</u>	Cumulative Total to June 30, 2022	Activity Year Ended June 30, 2022	Cumulative Total to June 30, 2021
Intergovernmental	\$	78,481,717	10,701,505	7,535,853	3,165,652
Investment earnings	,	1,037,083	2,377,772	311,846	2,065,926
Other		5,812,138	6,674,697	1,178,566	5,496,131
Total revenues	_	85,330,938	19,753,974	9,026,265	10,727,709
Expenditures:					
Current:					
General government:					
Debt service - interest and other charges		278,884	247,697	-	247,697
Purchased property services		285	285	-	285
Total general government		279,169	247,982	-	247,982
Capital outlay:	_				
General government:					
Capital repair and maintenance		7,946,696	5,730,500	1,240,552	4,489,948
Elections equipment		1,623,776	1,623,776	-	1,623,776
First and Chestnut parking deck		12,405,238	12,405,238	-	12,405,238
ERP system		4,415,000	1,212,471	1,109,971	102,500
Non-emergency fleet		386,899	342,579	-	342,579
WSFCS maintenance colocation		3,719,000	730,496	730,496	-
Master address repository		250,000	23,800	23,800	-
Court facility		115,915,200	55,548,413	39,684,843	15,863,570
Total general government		146,661,809	77,617,273	42,789,662	34,827,611
Education:	_	_			
NC Cooperative Extension Service relocation	_	2,400,000			
Total education		2,400,000	-		
Culture and recreation	_				
Library projects		46,246,589	39,604,121	27,865	39,576,256
Kaleideum museum		32,830,000	12,091,624	8,022,188	4,069,436
Capital repair and maintenance		5,799,430	3,236,740	610,993	2,625,747
Tanglewood Park - golf		3,250,000	2,891,673	-	2,891,673
Tanglewood Park		3,382,000	2,670,007	331,548	2,338,459
Community parks		868,000	849,288	-	849,288
Tanglewood clubhouse		4,560,000	-	-	-
Parks and recreation - vehicles, motive equip.		225,595	-	-	-
Pickleball courts		200,000	-	-	-
Belews Lake Park		5,700,000	130,535	130,535	-
Unallocated	_	8,600,000			
Total culture and recreation	_	111,661,614	61,473,988	9,123,129	52,350,859

COUNTY FACILITIES CAPITAL PROJECTS FUND

A-2

SCHEDULE OF REVENUES, EXPENDITURES, AND CHANGES IN FUND BALANCE - BUDGET AND ACTUAL

FORSYTH COUNTY, NORTH CAROLINA

From Project Inception and for the Year Ended June 30, 2022

Page 2 of 3

	<u>Budget</u>	Cumulative Total to June 30, 2022	Activity Year Ended June 30, 2022	Cumulative Total to <u>June 30, 2021</u>
Public safety:				
Animal services - vehicles	203,374	93,534	-	93,534
Emergency services - vehicles	2,499,270	1,420,484	932,711	487,773
Sheriff - vehicles	1,744,070	796,956	606,740	190,216
Radio system upgrade	9,188,455	73,081	29,146	43,935
EMS defibrillator replacement	642,775	642,775	642,775	-
Public safety center upfit/WSPD colocation	1,100,000			
Total public safety	15,377,944	3,026,830	2,211,372	815,458
Human services:				
Public health facility renovation	1,033,335			
Total human services	1,033,335			
Community and economic development:			-	
Tanglewood Business Park	7,062,800	5,857,516	1,541,138	4,316,378
Runway 15-33 Improvements	2,250,000	37,976	-	37,976
Terminal Ramp, Runway 4-22	205,600	204,204	-	204,204
Taxiway Lima and Ramp	14,550,000	291,866	118,718	173,148
Taxiway Quebec	649,080	455,217	29,898	425,319
Terminal Area Improvements	29,000,000	1,603,556	1,568,905	34,651
4001 Liberty Street Improvements	6,068,015	131,871	131,871	-
Terminal Fencing	70,220	62,221	-	62,221
15-33 Rehabilitation (Design)	8,500,000	6,896,383	6,539,009	357,374
Airfield Drainage Improvements Phase II	500,000	98,509	46,650	51,859
Taxiway Alpha	14,350,920	107,548	107,548	-
Airport capital repair and maintenance	3,008,756	799,638	660,345	139,293
MRO Hangar Development	14,900,000	-	-	-
Airport security upgrades	350,000	-	-	-
Airport S ramp and Q ramp - design study	250,000	-	-	-
Airport - motive equipment	3,111	-	-	-
Total community and economic development	101,718,502	16,546,505	10,744,082	5,802,423
Unallocated	2,808,893			
Total expenditures	381,941,266	158,912,578	64,868,245	94,044,333
Deficiency of revenues over expenditures	(296,610,328)	(139,158,604)	(55,841,980)	(83,316,624)

COUNTY FACILITIES CAPITAL PROJECTS FUND

A-2

SCHEDULE OF REVENUES, EXPENDITURES, AND CHANGES IN FUND BALANCE - BUDGET AND ACTUAL

FORSYTH COUNTY, NORTH CAROLINA

From Project Inception and for the Year Ended June 30, 2022

Page 3 of 3

		Cumulative	Activity	Cumulative
		Total to	Year Ended	Total to
	<u>Budget</u>	June 30, 2022	June 30, 2022	June 30, 2021
Other financing sources:	-			
General obligation bonds issued	193,415,200	73,161,810	-	73,161,810
Premium on general obligation bonds	2,958,209	6,330,005	-	6,330,005
Limited obligation bonds issued	29,758,912	106,311,710	-	106,311,710
Premium on limited obligation bonds	-	17,613,889	-	17,613,889
Premium on limited obligation bonds	-	7,776,941	-	7,776,941
Other long-term borrowing	4,473,300	4,920,300	1,050,551	3,869,749
Transfers from General Fund	66,178,525	64,013,145	18,085,609	45,927,536
Transfer to Emergency Telephone System Fund	(173,818)	(173,818)		(173,818)
Total other financing sources (uses)	296,610,328	279,953,982	19,136,160	260,817,822
Net change in fund balance	\$	140,795,378	(36,705,820)	177,501,198
Fund balance - June 30, 2021			177,501,198	
Fund balance - June 30, 2022		\$	140,795,378	

2011 LIBRARY BOND CAPITAL PROJECT ORDINANCE

A-2.1

SCHEDULE OF REVENUES, EXPENDITURES, AND CHANGES IN FUND BALANCE - BUDGET AND ACTUAL

FORSYTH COUNTY, NORTH CAROLINA

			Cumulative Total to	Activity Year Ended	Cumulative Total to
		<u>Budget</u>	June 30, 2022	June 30, 2022	June 30, 2021
Revenues:					
Investment earnings	\$	212,037	672,133	2,373	669,760
Other revenues		446,589	560,418	250	560,168
Total revenues	_	658,626	1,232,551	2,623	1,229,928
Expenditures:					
Debt service - interest and other charges		143,000	130,036	-	130,036
Capital outlay - culture and recreation					
Library planning		240,000	235,420	-	235,420
Library projects	_	46,006,589	39,368,701	27,865	39,340,836
Total expenditures		46,389,589	39,734,157	27,865	39,706,292
Deficiency of revenues over expenditures	_	(45,730,963)	(38,501,606)	(25,242)	(38,476,364)
Other financing sources (uses):					
General obligation bonds issued		40,000,000	34,000,000	-	34,000,000
Premium on general obligation bonds		2,920,098	2,920,099	-	2,920,099
Transfer from General Fund		1,171,451	1,171,451	-	1,171,451
Transfer from 2008 Pay-Go CPO		240,000	240,000	-	240,000
Transfer from 2016 Pay-Go CPO		1,611,451	1,611,451	-	1,611,451
Transfer to 2021 Pay-Go CPO	_	(212,037)	(212,037)	(212,037)	
Total other financing sources (uses)		45,730,963	39,730,964	(212,037)	39,943,001
Excess (Deficiency) of revenues and other	_				
financing sources over expenditures and other					
financing uses - project to date	\$ =	-	1,229,358	(237,279)	1,466,637

2016 KALEIDEUM MUSEUM CAPITAL PROJECT ORDINANCE

A-2.2

SCHEDULE OF REVENUES, EXPENDITURES, AND CHANGES IN FUND BALANCE - BUDGET AND ACTUAL

FORSYTH COUNTY, NORTH CAROLINA

			Cumulative	Activity	Cumulative
			Total to	Year Ended	Total to
		<u>Budget</u>	June 30, 2022	June 30, 2022	June 30, 2021
Revenues:	\$				
Intergovernmental		3,000,000	1,434,259	434,259	1,000,000
Investment earnings		100,000	288,323	32,816	255,507
Other revenue		3,050,000	3,900,104	1,056,192	2,843,912
Total revenues		6,150,000	5,622,686	1,523,267	4,099,419
Expenditures:					
Capital outlay - culture and recreation		32,830,000	12,091,624	8,022,188	4,069,436
Total expenditures	•	32,830,000	12,091,624	8,022,188	4,069,436
Excess (deficiency) of revenues over expenditures		(26,680,000)	(6,468,938)	(6,498,921)	29,983
Other financing sources:					
Limited obligation bonds issued		12,758,912	10,430,000	-	10,430,000
Premium on limited obligation bonds		-	2,120,152	-	2,120,152
Transfer from General Fund		13,921,088	13,921,088	11,421,088	2,500,000
Total other financing sources		26,680,000	26,471,240	11,421,088	15,050,152
Excess (Deficiency) of revenues and other financing sources over expenditures and other financing uses - project to date	Ś	_	20,002,302	4,922,167	15,080,135
other infancing ases - project to date	Υ.		==,===	=,==,==;	==,===,===

2016 2/3rds BONDS CAPITAL PROJECT ORDINANCE

A-2.3

SCHEDULE OF REVENUES, EXPENDITURES, AND CHANGES IN FUND BALANCE - BUDGET AND ACTUAL

FORSYTH COUNTY, NORTH CAROLINA

			Cumulative	Activity	Cumulative
		Dudaat	Total to	Year Ended	Total to
Barrage		<u>Budget</u>	June 30, 2022	June 30, 2022	June 30, 2021
Revenues:					
Investment earnings	\$	111,253	111,253	276	110,977
Other	_	1,750	1,750		1,750
Total revenues	_	113,003	113,003	276	112,727
Expenditures:					
Capital outlay:					
General Government		3,946,696	3,958,351	70,526	3,887,825
Culture and recreation	_	1,999,430	1,996,698	59,575	1,937,123
Total expenditures		5,946,126	5,955,049	130,101	5,824,948
Deficiency of revenues over expenditures	_	(5,833,123)	(5,842,046)	(129,825)	(5,712,221)
Other financing sources (uses):					
General obligation bonds issued		6,000,000	5,651,835	-	5,651,835
Premium on general obligation bonds		392	348,558	-	348,558
Transfer to General Fund		(90,587)	(90,587)	(90,587)	-
Transfer to 2009 Phillips Building CPO		(17,733)	(17,733)	-	(17,733)
Transfer to 2021 Pay-Go CPO	_	(58,949)	(50,027)	(50,027)	
Total other financing sources (uses)	_	5,833,123	5,842,046	(140,614)	5,982,660
Excess (Deficiency) of revenues and other					
financing sources over expenditures and					
other financing uses - project to date	\$	-		(270,439)	270,439

2016 PARKS AND RECREATION FACILITIES CAPITAL PROJECT ORDINANCE

A-2.4

SCHEDULE OF REVENUES, EXPENDITURES, AND CHANGES IN FUND BALANCE - BUDGET AND ACTUAL

FORSYTH COUNTY, NORTH CAROLINA

From Project Inception and for the Year Ended June 30, 2022

			Cumulative	Activity	Cumulative
			Total to	Year Ended	Total to
		<u>Budget</u>	June 30, 2022	June 30, 2022	June 30, 2021
Revenues - investment earnings	\$	34,884	173,621	14,190	159,431
Expenditures:					
Debt service - interest and other charges		34,884	17,867	-	17,867
Capital outlay:					
Tanglewood Park - golf		3,250,000	2,891,673	-	2,891,673
Tanglewood Park		3,382,000	2,670,007	331,548	2,338,459
Community parks		868,000	849,288	-	849,288
Unallocated		7,500,000	-	-	-
Total expenditures	_	15,034,884	6,428,835	331,548	6,097,287
Deficiency of revenues over expenditures	_	(15,000,000)	(6,255,214)	(317,358)	(5,937,856)
Other financing sources:					
General obligation bonds issued		15,000,000	13,801,757	-	13,801,757
Premium on general obligation bonds		-	1,212,598	-	1,212,598
Total other financing sources	_	15,000,000	15,014,355		15,014,355
Excess (Deficiency) of revenues and other					
financing sources over expenditures and					
other financing uses - project to date	\$_	-	8,759,141	(317,358)	9,076,499

2017 COURT FACILITIES CAPITAL PROJECT ORDINANCE

A-2.5

SCHEDULE OF REVENUES, EXPENDITURES, AND CHANGES IN FUND BALANCE - BUDGET AND ACTUAL

FORSYTH COUNTY, NORTH CAROLINA

			Cumulative	Activity	Cumulative
			Total to	Year Ended	Total to
		<u>Budget</u>	June 30, 2022	June 30, 2022	June 30, 2021
Revenues - investment earnings	\$_	101,000	274,797	105,842	168,955
Expenditures:					
Debt service - interest and other charges		101,000	99,794	-	99,794
Capital outlay - general government		115,915,200	55,548,413	39,684,843	15,863,570
Total expenditures	_	116,016,200	55,648,207	39,684,843	15,963,364
Deficiency of revenues over expenditures	_	(115,915,200)	(55,373,410)	(39,579,001)	(15,794,409)
Other financing sources:					
General obligation bonds issued		115,915,200	4,709,862	-	4,709,862
Premium on general obligation bonds		-	290,465	-	290,465
Limited obligation bonds issued		-	78,881,710	-	78,881,710
Premium on limited obligation bonds		-	15,493,737	-	15,493,737
Installment purchase borrowing		-	7,776,941	-	7,776,941
Total other financing sources	-	115,915,200	107,152,715	-	107,152,715
Excess (Deficiency) of revenues and other					
financing sources over expenditures and					
other financing uses - project to date	\$_		51,779,305	(39,579,001)	91,358,306

2017 TANGLEWOOD BUSINESS PARK CAPITAL PROJECT ORDINANCE

A-2.6

SCHEDULE OF REVENUES, EXPENDITURES, AND CHANGES IN FUND BALANCE - BUDGET AND ACTUAL

FORSYTH COUNTY, NORTH CAROLINA

From Project Inception and for the Year Ended June 30, 2022

			Cumulative	Activity	Cumulative
			Total to	Year Ended	Total to
		<u>Budget</u>	June 30, 2022	June 30, 2022	June 30, 2021
Revenues:	\$				
Intergovernmental		690,000	690,000	-	690,000
Investment earnings		-	105,456	5,139	100,317
Other revenue		499,500	399,500	-	399,500
Total revenues		1,189,500	1,194,956	5,139	1,189,817
Expenditures:					
Capital outlay -					
Community and economic development		7,062,800	5,857,516	1,541,138	4,316,378
Total expenditures	_	7,062,800	5,857,516	1,541,138	4,316,378
Deficiency of revenues over expenditures	_	(5,873,300)	(4,662,560)	(1,535,999)	(3,126,561)
Other financing sources:					
Transfer from General Fund		1,400,000	1,400,000	-	1,400,000
Other long-term borrowing		4,473,300	4,920,300	1,050,551	3,869,749
Total other financing sources		5,873,300	6,320,300	1,050,551	5,269,749
Excess (Deficiency) of revenues and other financing					
sources over expenditures and other financing uses	-				
project to date	\$	-	1,657,740	(485,448)	2,143,188

2018 2/3rds BONDS CAPITAL PROJECT ORDINANCE

A-2.7

SCHEDULE OF REVENUES, EXPENDITURES, AND CHANGES IN FUND BALANCE - BUDGET AND ACTUAL

FORSYTH COUNTY, NORTH CAROLINA

			Cumulative Total to	Activity Year Ended	Cumulative Total to
		<u>Budget</u>	June 30, 2022	June 30, 2022	June 30, 2021
Revenues - investment earnings	\$_		82,717	3,113	79,604
Expenditures:					
Capital outlay:					
General government		2,000,000	1,571,922	969,799	602,123
Culture and recreation	_	2,000,000	1,117,677	429,053	688,624
Total expenditures	_	4,000,000	2,689,599	1,398,852	1,290,747
Deficiency of revenues over expenditures	_	(4,000,000)	(2,606,882)	(1,395,739)	(1,211,143)
Other financing sources (uses):					
General obligation bonds issued		4,000,000	3,669,528	-	3,669,528
Premium on general obligation bonds	_	<u>-</u>	348,222	<u> </u>	348,222
Total other financing sources (uses)	_	4,000,000	4,017,750	-	4,017,750
Excess (Deficiency) of revenues and other financing sources over expenditures and other financing uses	_				
project to date	\$		1,410,868	(1,395,739)	2,806,607

2018 SMITH REYNOLDS AIRPORT CAPITAL PROJECT ORDINANCE

A-2.8

SCHEDULE OF REVENUES, EXPENDITURES, AND CHANGES IN FUND BALANCE - BUDGET AND ACTUAL

FORSYTH COUNTY, NORTH CAROLINA

			Cumulative	Activity	Cumulative
			Total to	Year Ended	Total to
_		<u>Budget</u>	June 30, 2022	June 30, 2022	June 30, 2021
Revenues:	.	70 540 047	0.002.056	6 024 044	4 267 245
Intergovernmental	\$	70,548,917	8,092,056	6,824,811	1,267,245
Investment earnings		-	52,647	48,437	4,210
Other revenue	_	1,550,679 72,099,596	1,550,679 9,695,382	6 972 249	1,550,679
Total revenues	-	72,099,596	9,095,382	6,873,248	2,822,134
Expenditures:					
Capital Outlay:					
Community and economic development:					
Runway 15-33 Improvements		2,250,000	37,976	-	37,976
Terminal Ramp, Runway 4-22		205,600	204,204	-	204,204
Taxiway Lima and Ramp		14,550,000	291,866	118,718	173,148
Taxiway Quebec		649,080	455,217	29,898	425,319
Terminal Area Improvements		29,000,000	1,603,556	1,568,905	34,651
4001 Liberty Street Improvements		6,068,015	131,871	131,871	-
Terminal Fencing		70,220	62,221	-	62,221
15-33 Rehabilitation (Design)		8,500,000	6,896,383	6,539,009	357,374
Airfield Drainage Improvements Phase II		500,000	98,509	46,650	51,859
Taxiway Alpha		14,350,920	107,548	107,548	-
Capital repair and maintenance		2,284,436	75,318	75,318	-
MRO Hangar Development		14,900,000	-	-	-
Security upgrades		350,000	-	-	-
S ramp and Q ramp - design study		250,000			
Total expenditures		93,928,271	9,964,669	8,617,917	1,346,752
Excess (deficiency) of revenues over					
expenditures	_	(21,828,675)	(269,287)	(1,744,669)	1,475,382
Other financing sources (uses):					
Limited obligation bonds issued		17,000,000	17,000,000	-	17,000,000
Transfer from General Fund		2,477,580	326,000	-	326,000
Transfer from 2018 Pay-Go CPO		425,680	425,680	425,680	-
Transfer from 2019 Pay-Go CPO		1,925,415	1,925,415	308,077	1,617,338
Total other financing sources (uses)		21,828,675	19,677,095	733,757	18,943,338
Excess (Deficiency) of revenues and other					
financing sources over expenditures and other					
financing uses - project to date	\$_	-	19,407,808	(1,010,912)	20,418,720

2018 PAY-GO CAPITAL PROJECT ORDINANCE

A-2.9

SCHEDULE OF REVENUES, EXPENDITURES, AND CHANGES IN FUND BALANCE - BUDGET AND ACTUAL

FORSYTH COUNTY, NORTH CAROLINA

			Cumulative Total to	Activity Year Ended	Cumulative Total to
		Budget	June 30, 2022	June 30, 2022	June 30, 2021
Revenues - investment earnings	\$	247,890	247,890	1,147	246,743
Expenditures - Capital Outlay:					
Community and economic development:					
Capital repairs at Smith Reynolds Airport		724,320	724,320	585,027	139,293
General government:					
Elections equipment		1,623,776	1,623,776	-	1,623,776
Total expenditures	-	2,348,096	2,348,096	585,027	1,763,069
Deficiency of revenues over expenditures	_	(2,100,206)	(2,100,206)	(583,880)	(1,516,326)
Other financing sources (uses):					
Transfer from General Fund		9,044,122	9,044,122	-	9,044,122
Transfer from 2016 Pay-Go CPO		881,871	881,871	-	881,871
Transfer to Emergency Telephone System Fund		(173,818)	(173,818)	-	(173,818)
Transfer to 2019 Pay-Go CPO		(839,132)	(839,132)	-	(839,132)
Transfer to 2021 Pay-Go CPO		(104,525)	(104,525)	(104,525)	-
Transfer to Smith Reynolds Airport CPO		(425,680)	(425,680)	(425,680)	-
Transfer to 2020 Radio System Upgrade CPO		(6,282,632)	(6,282,632)	-	(6,282,632)
Total other financing sources	-	2,100,206	2,100,206	(530,205)	2,630,411
Excess (Deficiency) of revenues and other					
financing sources over expenditures and other					
financing uses - project to date	\$_			(1,114,085)	1,114,085

2018 FIRST AND CHESTNUT PARKING CAPITAL PROJECT ORDINANCE

A-2.10

SCHEDULE OF REVENUES, EXPENDITURES, AND CHANGES IN FUND BALANCE - BUDGET AND ACTUAL

FORSYTH COUNTY, NORTH CAROLINA

		Cumulative	Activity	Cumulative
		Total to	Year Ended	Total to
	<u>Budget</u>	June 30, 2022	June 30, 2022	June 30, 2021
Revenues	\$			
Investment earnings	225,143	225,143	1,202	223,941
Other revenue	23,847	23,847	6,750	17,097
Total revenues	248,990	248,990	7,952	241,038
Expenditures:				
Current: general government				
Purchased property services	285	285	-	285
Capital: general government				
First and Chestnut parking deck	12,405,238	12,405,238	-	12,405,238
Total expenditures	12,405,523	12,405,523	-	12,405,523
Excess (deficiency) of revenues over expenditures	(12,156,533)	(12,156,533)	7,952	(12,164,485)
Other financing sources (uses):				
General obligation bonds issued	8,500,000	7,797,747	-	7,797,747
Premium on general obligation bonds	37,719	739,972	-	739,972
Transfer to 2021 Pay-Go CPO	(697,425)	(697,425)	(697,425)	-
Transfer from (to) general fund	4,316,239	4,316,239	(183,761)	4,500,000
Total other financing sources (uses)	12,156,533	12,156,533	(881,186)	13,037,719
Excess (Deficiency) of revenues and other				
financing sources over expenditures and				
other financing uses - project to date	\$ 		(873,234)	873,234

2019 PAY-GO CAPITAL PROJECT ORDINANCE

A-2.11

SCHEDULE OF REVENUES, EXPENDITURES, AND CHANGES IN FUND BALANCE - BUDGET AND ACTUAL

FORSYTH COUNTY, NORTH CAROLINA

			Cumulative	Activity	Cumulative
			Total to	Year Ended	Total to
		<u>Budget</u>	June 30, 2022	June 30, 2022	June 30, 2021
Revenues - investment earnings	\$_	-	64,776	25,099	39,677
Expenditures:					
Capital outlay:					
General government:					
ERP system		4,415,000	1,212,471	1,109,971	102,500
Culture and recreation:					
Tanglewood clubhouse		4,560,000	-	-	-
Total expenditures	_	8,975,000	1,212,471	1,109,971	102,500
Deficiency of revenues over expenditures	_	(8,975,000)	(1,147,695)	(1,084,872)	(62,823)
Other financing sources (uses):					
Transfer from General Fund		5,756,610	5,756,610	-	5,756,610
Transfer from 2016 Pay-Go CPO		839,450	839,450	-	839,450
Transfer from 2018 Pay-Go CPO		839,132	839,132	-	839,132
Transfer from 2020 Pay-Go CPO		3,465,223	3,465,223	-	3,465,223
Transfer to 2018 Smith Reynolds Airport CPO		(1,925,415)	(1,925,415)	(308,077)	(1,617,338)
Total other financing sources		8,975,000	8,975,000	(308,077)	9,283,077
Excess (Deficiency) of revenues and other					
financing sources over expenditures and other					
financing uses - project to date	\$		7,827,305	(1,392,949)	9,220,254

2020 MOBILE EQUIPMENT REPLACEMENT CAPITAL PROJECT ORDINANCE A-2.12
SCHEDULE OF REVENUES, EXPENDITURES, AND CHANGES IN FUND BALANCE - BUDGET AND ACTUAL
FORSYTH COUNTY, NORTH CAROLINA

		<u>Budget</u>	Cumulative Total to June 30, 2022	Activity Year Ended June 30, 2022	Cumulative Total to <u>June 30, 2021</u>
Revenues:					
Intergovernmental	\$	192,800	354,655	146,248	208,407
Investment earnings		-	7,814	6,695	1,119
Other revenue		239,773	238,399	115,374	123,025
Total revenues	_	432,573	600,868	268,317	332,551
Expenditures:					
Capital outlay:					
General government - Non-emergency fleet		386,899	342,579	-	342,579
Public safety:					
Animal services		203,374	93,534	-	93,534
Emergency services		2,499,270	1,420,484	932,711	487,773
Sheriff		1,744,070	796,956	606,740	190,216
Culture and recreation - Parks and recreation		225,595	-	-	-
Community and economic development		3,111	-	-	-
Undesignated		60,000	-	-	-
Total expenditures	_	5,122,319	2,653,553	1,539,451	1,114,102
Deficiency of revenues over expenditures	_	(4,689,746)	(2,052,685)	(1,271,134)	(781,551)
Other financing sources:					
Transfer from General Fund		3,640,098	3,640,098	2,183,372	1,456,726
Transfer from 2018 Motive Equipment CPO		419,648	419,648	-	419,648
Transfer from 2020 Pay-Go CPO		630,000	630,000	-	630,000
Total other financing sources		4,689,746	4,689,746	2,183,372	2,506,374
Excess (Deficiency) of revenues and other					
financing sources over expenditures and other financing uses - project to date	\$ _	_	2,637,061	912,238	1,724,823

2020 2/3rds BONDS CAPITAL PROJECT ORDINANCE

A-2.13

SCHEDULE OF REVENUES, EXPENDITURES, AND CHANGES IN FUND BALANCE - BUDGET AND ACTUAL

FORSYTH COUNTY, NORTH CAROLINA

From Project Inception and for the Year Ended June 30, 2022

		Cumulative Total to	Activity Year Ended	Cumulative Total to
	Budget	June 30, 2022	June 30, 2022	June 30, 2021
Revenues - investment earnings	\$	6,129	6,059	70
Expenditures:				
Capital outlay:				
General government	2,000,000	200,227	200,227	-
Culture and recreation	1,800,000	122,365	122,365	
Total expenditures	3,800,000	322,592	322,592	
Excess (deficiency) of revenues over expenditures	(3,800,000)	(316,463)	(316,533)	70
Other financing sources (uses):				
General obligation bonds issued	4,000,000	3,531,081	-	3,531,081
Premium on general obligation bonds	-	470,091	-	470,091
Transfer to 2022 Belews Lake Park CPO	(200,000)	(200,000)	(200,000)	-
Total other financing sources (uses)	3,800,000	3,801,172	(200,000)	4,001,172
Excess (Deficiency) of revenues and other				
financing sources over expenditures and other				
financing uses - project to date	\$	3,484,709	(516,533)	4,001,242

2020 RADIO SYSTEM UPGRADE CAPITAL PROJECT ORDINANCE

A-2.14

SCHEDULE OF REVENUES, EXPENDITURES, AND CHANGES IN FUND BALANCE - BUDGET AND ACTUAL

FORSYTH COUNTY, NORTH CAROLINA

			Cumulative	Activity	Cumulative
			Total to	Year Ended	Total to
		<u>Budget</u>	June 30, 2022	June 30, 2022	June 30, 2021
Revenues - investment earnings	\$_	-	29,496	26,639	2,857
Expenditures:					
Capital outlay:					
Public Safety	_	9,188,455	73,081	29,146	43,935
Total expenditures	-	9,188,455	73,081	29,146	43,935
Deficiency of revenues over expenditures	_	(9,188,455)	(43,585)	(2,507)	(41,078)
Other financing sources (uses):					
Transfer from General Fund		2,905,823	2,892,023	-	2,892,023
Transfer from 2018 Pay-Go CPO	_	6,282,632	6,282,632		6,282,632
Total other financing sources (uses)	_	9,188,455	9,174,655	_	9,174,655
Excess (Deficiency) of revenues and other					
financing sources over expenditures and other					
financing uses - project to date	\$	-	9,131,070	(2,507)	9,133,577

2020 PAY-GO CAPITAL PROJECT ORDINANCE

A-2.15

SCHEDULE OF REVENUES, EXPENDITURES, AND CHANGES IN FUND BALANCE - BUDGET AND ACTUAL

FORSYTH COUNTY, NORTH CAROLINA

		Cumulative	Activity	Cumulative
		Total to	Year Ended	Total to
	<u>Budget</u>	<u>June 30, 2022</u>	<u>June 30, 2022</u>	<u>June 30, 2021</u>
Revenues - investment earnings		25,257	22,499	2,758
Expenditures:				
Capital outlay:				
General government - WSFCS colocation	3,719,000	730,496	730,496	-
Public safety				
EMS defibrillator replacement	642,775	642,775	642,775	-
Public safety center upfit/WSPD colocation	1,100,000	-	-	-
Human services	1,000,000	-	-	-
Unallocated	550,461	-	-	-
Total expenditures	7,012,236	1,373,271	1,373,271	
Excess (deficiency) of revenues over	(7,012,236)	(1,348,014)	(1,350,772)	2,758
expenditures		(2)0 (0)02 ()		
Other financing sources (uses):				
Transfer from General Fund	15,724,917	15,724,917	2,819,000	12,905,917
Transfer to 2019 Pay-Go CPO	(3,465,223)	(3,465,223)	-	(3,465,223)
Transfer to 2020 Mobile Equip Replacement CPO	(630,000)	(630,000)	-	(630,000)
Transfer to 2021 Pay-Go CPO	(2,617,458)	(2,617,458)	(2,617,458)	-
Transfer to 2022 Belews Lake Park CPO	(2,000,000)	(2,000,000)	(2,000,000)	
Total other financing sources	7,012,236	7,012,236	(1,798,458)	8,810,694
Excess (Deficiency) of revenues and other				
financing sources over expenditures and other				
financing uses - project to date	·	5,664,222	(3,149,230)	8,813,452

2021 PAY-GO CAPITAL PROJECT ORDINANCE

A-2.16

SCHEDULE OF REVENUES, EXPENDITURES, AND CHANGES IN FUND BALANCE - BUDGET AND ACTUAL

FORSYTH COUNTY, NORTH CAROLINA

	<u>Budget</u>	Cumulative Total to June 30, 2022	Activity Year Ended June 30, 2022	Cumulative Total to June 30, 2021
Revenues:				
Intergovernmental \$	550,000	-	-	-
Investment earnings	4,876	4,606	4,606	-
Total revenues	554,876	4,606	4,606	
Expenditures:				
Capital outlay:				
General government	250,000	23,800	23,800	-
Education	2,400,000	-	-	-
Human services	33,335	-	-	-
Culture and recreation:				
Pickleball courts	200,000	-	-	-
Unallocated	1,100,000	-	-	-
Unallocated	2,198,432	-	-	-
Total expenditures	6,181,767	23,800	23,800	
Deficiency of revenues over expenditures	(5,626,891)	(19,194)	(19,194)	
Other financing sources (uses):				
Transfer from General Fund	1,936,497	1,936,497	1,936,497	-
Transfer from 2018 Pay-Go CPO	104,525	104,525	104,525	-
Transfer from 2020 Pay-Go CPO	2,617,458	2,617,458	2,617,458	-
Transfer from 2018 First and Chestnut Parking CPO	697,425	697,425	697,425	-
Transfer from 2016 2/3s Bonds CPO	58,949	50,027	50,027	-
Transfer from 2011 Library Bond CPO	212,037	212,037	212,037	-
Total other financing sources	5,626,891	5,617,969	5,617,969	
Excess (Deficiency) of revenues and other financing sources over expenditures and other				
financing uses - project to date \$	-	5,598,775	5,598,775	

2022 BELEWS LAKE PARK CAPITAL PROJECT ORDINANCE

A-2.17

SCHEDULE OF REVENUES, EXPENDITURES, AND CHANGES IN FUND BALANCE - BUDGET AND ACTUAL

FORSYTH COUNTY, NORTH CAROLINA

			Cumulative	Activity	Cumulative
			Total to	Year Ended	Total to
		<u>Budget</u>	June 30, 2022	June 30, 2022	June 30, 2021
Revenues:					
Intergovernmental	\$	3,500,000	130,535	130,535	-
Investment earnings		<u>-</u>	5,714	5,714	
Total revenues		3,500,000	136,249	136,249	_
Expenditures:					
Capital outlay - culture and recreation		5,700,000	130,535	130,535	-
Total expenditures		5,700,000	130,535	130,535	
Excess (deficiency) of revenues over expenditures	_	(2,200,000)	5,714	5,714	
Other financing sources (uses):					
Transfer from 2020 Pay-Go CPO		2,000,000	2,000,000	2,000,000	-
Transfer from 2020 2/3s Bonds CPO		200,000	200,000	200,000	-
Total other financing sources		2,200,000	2,200,000	2,200,000	
Excess (Deficiency) of revenues and other financing sources over expenditures and other					
financing uses - project to date	\$_	-	2,205,714	2,205,714	

EDUCATION FACILITIES CAPITAL PROJECTS FUND

A-3

SCHEDULE OF REVENUES, EXPENDITURES, AND CHANGES IN FUND BALANCE - BUDGET AND ACTUAL

FORSYTH COUNTY, NORTH CAROLINA

			Cumulative	Activity	Cumulative
			Total to	Year Ended	Total to
		<u>Budget</u>	June 30, 2022	June 30, 2022	June 30, 2021
Revenues:					
Intergovernmental	\$	1,200,000	-	-	-
Investment earnings	_	965,116	5,012,311	217,026	4,795,285
Total revenues	_	2,165,116	5,012,311	217,026	4,795,285
Expenditures:					
Current:					
Debt service - interest and other charges		965,116	602,516	-	602,516
Intergovernmental - education:					
Forsyth Technical Community College		69,600,000	19,979,841	4,426,810	15,553,031
Winston-Salem/Forsyth County Schools		387,528,371	225,635,158	40,198,199	185,436,959
Total expenditures	=	458,093,487	246,217,515	44,625,009	201,592,506
Excess (deficiency) of revenues					
over expenditures	_	(455,928,371)	(241,205,204)	(44,407,983)	(196,797,221)
Other financing sources:					
General obligation bonds issued		445,100,000	330,646,653	-	330,646,653
Premium on general obligation bonds		-	28,017,569	-	28,017,569
Transfers in		10,910,000	10,410,000	1,735,000	8,675,000
Transfers out	_	(81,629)	(80,601)		(80,601)
Total other financing sources (uses)	-	455,928,371	368,993,621	1,735,000	367,258,621
Net change in fund balance	\$ =		127,788,417	(42,672,983)	170,461,400
Fund balance - June 30, 2021				170,461,400	
Fund balance - June 30, 2022			\$	127,788,417	

2016 WINSTON-SALEM/FORSYTH COUNTY SCHOOLS CAPITAL MAINTENANCE CAPITAL PROJECT ORDINANCE

A-3.1

SCHEDULE OF REVENUES, EXPENDITURES, AND CHANGES IN FUND BALANCE - BUDGET AND ACTUAL

FORSYTH COUNTY, NORTH CAROLINA

From Project Inception and for the Year Ended June 30, 2022

		Cumulative	Activity	Cumulative
		Total to	Year Ended	Total to
	<u>Budget</u>	June 30, 2022	June 30, 2022	June 30, 2021
Revenues - investment earnings \$		218,810	1,232	217,578
Expenditures:				
Current - intergovernmental - education	11,888,371	11,684,956	53,513	11,631,443
Total expenditures	11,888,371	11,684,956	53,513	11,631,443
Deficiency of revenues over expenditures	(11,888,371)	(11,466,146)	(52,281)	(11,413,865)
Other financing sources (uses):				
General obligation bonds issued	8,500,000	8,006,766	-	8,006,766
Premium on general obligation bonds	-	493,790	-	493,790
Transfer from General Fund	3,470,000	3,470,000	-	3,470,000
Transfer to Public School Building Capital Fund	(81,629)	(80,601)	-	(80,601)
Total other financing sources	11,888,371	11,889,955	-	11,889,955
Excess (Deficiency) of revenues and other				
financing sources over expenditures and other				
financing uses - project to date \$	<u>-</u>	423,809	(52,281)	476,090

2016 SCHOOLS FACILITIES CAPITAL PROJECT ORDINANCE

A-3.2

SCHEDULE OF REVENUES, EXPENDITURES, AND CHANGES IN FUND BALANCE - BUDGET AND ACTUAL

FORSYTH COUNTY, NORTH CAROLINA

		Cumulative Total to	Activity Year Ended	Cumulative Total to
	<u>Budget</u>	June 30, 2022	June 30, 2022	June 30, 2021
Revenues:	\$			
Intergovernmental	1,200,000	-	-	-
Investment earnings	813,953	3,422,252	133,488	3,288,764
Total revenues	2,013,953	3,422,252	133,488	3,288,764
Expenditures:				
Debt service - interest and other charges	813,953	525,093	-	525,093
Current - intergovernmental - education	351,200,000	198,477,576	35,870,449	162,607,127
Total expenditures	352,013,953	199,002,669	35,870,449	163,132,220
Deficiency of revenues over expenditures	(350,000,000)	(195,580,417)	(35,736,961)	(159,843,456)
Other financing sources:				
General obligation bonds issued	350,000,000	254,706,056	-	254,706,056
Premium on general obligation bonds	-	21,244,398	-	21,244,398
Total other financing sources	350,000,000	275,950,454	-	275,950,454
Excess (Deficiency) of revenues and other				
financing sources over expenditures and other				
financing uses - project to date	\$	80,370,037	(35,736,961)	116,106,998

A-3.3

2016 FORSYTH TECHNICAL COMMUNITY COLLEGE FACILITIES CAPITAL PROJECT ORDINANCE

SCHEDULE OF REVENUES, EXPENDITURES, AND CHANGES IN FUND BALANCE - BUDGET AND ACTUAL

FORSYTH COUNTY, NORTH CAROLINA

From Project Inception and for the Year Ended June 30, 2022

		Cumulative Total to	Activity Year Ended	Cumulative Total to
	<u>Budget</u>	June 30, 2022	June 30, 2022	June 30, 2021
Revenues - investment earnings	\$ 151,163	1,125,938	60,813	1,065,125
Expenditures:				
Debt service - interest and other charges	151,163	77,423	-	77,423
Current - intergovernmental - education	65,000,000	16,495,512	3,095,617	13,399,895
Total expenditures	65,151,163	16,572,935	3,095,617	13,477,318
Deficiency of revenues over expenditures	(65,000,000)	(15,446,997)	(3,034,804)	(12,412,193)
Other financing sources:				
General obligation bonds issued	65,000,000	48,492,186	-	48,492,186
Premium on general obligation bonds	-	4,069,936	-	4,069,936
Total other financing sources	65,000,000	52,562,122		52,562,122
Excess (Deficiency) of revenues and other				
financing sources over expenditures and other				
financing uses - project to date	\$ -	37,115,125	(3,034,804)	40,149,929

2018 WINSTON-SALEM/FORSYTH COUNTY SCHOOLS CAPITAL MAINTENANCE CAPITAL PROJECT ORDINANCE

A-3.4

 ${\bf SCHEDULE\ OF\ REVENUES,\ EXPENDITURES,\ AND\ CHANGES\ IN\ FUND\ BALANCE\ -\ BUDGET\ AND\ ACTUAL}$

FORSYTH COUNTY, NORTH CAROLINA

		<u>Budget</u>	Cumulative Total to June 30, 2022	Activity Year Ended June 30, 2022	Cumulative Total to June 30, 2021
Revenues - investment earnings	\$		187,586	4,543	183,043
Expenditures:					
Current - intergovernmental - education		11,970,000	10,692,331	424,388	10,267,943
Total expenditures		11,970,000	10,692,331	424,388	10,267,943
Deficiency of revenues over expenditures	_	(11,970,000)	(10,504,745)	(419,845)	(10,084,900)
Other financing sources (uses):					
General obligation bonds issued		8,500,000	7,797,747	-	7,797,747
Premium on general obligation bonds		-	739,972	-	739,972
Transfer from General Fund	_	3,470,000	3,470,000		3,470,000
Total other financing sources	_	11,970,000	12,007,719		12,007,719
Excess (Deficiency) of revenues and other financing sources over expenditures and other					
financing uses - project to date	\$ =		1,502,974	(419,845)	1,922,819

2018 FORSYTH TECHNICAL COMMUNITY COLLEGE CAPITAL MAINTENANCE CAPITAL PROJECT ORDINANCE

A-3.5

SCHEDULE OF REVENUES, EXPENDITURES, AND CHANGES IN FUND BALANCE - BUDGET AND ACTUAL

FORSYTH COUNTY, NORTH CAROLINA

From Project Inception and for the Year Ended June 30, 2022

			Cumulative	Activity	Cumulative
			Total to	Year Ended	Total to
		<u>Budget</u>	June 30, 2022	June 30, 2022	June 30, 2021
Revenues - investment earnings	\$_	<u>-</u>	40,544	290	40,254
Expenditures:					
Current - intergovernmental - education	_	2,300,000	2,169,905	75,318	2,094,587
Total expenditures	_	2,300,000	2,169,905	75,318	2,094,587
Deficiency of revenues over expenditures	_	(2,300,000)	(2,129,361)	(75,028)	(2,054,333)
Other financing sources:					
General obligation bonds issued		2,300,000	2,109,978	-	2,109,978
Premium on general obligation bonds		-	200,228	-	200,228
Total other financing sources		2,300,000	2,310,206	-	2,310,206
Excess (Deficiency) of revenues and other					
financing sources over expenditures and other					
financing uses - project to date	\$		180,845	(75,028)	255,873

2020 WINSTON-SALEM/FORSYTH COUNTY SCHOOLS CAPITAL MAINTENANCE CAPITAL PROJECT ORDINANCE

A-3.6

SCHEDULE OF REVENUES, EXPENDITURES, AND CHANGES IN FUND BALANCE - BUDGET AND ACTUAL

FORSYTH COUNTY, NORTH CAROLINA

			Cumulative	Activity	Cumulative
			Total to	Year Ended	Total to
		<u>Budget</u>	June 30, 2022	June 30, 2022	June 30, 2021
Revenues - investment earnings	\$_	_	14,779	14,298	481
Expenditures:					
Current - intergovernmental - education	_	12,470,000	4,780,295	3,849,849	930,446
Total expenditures	-	12,470,000	4,780,295	3,849,849	930,446
Deficiency of revenues over expenditures	-	(12,470,000)	(4,765,516)	(3,835,551)	(929,965)
Other financing sources (uses):					
General obligation bonds issued		8,500,000	7,503,548	-	7,503,548
Premium on general obligation bonds		-	998,943	-	998,943
Transfer from General Fund		3,470,000	3,470,000	1,735,000	1,735,000
Transfer from 2020 Pay-Go CPO		500,000	-	-	-
Total other financing sources	-	12,470,000	11,972,491	1,735,000	10,237,491
Excess (Deficiency) of revenues and other					
financing sources over expenditures and other					
financing uses - project to date	\$		7,206,975	(2,100,551)	9,307,526

2020 FORSYTH TECHNICAL COMMUNITY COLLEGE CAPITAL MAINTENANCE CAPITAL PROJECT ORDINANCE

A-3.7

SCHEDULE OF REVENUES, EXPENDITURES, AND CHANGES IN FUND BALANCE - BUDGET AND ACTUAL

FORSYTH COUNTY, NORTH CAROLINA

		Budget	Cumulative Total to June 30, 2022	Activity Year Ended June 30, 2022	Cumulative Total to June 30, 2021
Revenues - investment earnings	\$_	-	2,402	2,362	40
Expenditures:					
Current - intergovernmental - education		2,300,000	1,314,424	1,255,875	58,549
Total expenditures	_	2,300,000	1,314,424	1,255,875	58,549
Deficiency of revenues over expenditures	_	(2,300,000)	(1,312,022)	(1,253,513)	(58,509)
Other financing sources:					
General obligation bonds issued		2,300,000	2,030,372	-	2,030,372
Premium on general obligation bonds		-	270,302	-	270,302
Total other financing sources	_	2,300,000	2,300,674		2,300,674
Excess (Deficiency) of revenues and other					
financing sources over expenditures and other					
financing uses - project to date	\$ _		988,652	(1,253,513)	2,242,165

SCHEDULE OF REVENUES, EXPENDITURES, AND CHANGES IN FUND BALANCE - BUDGET AND ACTUAL

A-4

FORSYTH COUNTY, NORTH CAROLINA

For the Fiscal Year Ended June 30, 2022

		Budgeted	Amounts	Actual	Variance with Final
		<u>Original</u>	<u>Final</u>	<u>Amounts</u>	<u>Budget</u>
Revenues - investment earnings	\$	-	-	31,134	31,134
Expenditures - Budget reserve	_	1,744,412	1,197,610		1,197,610
Deficiency of revenues over expenditures	_	(1,744,412)	(1,197,610)	31,134	1,228,744
Other financing sources (uses):					
Transfers in - General Fund		74,602,784	36,975,073	37,383,166	408,093
Transfers out - Debt Service Fund	_	(77,047,172)	(80,747,172)	(76,755,875)	3,991,297
Total other financing sources (uses)	_	(2,444,388)	(43,772,099)	(39,372,709)	4,399,390
Net change in fund balance	\$_	(4,188,800)	(44,969,709)	(39,341,575)	5,628,134
Fund balance - June 30, 2021				39,341,575	
Fund balance - June 30, 2022			\$	-	

DEBT SERVICE FUND A-5

SCHEDULE OF REVENUES, EXPENDITURES, AND CHANGES IN FUND BALANCE - BUDGET AND ACTUAL

FORSYTH COUNTY, NORTH CAROLINA

For the Fiscal Year Ended June 30, 2022

		Budgeted A	<u>Final</u>	Actual Amounts	Variance with Final Budget
Revenues - intergovernmental	\$	1,195,146	1,195,146	1,483,826	288,680
Expenditures:					
Debt service:					
General obligation bonds:					
Principal		43,830,000	43,830,000	43,830,000	-
Interest and other charges		22,286,774	22,386,006	22,286,770	99,236
Limited obligation bonds, installment pur and certificates of participation:	chases				
Principal		11,983,650	12,743,650	12,363,650	380,000
Interest and other charges		3,791,894	3,090,762	3,444,760	(353,998)
Total expenditures	_	81,892,318	82,050,418	81,925,180	125,238
Deficiency of revenues over expenditure	es _	(80,697,172)	(80,855,272)	(80,441,354)	413,918
Other financing sources:					
Transfers in:					
State Public School Building Capital Fund		3,650,000	3,650,000	3,648,510	(1,490)
Capital Reserve Fund	_	77,047,172	77,147,172	76,755,875	(391,297)
Total other financing sources (uses)	_	80,697,172	80,797,172	80,404,385	(392,787)
Net change in fund balance	\$ _	-	(58,100)	(36,969)	21,131
Fund balance - June 30, 2021			<u>-</u>	36,969	
Fund balance - June 30, 2022			\$	-	

FORSYTH COUNTY, NORTH CAROLINA

			Cumulative Total to	Activity Year Ended	Cumulative Total to
		<u>Budget</u>	June 30, 2022	June 30, 2022	June 30, 2021
Revenues:					
Intergovernmental:					
Emergency Rental Assistance Program - County	\$	4,052,179	4,046,365	3,663,634	382,731
Emergency Rental Assistance Program 2 - County		3,206,300	2,971,093	2,971,093	-
Emergency Rental Assistance Program 1 - State		16,059,465	15,879,543	15,879,543	-
Emergency Rental Assistance Program 2 - State		12,618,151	79,563	79,563	-
Emergency Rental Assistance Program - City		6,730,523	6,360,872	4,919,770	1,441,102
Coronavirus Local Fiscal Recovery Funds		74,256,322	9,549,143	9,549,143	-
Low Income Energy Assistance Program		2,560,630	2,214,014	2,214,014	-
Investment earnings			(132,007)	(137,062)	5,055
Total revenues	-	119,483,570	40,968,586	39,139,698	1,828,888
Expenditures:					
Current - human services:					
Emergency Rental Assistance Program - County		4,052,179	4,046,365	3,663,634	382,731
Emergency Rental Assistance Program 2 - County		3,206,300	2,972,888	2,972,888	-
Emergency Rental Assistance Program 1 - State		16,059,465	15,879,543	15,879,543	-
Emergency Rental Assistance Program 2 - State		12,618,151	79,562	79,562	-
Emergency Rental Assistance Program - City		6,730,523	6,359,495	4,918,393	1,441,102
Coronavirus Local Fiscal Recovery Funds		55,847,937	3,270,010	3,270,010	-
Low Income Energy Assistance Program		2,560,630	2,214,014	2,214,014	-
Capital outlay - public safety					
Coronavirus Local Fiscal Recovery Funds		214,240	179,083	179,083	
Total expenditures		101,289,425	35,000,960	33,177,127	1,823,833
Excess (deficiency) of revenues					
over expenditures		18,194,145	5,967,626	5,962,571	5,055
Other financing uses - transfer to general fund	•	(18,194,145)	(6,064,715)	(6,064,715)	
Net change in fund balance	\$		(97,089)	(102,144)	5,055
Fund balance - June 30, 2021, restated (note 5g)				5,055	
Fund balance - June 30, 2022			\$	(97,089)	

Nonmajor Governmental Funds

Special Revenue Funds

Special revenue funds are used to account for specific revenues that are legally restricted to expenditure for particular purposes.

Fire Tax Districts Fund – This fund is used to account for property tax collections and other revenue sources for distribution to the County's twenty-three fire tax districts and one service district.

Law Enforcement Equitable Distribution Fund – This fund is used to account for the expenditure of funds distributed to the County through the federal Equitable Sharing Program and from the North Carolina unauthorized substance tax. Expenditures are restricted to law enforcement purposes.

Emergency Telephone System Fund – The Emergency Telephone System Fund accounts for distributions to the County from the 911 Fund administered by the State 911 Board. Use of the funds is restricted to allowable expenditures in support of the County 911 system, as specified by State statute.

Moser Bequest for Care of Elderly – This fund accounts for the bequest of Odis Moser to the Forsyth County Social Services Department, the use of which is restricted for the care of the elderly.

State Public School Building Capital Fund – This fund is used to account for capital expenditures by the Winston-Salem/Forsyth County Schools, financed by grant monies from the State Public School Building Capital Fund, transfers from the Schools Facilities Funds, and lottery proceeds, and for transfers to the General Fund of lottery proceeds approved to fund debt service.

Community Development Projects Fund – This fund accounts for the use of state and federal grants for rehabilitation and reconstruction of substandard dwellings in Forsyth County, down-payment assistance for Forsyth County citizens who meet eligibility requirements, and other housing rehabilitation and first-time home buyer related purposes.

Justice Assistance Fund – This fund accounts for Edward Byrne Memorial Justice Assistance grants and the 2020 Coronavirus Emergency Supplemental Program grant from the U.S Department of Justice, Bureau of Justice Assistance.

Opioid Settlement Fund – Along with numerous local governments across the nation, the County filed a lawsuit against opioid manufacturers and pharmaceutical distribution companies to hold them accountable for the opioid epidemic. This fund accounts for the County's share of settlement proceeds from such lawsuits which are to be used for opioid-related remediation efforts.

COMBINING BALANCE SHEET

B-1

NONMAJOR GOVERNMENTAL FUNDS

FORSYTH COUNTY, NORTH CAROLINA June 30, 2022

		Special <u>Revenue</u>
ASSETS		
Cash and cash equivalents / investments	\$	5,624,697
Investments - restricted		-
Receivables (net):		
Property taxes		65,626
Accounts		-
Accrued interest		8,347
Due from other governments	_	1,121,632
Total assets	\$_	6,820,302
LIABILITIES AND FUND BALANCES		
Liabilities:		
Accounts payable and accrued liabilities	\$	159,409
Due to other funds		10,272
Unearned revenue	_	759,222
Total liabilities	_	928,903
Deferred Inflows of Resources:		
Unavailable taxes		65,626
Unavailable other revenue	_	11,923
Total deferred inflows of resources	_	77,549
Fund balances:		
Restricted for:		
Stabilization by state statute		1,232,280
Public safety		3,922,277
Human services		299,668
Housing and community redevelopment		359,625
Capital projects		-
Committed for capital projects		-
Unassigned		-
Total fund balances	_	5,813,850
Total liabilities, deferred inflows of	_	
resources and fund balances	\$_	6,820,302

B-2

COMBINING STATEMENT OF REVENUES, EXPENDITURES, AND CHANGES IN FUND BALANCES

NONMAJOR GOVERNMENTAL FUNDS

FORSYTH COUNTY, NORTH CAROLINA

For the Fiscal Year Ended June 30, 2022

		Special <u>Revenue</u>
Revenues:		
Taxes:		
Property	\$	10,998,076
Local option sales taxes		3,024,512
Total taxes		14,022,588
Intergovernmental		5,297,021
Investment earnings		15,731
Other		263,305
Total revenues	_	19,598,645
Expenditures:		
Current:		
General government		-
Public safety		10,722,029
Human services		4,332
Community and economic development		732,563
Intergovernmental - education		-
Capital outlay		30,958
Total expenditures		11,489,882
Excess (deficiency) of revenues over expenditures		8,108,763
Other financing sources (uses):		
Other long-term borrowing		-
Transfers in		47,950
Transfers out		(7,338,692)
Total other financing sources (uses)	_	(7,290,742)
Net change in fund balances		818,021
Fund balance - June 30, 2021		4,995,829
Fund balance - June 30, 2022	\$	5,813,850

COMBINING BALANCE SHEET NONMAJOR SPECIAL REVENUE FUNDS

C-1

FORSYTH COUNTY, NORTH CAROLINA

June 30, 2022

		Fire Tax Districts	Law Enforcement Equitable Distribution	Emergency Telephone System	Moser Bequest for Care of Elderly	Community Development Projects	Justice Assistance	Opioid Settlement	Total
ASSETS		Districts	Distribution	<u> System</u>	or Liderry	riojects	Assistance	<u> Jettiement</u>	Iotai
Cash and cash equivalents / investments	\$	757,226	998,641	2,029,633	300,499	483,098	296,370	759,230	5,624,697
Receivables (net):	Ċ	, ,	,-	,,	,	,	, .		,,,,,,,,,,,,,,,,,,,,,,,,,,,,,,,,,,,,,,,
Property taxes		65,626	-	-	-	-	-	-	65,626
Accrued interest		1,236	1,620	2,978	443	581	800	689	8,347
Due from other governments		905,306	8,622	32,008	-	174,829	867	-	1,121,632
Total assets	\$	1,729,394	1,008,883	2,064,619	300,942	658,508	298,037	759,919	6,820,302
LIABILITIES AND FUND BALANCES	=								
Liabilities:									
Accounts payable and									
accrued liabilities	\$	103,818	_	_	839	27,692	27,060	-	159,409
Due to other funds	•	-	-	-	-	10,272	-	-	10,272
Unearned revenue		-	-	-	-	· -	-	759,222	759,222
Total liabilities	-	103,818			839	37,964	27,060	759,222	928,903
Deferred Inflows of Resources:	_	<u> </u>				· · · · · · · · · · · · · · · · · · ·			
Unavailable taxes		65,626	-	-	-	-	-	-	65,626
Unavailable other revenue		11,923	-	-	-	-	-	-	11,923
Total deferred inflows of resources		77,549							77,549
Fund balances:									
Restricted for:									
Stabilization by state statute		894,619	10,242	34,986	443	260,919	30,382	689	1,232,280
Public safety		653,408	998,641	2,029,633	-	· -	240,595	-	3,922,277
Human services		-	· -	=	299,660	-	-	8	299,668
Community and economic development		-	-	-	-	359,625	-	-	359,625
Total fund balances	-	1,548,027	1,008,883	2,064,619	300,103	620,544	270,977	697	5,813,850
Total liabilities, deferred inflows of	-								
resources and fund balances	\$	1,729,394	1,008,883	2,064,619	300,942	658,508	298,037	759,919	6,820,302

COMBINING STATEMENT OF REVENUES, EXPENDITURES, AND CHANGES IN FUND BALANCES NONMAJOR SPECIAL REVENUE FUNDS

FORSYTH COUNTY, NORTH CAROLINA For the Fiscal Year Ended June 30, 2022

Tot the risear real Ended Julie 30, 2022	Fire Tax <u>Districts</u>	Law Enforcement Equitable <u>Distribution</u>	Emergency Telephone <u>System</u>	Moser Bequest for Care of Elderly	State Public School Building <u>Capital</u>	Community Development Projects	Justice <u>Assistance</u>	Opioid <u>Settlement</u>	<u>Total</u>
Revenues:									
Taxes:									
Property	\$ 10,998,076	-	-	-	-	-	-	-	10,998,076
Local option sales taxes	3,024,512	-	-	-	-	-	-	-	3,024,512
Intergovernmental	-	161,376	313,896	-	3,648,510	731,422	441,817	-	5,297,021
Investment earnings	3,075	3,147	5,882	882	-	1,420	628	697	15,731
Other	_		-	-	-	263,305	_		263,305
Total revenues	14,025,663	164,523	319,778	882	3,648,510	996,147	442,445	697	19,598,645
Expenditures:									
Current:									
Public safety	10,460,062	-	121,457	-	-	-	140,510	-	10,722,029
Human services	-	-	-	4,332	-	-	-	-	4,332
Community and economic development	-	-	-	-	-	732,563	-	-	732,563
Capital outlay - public safety	-	-	-	-	-	-	30,958		30,958
Total expenditures	10,460,062	_	121,457	4,332	-	732,563	171,468	_	11,489,882
Excess (deficiency) of revenues over expenditures	3,565,601	164,523	198,321	(3,450)	3,648,510	263,584	270,977	697	8,108,763
Other financing sources (uses):									
Transfers in - general fund	-	-	-	-	-	47,950	-	-	47,950
Transfers out:									
General Fund	(3,391,364)	(125,000)	(173,818)	-	-	-	-	-	(3,690,182)
Debt Service Fund	-	-	-	-	(3,648,510)	-	-	-	(3,648,510)
Total other financing sources (uses)	(3,391,364)	(125,000)	(173,818)	-	(3,648,510)	47,950	-		(7,290,742)
Net change in fund balances	174,237	39,523	24,503	(3,450)	-	311,534	270,977	697	818,021
Fund balance - June 30, 2021	1,373,790	969,360	2,040,116	303,553		309,010			4,995,829
Fund balance - June 30, 2022	\$ 1,548,027	1,008,883	2,064,619	300,103	-	620,544	270,977	697	5,813,850

FIRE TAX DISTRICTS FUND

C-3

SCHEDULE OF REVENUES, EXPENDITURES, AND CHANGES IN FUND BALANCE - BUDGET AND ACTUAL

FORSYTH COUNTY, NORTH CAROLINA

For the Fiscal Year Ended June 30, 2022

Page 1 of 2

	Rudgeted	Budgeted Amounts		Variance with Final
	Original	Final	Actual Amounts	Budget
Revenues:	<u>Original</u>	<u>1 mai</u>	Amounts	Duager
Taxes:				
	\$ 10,713,031	10,713,031	10,998,076	285,045
Local option sales taxes	2,674,413	2,958,413	3,024,512	66,099
Total taxes	13,387,444	13,671,444	14,022,588	351,144
Investment earnings			3,075	3,075
Total revenues	13,387,444	13,671,444	14,025,663	354,219
Expenditures - current - public safety:				
Beeson's Cross Roads	367,686	367,686	367,686	-
Beeson's Cross Roads Service	40,487	40,487	40,487	-
Belews Creek	470,960	470,960	470,960	-
City View	48,386	48,386	48,386	-
Clemmons	1,913,776	1,913,776	1,913,776	-
Forest Hill	13,302	13,302	13,302	-
Griffith	177,333	177,333	177,333	-
Gumtree	86,709	86,709	86,709	-
Horneytown	384,813	384,813	384,593	220
King (Forsyth County)	595,120	595,120	595,120	-
Lewisville	1,721,909	1,721,909	1,721,909	-
Mineral Springs	245,289	245,289	245,289	-
Mineral Springs Service	9,451	9,451	9,426	25
Mount Tabor	92,393	92,393	92,393	-
Old Richmond	523,666	523,666	523,666	-
Piney Grove	1,008,262	1,008,262	1,008,262	-
Rural Hall	575,412	575,412	575,412	-
Salem Chapel	113,077	113,077	113,077	-
South Fork	6,022	6,022	6,022	-
Talley's Crossing	231,232	231,232	231,232	-
Triangle	134,808	140,996	140,996	-
Union Cross	394,421	394,421	394,421	-
Vienna	775,795	775,795	775,795	-
Walkertown	455,505	455,505	455,505	-
West Bend	68,305	68,305	68,305	
Total expenditures	10,454,119	10,460,307	10,460,062	245
Excess of revenues over expenditures	2,933,325	3,211,137	3,565,601	354,464

FIRE TAX DISTRICTS FUND

C-3

SCHEDULE OF REVENUES, EXPENDITURES, AND CHANGES IN FUND BALANCE - BUDGET AND ACTUAL

FORSYTH COUNTY, NORTH CAROLINA For the Fiscal Year Ended June 30, 2022

Page 2 of 2

		Dudastad	A a	Actual	Variance with Final
		Budgeted Description	Final	Actual	Budget
				<u></u>	
Other financing uses - transfers out-					
General Fund: Beeson's Cross Roads		(02.000)	(02.000)	(04 522)	1 227
		(83,860)	(92,860)	(91,523)	1,337
Beeson's Cross Roads Service		(9,111)	(11,111)	(9,942)	1,169
Belews Creek		(109,756)	(120,756)	(120,226)	530
City View		(11,814)	(13,814)	(12,991)	823
Clemmons		(451,732)	(495,732)	(495,200)	532
Countywide Fire Service		(767,226)	(784,226)	(680,925)	103,301
Forest Hill		(3,316)	(4,316)	(3,754)	562
Griffith		(41,102)	(46,102)	(44,738)	1,364
Gumtree		(19,163)	(22,163)	(21,075)	1,088
Horneytown		(86,901)	(96,901)	(95,898)	1,003
King of Forsyth County		(156,592)	(170,592)	(170,048)	544
Lewisville		(408,753)	(448,753)	(447,887)	866
Mineral Springs		(56,704)	(63,704)	(62,699)	1,005
Mineral Springs Service		(3,546)	(4,546)	(3,560)	986
Mount Tabor		(23,919)	(26,919)	(26,312)	607
Old Richmond		(120,977)	(133,977)	(132,823)	1,154
Piney Grove		(233,859)	(257,859)	(256,390)	1,469
Rural Hall		(138,166)	(151,166)	(149,896)	1,270
Salem Chapel		(29,712)	(33,712)	(32,656)	1,056
South Fork		(1,481)	(2,481)	(1,658)	823
Talley's Crossing		(54,172)	(61,172)	(60,270)	902
Triangle		(31,268)	(35,268)	(34,115)	1,153
Union Cross		(92,400)	(102,400)	(101,153)	1,247
Vienna		(179,280)	(197,280)	(196,449)	831
Walkertown		(105,361)	(124,361)	(123,705)	656
West Bend		(14,080)	(16,080)	(15,471)	609
Total other financing uses	-	(3,234,251)	(3,518,251)	(3,391,364)	126,887
Net change in fund balance	\$_	(300,926)	(307,114)	174,237	481,351
Fund balance - June 30, 2021				1,373,790	
Fund balance - June 30, 2022			\$	1,548,027	

LAW ENFORCEMENT EQUITABLE DISTRIBUTION FUND

C-4

SCHEDULE OF REVENUES, EXPENDITURES, AND CHANGES IN FUND BALANCE - BUDGET AND ACTUAL

FORSYTH COUNTY, NORTH CAROLINA

For the Fiscal Year Ended June 30, 2021

		Budgeted A	Amounts	Actual	Variance with Final
		Original	<u>Final</u>	<u>Amounts</u>	<u>Budget</u>
Revenues:					
Intergovernmental	\$	-	-	161,376	161,376
Investment earnings		-	-	3,147	3,147
Total revenues		-	-	164,523	164,523
Other financing uses:					
Transfer to General Fund	_	(125,000)	(140,000)	(125,000)	15,000
Net change in fund balance	\$_	(125,000)	(140,000)	39,523	179,523
Fund balance - June 30, 2021				969,360	
Fund balance - June 30, 2022			\$	1,008,883	

EMERGENCY TELEPHONE SYSTEM FUND

C-5

SCHEDULE OF REVENUES, EXPENDITURES, AND CHANGES IN FUND BALANCE - BUDGET AND ACTUAL

FORSYTH COUNTY, NORTH CAROLINA

For the Fiscal Year Ended June 30, 2022

					Variance
		Budgeted	<u>Amounts</u>	Actual	with Final
		<u>Original</u>	<u>Final</u>	<u>Amounts</u>	<u>Budget</u>
Revenues:					
Intergovernmental	\$	338,146	326,504	313,896	(12,608)
Investment earnings			<u> </u>	5,882	5,882
Total revenues		338,146	326,504	319,778	(6,726)
Expenditures:					
Current - Public Safety		236,242	933,091	121,457	811,634
Capital outlay - Public Safety		600,000	600,000		600,000
Total expenditures	_	836,242	1,533,091	121,457	1,411,634
Excess (deficiency) of revenues over expenditures		(498,096)	(1,206,587)	198,321	(1,418,360)
Other financing uses - transfer to General Fund	_		(173,818)	(173,818)	
Net change in fund balance	\$_	(498,096)	(1,380,405)	24,503	(1,418,360)
Fund balance - June 30, 2021				2,040,116	
Fund balance - June 30, 2022			\$	2,064,619	

MOSER BEQUEST FOR CARE OF ELDERLY FUND

C-6

SCHEDULE OF REVENUES, EXPENDITURES, AND CHANGES IN FUND BALANCE - BUDGET AND ACTUAL

FORSYTH COUNTY, NORTH CAROLINA

For the Fiscal Year Ended June 30, 2022

o	Budgeted Amounts Original Final			Actual <u>Amounts</u>	Variance with Final <u>Budget</u>
Revenues - investment earnings	\$	500	500	882	382
Expenditures - Human Services		50,000	50,000	4,332	45,668
Net change in fund balance	\$	(49,500)	(49,500)	(3,450)	46,050
Fund balance - June 30, 2021 Fund balance - June 30, 2022			\$	303,553 300,103	

STATE PUBLIC SCHOOL BUILDING CAPITAL FUND

C-7

SCHEDULE OF REVENUES, EXPENDITURES, AND CHANGES IN FUND BALANCE - BUDGET AND ACTUAL

FORSYTH COUNTY, NORTH CAROLINA

		<u>Budget</u>	Cumulative Total to June 30, 2022	Activity Year Ended June 30, 2022	Cumulative Total to June 30, 2021
Revenues:					
Intergovernmental	\$	110,681,920	107,178,388	3,648,510	103,529,878
Investment earnings	_	162,074	162,074		162,074
Total revenues	_	110,843,994	107,340,462	3,648,510	103,691,952
Expenditures - current - intergovernmental -					
education	-	51,666,898	48,860,719		48,860,719
Excess (deficiency) of revenues					
over expenditures	-	59,177,096	58,479,743	3,648,510	54,831,233
Other financing sources (uses):					
Transfers in:					
Schools Fund		-	1,330,321	-	1,330,321
1990 Schools Facilities Fund		4,170,049	4,169,875	-	4,169,875
1995 School Facilities Fund		65,288	65,288	-	65,288
1996 Schools Facilities Fund		1,933,499	1,933,499	-	1,933,499
2002 Schools Fund		4,161,834	4,161,834	-	4,161,834
2007 School Facilities Fund		250,000	250,000	-	250,000
2016 WSFCS Capital Maintenance Fund		81,629	80,601	-	80,601
Transfers out:					
General Fund		(63,122,001)	(58,759,230)	-	(58,759,230)
Debt Service Fund		(8,047,544)	(11,711,931)	(3,648,510)	(8,063,421)
Total other financing sources (uses)	-	(60,507,246)	(58,479,743)	(3,648,510)	(54,831,233)
Net change in fund balance	\$	(1,330,150)		-	
Fund balance - June 30, 2021				-	
Fund balance - June 30, 2022			Ş		

FORSYTH COUNTY, NORTH CAROLINA

		<u>Budget</u>	Cumulative Total to June 30, 2022	Activity Year Ended June 30, 2022	Cumulative Total to June 30, 2021
Revenues:					
Intergovernmental:					
WSFC HOME program	\$	1,385,300	1,061,643	392,414	669,229
HOME Single Family Rehabilitation		415,000	123,910	-	123,910
NCHFA Single Family Rehabilitation		100,000	87,499	-	87,499
CDBG Neighborhood Stabilization program		2,176,249	1,266,302	-	1,266,302
NCHFA Urgent Repair Program		669,000	644,570	329,008	315,562
Local government grants		66,000	68,000	10,000	58,000
Total intergovernmental	_	4,811,549	3,251,924	731,422	2,520,502
Investment earnings		550	9,328	1,420	7,908
Mortgage repayments		599,100	716,409	263,305	453,104
Total revenues	_	5,411,199	3,977,661	996,147	2,981,514
Expenditures - current - community and economic development:					
WSFC HOME		1,385,300	1,065,604	396,406	669,198
WSFC HOME - local match		221,493	166,187	8,981	157,206
HOME Program Income		600,000	352,784	38,277	314,507
NCHFA Single Family Rehabilitation		345,000	205,199	143,921	61,278
Forsyth County IDA		34,332	17,150	6,000	11,150
Forsyth County - local match		88,043	80,195	45,478	34,717
CDBG Neighborhood Stabilization program		2,000,000	1,147,004	-	1,147,004
CDBG NSP program income		387,078	169,151	-	169,151
NCHFA Urgent Repair Program		839,000	593,266	93,500	499,766
Total expenditures	_	5,900,246	3,796,540	732,563	3,063,977
Excess (deficiency) of revenues					
over expenditures	_	(489,047)	181,121	263,584	(82,463)
Other financing sources (uses):					
Transfers in		605,151	555,527	164,054	391,473
Transfers out	_	(116,104)	(116,104)	(116,104)	- 204 472
Total other financing sources	-	489,047	439,423	47,950	391,473
Net change in fund balance	\$=		620,544	311,534	309,010
Fund balance - June 30, 2021				309,010	
Fund balance - June 30, 2022			:	\$ 620,544	

2017 HOUSING GRANT PROJECT ORDINANCE

C-8.1

SCHEDULE OF REVENUES, EXPENDITURES, AND CHANGES IN FUND BALANCE - BUDGET AND ACTUAL

FORSYTH COUNTY, NORTH CAROLINA

	<u>Budget</u>	Cumulative Total to June 30, 2022	Activity Year Ended June 30, 2022	Cumulative Total to June 30, 2021
Revenues:				
Intergovernmental:				
2016 WSFC HOME program \$	170,700	170,831	-	170,831
2016 HOME Single Family Rehabilitation	225,000	123,910	-	123,910
2016 NCHFA Single Family Rehabilitation	100,000	87,499	-	87,499
Local government grants	12,000	12,000		12,000
Total intergovernmental	507,700	394,240	-	394,240
Investment earnings	550	552	8	544
Total revenues	508,250	394,792	8	394,784
Expenditures - current - community and economic development:				
2016 WSFC HOME	170,700	170,700	-	170,700
2016 WSFC HOME - local match	38,250	38,250	-	38,250
2016 NCHFA Urgent Repair	325,000	209,554	-	209,554
Total expenditures	533,950	418,504	_	418,504
Excess (deficiency) of revenues over expenditures	(25,700)	(23,712)	8	(23,720)
Other financing sources (uses):				
Transfers from (to) General Fund	25,700	23,712	(2,538)	26,250
Excess (Deficiency) of revenues and other				
financing sources over expenditures and other financing uses - project to date \$	<u>-</u>		(2,530)	2,530

FORSYTH COUNTY, NORTH CAROLINA

	<u>Budget</u>	Cumulative Total to June 30, 2022	Activity Year Ended June 30, 2022	Cumulative Total to June 30, 2021
Revenues:				
Intergovernmental:				
2017 WSFC HOME program \$	170,000	168,100	-	168,100
CDBG NSP	2,000,000	1,147,004	-	1,147,004
2017 NCHFA Urgent Repair Program	100,000	91,425	-	91,425
Local government grants	12,000	12,000	-	12,000
Total intergovernmental	2,282,000	1,418,529	-	1,418,529
Investment earnings	-	1,274	343	931
Mortgage repayments	62,022	25,950	-	25,950
Total revenues	2,344,022	1,445,753	343	1,445,410
Expenditures - current - community and economic development:				
2017 WSFC HOME	170,000	168,100	-	168,100
2017 WSFC HOME - local match	38,250	37,822	-	37,822
Forsyth County IDA	6,150	6,150	-	6,150
CDBG NSP	2,000,000	1,147,004	-	1,147,004
CDBG Program Income	37,078	50	-	50
2017 NCHFA Urgent Repair Program	100,000	91,425	-	91,425
Total expenditures	2,351,478	1,450,551	-	1,450,551
Excess (deficiency) of revenues over expenditures	(7,456)	(4,798)	343	(5,141)
Other financing sources (uses):				
Transfer from (to) General Fund	26,250	24,548	(1,702)	26,250
Transfer from 2014 Housing Fund	97,310	96,354	-	96,354
Transfer to 2021 Housing Fund	(116,104)	(116,104)	(116,104)	-
Total other financing sources	7,456	4,798	(117,806)	122,604
Excess (Deficiency) of revenues and other financing sources over expenditures and other financing uses - project to date \$	_	_	(117,463)	117,463

FORSYTH COUNTY, NORTH CAROLINA

		Budget	Cumulative Total to June 30, 2022	Activity Year Ended June 30, 2022	Cumulative Total to June 30, 2021
Revenues:					
Intergovernmental:					
2018 WSFC HOME program	\$	262,000	261,953	75,022	186,931
CDBG NSP		176,249	119,298	-	119,298
2018 NCHFA Urgent Repair Program		100,000	91,237	-	91,237
Local government grants		10,000	12,000	-	12,000
Total intergovernmental		548,249	484,488	75,022	409,466
Investment earnings		-	7,154	974	6,180
Mortgage repayments		475,000	669,219	242,065	427,154
Total revenues		1,023,249	1,160,861	318,061	842,800
Expenditures - current - community and economic development:					
2018 WSFC HOME		262,000	261,935	75,123	186,812
2018 WSFC HOME - local match		56,950	51,779	6,519	45,260
HOME Program Income		600,000	352,784	38,277	314,507
CDBG NSP Program Income		200,000	169,101	-	169,101
2018 NCHFA Urgent Repair Program		100,000	90,787		90,787
Total expenditures	_	1,218,950	926,386	119,919	806,467
Excess (deficiency) of revenues over expenditures		(195,701)	234,475	198,142	36,333
Other financing sources - transfers in:					
General Fund		46,950	46,950	-	46,950
2015 Housing Fund		148,751	103,773	-	103,773
Total other financing sources		195,701	150,723	_	150,723
Excess (Deficiency) of revenues and other					
financing sources over expenditures and other financing uses - project to date	\$_		385,198	198,142	187,056

FORSYTH COUNTY, NORTH CAROLINA

	<u>Budget</u>	Cumulative Total to June 30, 2022	Activity Year Ended June 30, 2022	Cumulative Total to June 30, 2021
Revenues:				
Intergovernmental:				
2019 WSFC HOME Program	\$ 241,500	227,085	164,815	62,270
2019 Single Family Rehabilitation Program	190,000	-	-	-
2019 NCHFA Urgent Repair Program	255,000	361,908	229,008	132,900
Local government grants	12,000	12,000	-	12,000
Total intergovernmental	698,500	600,993	393,823	207,170
Investment earnings	-	261	8	253
Total revenues	698,500	601,254	393,831	207,423
Expenditures - current - community and economic development:				
2019 WSFC HOME	241,500	227,214	164,825	62,389
2019 WSFC HOME - local match	27,169	16,182	308	15,874
2019 Forsyth County - local match	27,169	27,169	1,191	25,978
2019 Single Family Rehabilitation Program	345,000	205,199	143,921	61,278
2019 NCHFA Urgent Repair Program	100,000	100,000	-	100,000
Total expenditures	740,838	575,764	310,245	265,519
Excess (deficiency) of revenues over expenditures	(42,338)	25,490	83,586	(58,096)
Other financing sources - transfer in general fund	42,338	42,338		42,338
Excess (Deficiency) of revenues and other financing sources over expenditures and other financing uses - project to date	; -	67,828	83,586	(15,758)

FORSYTH COUNTY, NORTH CAROLINA

			Cumulative	Activity	Cumulative
		<u>Budget</u>	Total to June 30, 2022	Year Ended June 30, 2022	Total to June 30, 2021
Revenues:		Duuget	<u>June 30, 2022</u>	<u>Julie 30, 2022</u>	<u>June 30, 2021</u>
Intergovernmental:					
2020 WSFC HOME Program	\$	264,700	193,374	112,277	81,097
2020 NCHFA Urgent Repair Program		100,000	100,000	100,000	-
Local government grants		10,000	10,000	, -	10,000
Total intergovernmental	_	374,700	303,374	212,277	91,097
Investment earnings		-	8	8	-
Mortgage repayments		62,078	21,240	21,240	_
Total revenues		436,778	324,622	233,525	91,097
Expenditures - current - community and economic development:					
2020 WSFC HOME		264,700	197,355	116,158	81,197
2020 WSFC HOME - local match		29,779	20,154	154	20,000
2020 Forsyth County - local match		29,779	28,057	19,318	8,739
Forsyth County IDA		28,182	11,000	6,000	5,000
CDBG NSP Program Income		150,000	-	-	-
2020 NCHFA Urgent Repair Program		100,000	100,000	92,000	8,000
Total expenditures	_	602,440	356,566	233,630	122,936
Deficiency of revenues over expenditures	_	(165,662)	(31,944)	(105)	(31,839)
Other financing sources - transfers in:					
General Fund		49,558	49,558	-	49,558
2018 Housing Fund		116,104	116,104	116,104	-
Total other financing sources	_	165,662	165,662	116,104	49,558
Excess (Deficiency) of revenues and other					
financing sources over expenditures and other financing uses - project to date	\$	_	133,718	115,999	17,719
inianiang ases - project to date	' =				

FORSYTH COUNTY, NORTH CAROLINA

		<u>Budget</u>	Cumulative Total to June 30, 2022	Activity Year Ended June 30, 2022	Cumulative Total to June 30, 2021
Revenues:					
Intergovernmental:					
2021 WSFC HOME Program	\$	276,400	40,300	40,300	-
2021 NCHFA Urgent Repair Program		114,000	-	-	-
Local government grants		10,000	10,000	10,000	-
Total intergovernmental		400,400	50,300	50,300	-
Investment earnings		-	79	79	-
Total revenues		400,400	50,379	50,379	-
Expenditures - current - community and economic development:					
2021 WSFC HOME		276,400	40,300	40,300	-
2021 WSFC HOME - local match		31,095	2,000	2,000	-
2021 Forsyth County - local match		31,095	24,969	24,969	-
2021 NCHFA Urgent Repair Program		114,000	1,500	1,500	-
Total expenditures		452,590	68,769	68,769	-
Deficiency of revenues over expenditures	_	(52,190)	(18,390)	(18,390)	
Other financing sources - transfer in general fund		52,190	52,190	52,190	
Excess (Deficiency) of revenues and other financing sources over expenditures and other financing uses - project to date	\$	<u>-</u>	33,800	33,800	

JUSTICE ASSISTANCE FUND

C-9

SCHEDULE OF REVENUES, EXPENDITURES, AND CHANGES IN FUND BALANCE - BUDGET AND ACTUAL

FORSYTH COUNTY, NORTH CAROLINA

		<u>Budget</u>	Cumulative Total to June 30, 2022	Activity Year Ended June 30, 2022	Cumulative Total to <u>June 30, 2021</u>
Revenues:					
Intergovernmental - Justice Assistance	\$	673,317	672,632	441,817	230,815
Investment earnings	_	4,044	5,357	628	4,729
Total revenues	_	677,361	677,989	442,445	235,544
Expenditures:					
Current:					
Sheriff		337,112	214,224	75,715	138,509
City of Winston-Salem police		298,541	151,080	64,795	86,285
Capital outlay: Sheriff		41,708	41,708	30,958	10,750
Total expenditures	_	677,361	407,012	171,468	235,544
Net change in fund balance	\$_	-	270,977	270,977	
Fund balance - June 30, 2021				-	
Fund balance - June 30, 2022			Ş	270,977	

2017 JUSTICE ASSISTANCE GRANT PROJECT ORDIANCE

C-9.1

SCHEDULE OF REVENUES, EXPENDITURES, AND CHANGES IN FUND BALANCE - BUDGET AND ACTUAL

FORSYTH COUNTY, NORTH CAROLINA

			Cumulative Total to	Activity Year Ended	Cumulative Total to
		Budget	June 30, 2022	June 30, 2022	June 30, 2021
Revenues:		<u>=,</u>			
Intergovernmental - Justice Assistance	\$	356,771	356,086	125,271	230,815
Investment earnings		4,044	4,729	-	4,729
Total revenues		360,815	360,815	125,271	235,544
Expenditures:					
Current:					
Sheriff		170,185	170,185	31,676	138,509
City of Winston-Salem police		179,795	151,080	64,795	86,285
Capital outlay: Sheriff		10,835	10,835	85	10,750
Total expenditures		360,815	332,100	96,556	235,544
Excess (Deficiency) of revenues and other					
financing sources over expenditures and other					
financing uses - project to date	\$_	-	28,715	28,715	

JUSTICE ASSISTANCE CORONAVIRUS EMERGENCY SUPPLEMENTAL GRANT PROJECT ORDINANCE

C-9.2

SCHEDULE OF REVENUES, EXPENDITURES, AND CHANGES IN FUND BALANCE - BUDGET AND ACTUAL

FORSYTH COUNTY, NORTH CAROLINA

		<u>Budget</u>	Cumulative Total to June 30, 2022	Activity Year Ended June 30, 2022	Cumulative Total to June 30, 2021
Revenues:					
Intergovernmental - Justice Assistance	\$	79,054	79,054	79,054	-
Investment earnings		=	106	106	<u> </u>
Total revenues	_	79,054	79,160	79,160	
Expenditures:					
Current: Sheriff		48,181	44,039	44,039	-
Capital outlay: Sheriff		30,873	30,873	30,873	<u> </u>
Total expenditures	_	79,054	74,912	74,912	
Excess (Deficiency) of revenues and other financing sources over expenditures and other					
financing uses - project to date	\$_	-	4,248	4,248	

2021 JUSTICE ASSISTANCE GRANT PROJECT ORDIANCE

C-9.3

SCHEDULE OF REVENUES, EXPENDITURES, AND CHANGES IN FUND BALANCE - BUDGET AND ACTUAL

FORSYTH COUNTY, NORTH CAROLINA

			Cumulative Total to	Activity Year Ended	Cumulative Total to
		<u>Budget</u>	June 30, 2022	June 30, 2022	June 30, 2021
Revenues:					
Intergovernmental - Justice Assistance	\$	237,492	237,492	237,492	-
Investment earnings		<u>-</u> _	522	522	
Total revenues		237,492	238,014	238,014	-
Expenditures:					
Current:					
Sheriff		118,746	-	-	-
City of Winston-Salem police	_	118,746			
Total expenditures		237,492			_
Excess (Deficiency) of revenues and other financing sources over expenditures and other					
financing uses - project to date	\$_	-	238,014	238,014	

OPIOID SETTLEMENT FUND

C-10

SCHEDULE OF REVENUES, EXPENDITURES, AND CHANGES IN FUND BALANCE - BUDGET AND ACTUAL

FORSYTH COUNTY, NORTH CAROLINA

			Cumulative Total to	Activity Year Ended	Cumulative Total to
		<u>Budget</u>	June 30, 2022	June 30, 2022	June 30, 2021
Revenues:					
Intergovernmental	\$	19,761,328	-	-	-
Investment earnings		-	697	697	
Total revenues		19,761,328	697	697	
Expenditures - current - human services	_	19,761,328		-	
Net change in fund balance	\$_		697	697	
Fund balance - June 30, 2021				-	
Fund balance - June 30, 2022			Ş	697	

Fiduciary Funds

Custodial Funds

Custodial funds are used to account for assets held by the County in a custodial capacity for individuals, private organizations, or other governments.

Municipal Tax Fund – This fund is used to account for collections of various taxes by the County Tax Collector that are remitted to other funds and to other local governments and authorities.

Sheriff Fund – This fund is used to account for funds held by the Sheriff's Office as a result of gathering evidence or executing court orders.

COMBINING STATEMENT OF FIDUCIARY NET POSITION

E-1

CUSTODIAL FUNDS

FORSYTH COUNTY, NORTH CAROLINA

For the Fiscal Year Ended June 30, 2022

	Municipal Tax	Sheriff	Total Custodial
	<u>Fund</u>	<u>Fund</u>	<u>Funds</u>
ASSETS			
Cash and cash equivalents / investments	\$ 2,724,379	515,408	3,239,787
Property taxes receivable for other governments, net	2,996,227	-	2,996,227
Total assets	\$ 5,720,606	515,408	6,236,014
LIABILITIES			
Accounts payable and accrued liabilities	\$ -	160,223	160,223
Due to other governments	2,724,379	-	2,724,379
Total liabilities	\$ 2,724,379	160,223	2,884,602
NET POSITION			
Restricted for:			
Individuals, organizations and other governments	2,996,227	355,185	3,351,412
Total net position	\$ 2,996,227	355,185	3,351,412

COMBINING STATEMENT OF CHANGES IN FIDUCIARY NET POSITION

E-2

CUSTODIAL FUNDS

FORSYTH COUNTY, NORTH CAROLINA

For the Fiscal Year Ended June 30, 2022

	Municipal Tax <u>Fund</u>	Sheriff <u>Fund</u>	Total Custodial <u>Funds</u>
ADDITIONS			
Ad valorem taxes collected for other governments	144,062,813	-	144,062,813
Collections pursuant to court orders		138,556	138,556
Total additions	144,062,813	138,556	144,201,369
DEDUCTIONS			
Tax distributions to other governments	144,108,623		144,108,623
Payments pursuant to court orders		115,026	115,026
Total deductions	144,108,623	115,026	144,223,649
Change in net position	(45,810)	23,530	(22,280)
Net position - beginning	3,042,037	331,655	3,373,692
Net position, ending	2,996,227	355,185	3,351,412

Other Schedules

This section contains additional information on property taxes.

Schedule of Ad Valorem Taxes Receivable – General Fund

Analysis of Current Tax Levy – Countywide Levy

Ten Largest Taxpayers

(1,158,936)

293,220,431

SCHEDULE OF AD VALOREM TAXES RECEIVABLE

GENERAL FUND

FORSYTH COUNTY, NORTH CAROLINA June 30, 2022

Fiscal Year	;	Uncollected Balance June 30, 2021		Additions Net of <u>Releases</u>	Collect And Cre			<u>Writeoffs</u>	Uncollected Balance June 30, 2022
2021 - 2022	\$	-		293,652,311	291,83	4,443		-	1,817,868
2020 - 2021		1,817,285		(142,231)	90	3,197		-	771,857
2019 - 2020		843,569		(29,260)	29	6,427		-	517,882
2018 - 2019		506,534		(160,965)	(3:	3,197)		-	378,766
2017 - 2018		332,440		(28,728)	4.	5,029		-	258,683
2016 - 2017		338,832		(1,257)	4	7,804		-	289,771
2015 - 2016		243,854		(2,220)	3	7,066		-	204,568
2014 - 2015		217,920		(902)	3	1,417		-	185,601
2013 - 2014		224,392		(985)	3	1,679		-	191,728
2012 - 2013		227,327		(1,428)	2	6,566		199,333	-
	\$	4,752,153	- -	293,284,335	293,22	0,431		199,333	4,616,724
					General Fur	nd		ible accounts:	(2,855,766)
				А	d valorem ta		vable	- net:	4 760 050
					General Fur	ıa			\$ 1,760,958
			Reco	oncilement with re	evenues:				
			•	oerty taxes - Gener alties collected on		axes -			\$ 294,120,682
			Fines and Forfeitures Fund Reconciling items:						258,685
				Interest and fees (Refunds	collected	,	\$	(1,124,531) 88,085	

Collection of taxes previously written off (122,490)

Total reconciling items

Total collections and credits

ANALYSIS OF CURRENT TAX LEVY

COUNTYWIDE LEVY

FORSYTH COUNTY, NORTH CAROLINA For the Fiscal Year Ended June 30, 2022

							_	Tot	al le	vy	
	_		Cou	untywide	•			Property Excluding Registered		Registered	
		Property Valuation		Amount Rate (1) of Levy			Motor Vehicles			Motor Vehicles	
	-	Valuation	•	nate (1)	_	O. Levy	-	Vernoies	-	Verneies	
Gross levy:											
Property taxed at current year's rate Motor vehicles taxed at	\$	42,170,579,832	\$.6778	\$	286,584,805	\$	266,566,768	\$	20,018,037	
prior year's rate: FY 19-20		9,186,994		.7535		69,224		-		69,224	
FY 20-21		891,361,264		.7435		6,627,271		-		6,627,271	
Penalties	_	-			_	421,258	_	421,258	_	_	
Total		43,071,128,090				293,702,558		266,988,026		26,714,532	
Releases Total property valuation	\$ =	(7,413,249) 43,063,714,841			_	(50,247)	_	(50,247)	_	<u>-</u>	
Net levy						293,652,311		266,937,779		26,714,532	
Uncollected taxes at June 30, 2	021				_	1,817,868	_	1,817,868	_	-	
Current year's taxes collected					\$_	291,834,443	\$_	265,119,911	\$ _	26,714,532	
Current levy collection percenta	age				=	99.38%	=	99.32%	_	100.000%	

Secondary Market Disclosures:

Assessed Valuation:

Assessment Ratio (2)		100%
Real Property	\$	34,468,614,147
Personal Property		7,756,902,123
Public Service Companies (3)	_	838,198,571
Total Assessed Valuation	· <u>-</u>	43,063,714,841
Tax Rate per \$100	_	0.6778
Levy (includes discoveries,	_	_
releases and abatements)	\$	293,652,311

⁽¹⁾ The Assessed value times the tax rate will not equal the amount of levy because the levy includes discoveries and releases at prior years' rates.

⁽²⁾ Percentage of appraised value has been established by statute.

⁽³⁾ Valuation of railroads, telephone companies and other utilities as determined by the North Carolina Property Tax Commission.

TEN LARGEST TAXPAYERS

FORSYTH COUNTY, NORTH CAROLINA

For the Fiscal Year Ended June 30, 2022

<u>Taxpayer</u>	Type of Business	2021 Assessed <u>Valuation</u>	Percentage of Total Assessed <u>Valuation</u>
R. J. Reynolds Industries, Inc	Tobacco, Foods, Petroleum and Transportation	\$ 1,063,900,118	2.47%
Duke Energy Corporation	Electric Utility	602,834,907	1.40%
Wells Fargo Bank NA	Banking	398,324,580	0.92%
Caterpillar Inc	Manufacturer	271,423,871	0.63%
Wexford Science & Technology	Real Estate Management	178,173,355	0.41%
Novant Health Inc	Medical	152,477,722	0.35%
JG Winston-Salem	Real Estate Management	147,578,047	0.34%
American Homes 4 Rent	Real Estate Management	143,603,570	0.33%
Firstkey Homes	Real Estate Management	121,898,348	0.28%
Winston Salem Healthcare Development	Real Estate Management	115,309,973	0.27%
		\$ 3,195,524,491	7.40%

Statistical Section

This part of the Forsyth County comprehensive annual financial report presents detail information as a context for understanding what the information in the financial statements, note disclosures, and required supplementary information says about the County's overall financial health.

Contents

Financial Trends – These schedules contain trend information to help the reader understand how the County's financial performance and well-being have changed over time.	118
the country's infancial performance and well-being have changed over time.	110
Revenue Capacity – These schedules contain information to help the reader assess the factors	
affecting the County's ability to generate its property taxes.	124
Debt Capacity – These schedules present information to help the reader assess the affordability of	
the County's current levels of outstanding debt and the County's ability to issue additional debt in the future.	129
Demographic and Economic Information – These schedules offer demographic and economic	
indicators to help the reader understand the environment within which the County's financial	
activities take place and to help make comparisons over time and with other governments.	132
Operating Information – These schedules contain information about the County's operations and	
resources to help the reader understand how the County's financial information relates to the	
services the County provides and the activities it performs.	134

Sources: Unless otherwise noted, the information in these schedules is derived from the comprehensive annual financial reports for the relevant year.

NET POSITION BY COMPONENT FORSYTH COUNTY, NORTH CAROLINA

Schedule 1

Last Ten Fiscal Years (accrual basis of accounting)

		Fiscal Year											
		<u>2013</u>	<u>2014</u>	<u>2015</u>	<u>2016</u>	<u>2017</u>	<u>2018</u>	<u>2019</u>	<u>2020</u>	<u> 2021</u> -	<u>2022</u>		
										<u>restated</u>			
Governmental activities Net investment in	s:												
capital assets	\$	75,547,493	76,582,427	80,960,647	91,997,431	93,927,835	108,155,157	136,846,089	141,204,543	151,261,560	194,391,826		
Restricted		36,231,000	46,204,270	38,012,456	55,613,795	43,255,799	59,161,078	58,440,613	62,092,255	142,478,585	147,893,636		
Unrestricted	_	(335,671,385)	(330,405,550)	(302,041,917)	(291,327,469)	(259,186,803)	(312,304,937)	(319,864,643)	(318,998,667)	(390,522,024)	(376,204,756)		
Total governmental activities net deficit	\$	(223,892,892)	(207,618,853)	(183,068,814)	(143,716,243)	(122,003,169)	(144,988,702)	(124,577,941)	(115,701,869)	(96,781,879)	(33,919,294)		

CHANGES IN NET POSITION Schedule 2 FORSYTH COUNTY, NORTH CAROLINA

Last Ten Fiscal Years (accrual basis of accounting)

(accidal basis of accounting)					Fisca	l Year				
	<u>2013</u>	<u>2014</u>	<u>2015</u>	<u>2016</u>	<u>2017</u>	<u>2018</u>	<u>2019</u>	<u>2020</u>	<u> 2021</u> -	<u>2022</u>
Expenses - Governmental activities:									restated	
General government \$	39,642,837	41,283,224	37,104,610	39,710,432	41,691,056	42,248,827	43,824,204	45,353,013	44,665,735	44,899,011
Public safety	69,433,724	73,826,748	73,502,755	77,733,569	80,973,981	82,537,195	89,481,482	91,710,314	93,280,119	98,515,795
Environmental protection	2,442,611	2,229,539	2,504,903	2,777,088	2,435,366	2,819,059	2,988,102	3,169,444	3,017,914	3,380,634
Human services	77,395,541	75,195,871	74,304,852	78,666,572	76,711,222	63,583,037	65,441,721	75,044,951	77,789,756	99,330,693
Culture and recreation	15,886,345	14,556,355	16,535,727	15,951,292	16,641,402	18,485,376	18,477,223	18,744,724	17,985,372	18,081,134
Community and econ. development	2,795,206	4,209,903	2,936,334	4,211,266	3,840,814	9,452,469	6,822,318	9,569,704	7,907,657	10,587,507
Education	152,410,053	144,359,143	134,732,270	135,927,424	143,258,413	169,888,388	191,146,150	190,237,126	215,467,699	214,269,063
Interest on long-term debt	21,796,354	19,259,551	18,129,062	16,179,523	17,161,545	18,557,050	18,720,561	20,159,476	16,711,312	17,652,260
Total expenses	381,802,671	374,920,334	359,750,513	371,157,166	382,713,799	407,571,401	436,901,761	453,988,752	476,825,564	506,716,097
Program revenues - Governmental a	ctivities:									
Charges for services:										
General government	3,743,500	3,617,005	3,248,381	3,528,423	3,648,384	3,756,993	3,768,511	3,955,880	4,415,907	4,821,816
Public safety	17,540,753	17,361,145	17,605,671	17,143,278	16,137,539	15,827,574	17,531,635	18,477,813	15,645,791	23,469,031
Environmental protection	220,956	228,599	618,162	532,922	172,683	742,063	960,498	652,170	840,614	974,237
Human services	8,055,427	6,479,949	8,677,070	7,142,225	5,247,617	8,673,055	4,572,125	5,402,693	4,697,688	4,359,475
Culture and recreation	4,079,006	3,944,701	4,251,360	4,197,334	4,162,505	4,074,068	3,772,485	4,060,238	4,310,019	5,045,230
Community and econ. development	58,979	160,528	91,515	126,263	103,560	121,073	1,532,214	2,457,051	4,739,263	3,719,203
Education	67,038	62,076	57,565	48,249	49,146	50,195	43,034	42,509	35,837	39,240
Operating grants and contributions:										
General government	564,085	831,442	587,768	651,129	581,454	871,649	966,906	956,622	1,878,315	1,470,615
Public safety	4,468,936	5,436,967	5,225,898	4,325,041	4,270,996	4,538,285	4,433,121	4,412,459	5,215,441	5,199,785
Environmental protection	747,815	837,273	717,751	870,607	815,512	1,615,512	453,138	685,541	716,128	1,257,041
Human services	40,842,999	41,633,018	43,276,151	44,316,342	44,429,639	30,397,209	29,518,375	39,206,572	40,827,451	75,123,604
Culture and recreation	904,113	1,037,768	1,783,651	1,145,752	1,904,836	780,014	919,383	833,288	1,246,620	1,006,281
Community and econ. development	713,754	339,875	422,464	476,516	329,492	1,045,211	1,687,001	1,127,187	348,318	1,040,484
Education	4,627,031	4,517,993	3,700,660	3,922,145	3,874,893	3,880,874	3,983,814	3,889,537	4,242,463	3,688,272
Capital grants and contributions:										
Human services	-	-	-	-	-	12,233,423	-	-	-	-
Community and econ. development		_		_			24,110,823	408,031	489,052	7,389,605
Total program revenues	86,634,392	86,488,339	90,264,067	88,426,226	85,728,256	88,607,198	98,253,063	86,567,591	89,648,907	138,603,919
Net expense	(295,168,279)	(288,431,995)	(269,486,446)	(282,730,940)	(296,985,543)	(318,964,203)	(338,648,698)	(367,421,161)	(387,176,657)	(368,112,178)

119

(continued)

CHANGES IN NET POSITION Schedule 2

FORSYTH COUNTY, NORTH CAROLINA

Last Ten Fiscal Years (accrual basis of accounting)

, , , , , , , , , , , , , , , , , , , ,						Fisca	l Year						
		<u>2013</u>	<u>2014</u>	<u>2015</u>	<u>2016</u>	<u>2017</u>	<u>2018</u>	<u>2019</u>	<u>2020</u>	<u> 2021</u> -	<u>2022</u>		
										restated			
General revenues and other changes in													
net position - Governmental activities:													
Taxes:													
Property taxes	\$	239,530,106	241,781,572	237,494,550	248,996,613	253,812,982	267,549,276	275,276,564	291,511,563	297,343,536	304,906,716		
Local option sales taxes		52,933,206	52,905,448	59,852,643	61,889,139	63,841,660	65,500,369	68,839,822	70,352,709	97,253,545	107,725,307		
Occupancy taxes		558,116	619,138	673,224	747,342	787,567	843,065	907,089	719,675	586,773	990,022		
Other taxes and licenses		-	-	-	-	-							
Gross receipts tax		314,099	363,830	408,843	430,692	475,501	459,794	492,137	441,334	483,922	579,661		
Excise stamp tax		1,429,078	1,254,797	1,702,744	1,696,261	1,919,012	2,051,214	2,519,811	2,798,033	3,102,090	4,059,993		
Grants and contributions not													
restricted to specific programs		4,572,092	3,985,233	3,784,090	3,744,478	4,028,266	4,030,893	4,120,474	5,372,214	6,556,826	7,097,566		
Investment earnings		141,520	715,063	487,307	874,524	1,548,280	3,688,357	6,481,035	5,061,816	349,866	134,284		
Miscellaneous	_	1,009,905	3,080,953	530,167	3,172,690	116,609	1,760,522	422,527	1,413,402	420,089	5,481,214		
Total general revenues		300,488,122	304,706,034	304,933,568	321,551,739	326,529,877	345,883,490	359,059,459	377,670,746	406,096,647	430,974,763		
Change in net position -	_			_									
governmental activities	\$	5,319,843	16,274,039	35,447,122	38,820,799	29,544,334	26,919,287	20,410,761	10,249,585	18,919,990	62,862,585		

Schedule 3

FUND BALANCES OF GOVERNMENTAL FUNDS FORSYTH COUNTY, NORTH CAROLINA

Last Ten Fiscal Years

(modified accrual basis of accounting)

	Fiscal Year										
		<u>2013</u>	<u>2014</u>	<u>2015</u>	<u>2016</u>	<u>2017</u>	<u>2018</u>	<u>2019</u>	<u>2020</u>	<u> 2021</u> -	<u>2022</u>
										<u>restated</u>	
General Fund											
Nonspendable	\$	251,658	122,250	122,250	122,250	122,250	122,250	122,250	122,250	122,250	122,250
Restricted		28,735,140	34,471,195	30,627,178	31,674,812	32,644,300	35,654,436	36,356,366	37,617,142	44,963,186	54,850,450
Committed		36,573,358	33,141,288	29,078,705	37,544,316	34,743,602	28,022,228	33,369,023	2,981,418	15,471,626	44,512,575
Assigned		13,978,806	10,031,500	27,673,036	18,603,884	19,017,695	25,877,050	19,344,636	30,455,363	26,581,728	36,097,735
Unassigned	_	63,971,070	64,817,179	58,038,886	59,187,664	59,556,713	59,683,982	64,217,261	62,561,176	70,009,874	74,559,812
Total General Fund	\$	143,510,032	142,583,412	145,540,055	147,132,926	146,084,560	149,359,946	153,409,536	133,737,349	157,148,664	210,142,822
All other government	al fu	nds									
Nonspendable	\$	-	_	_	_	_	_	_	_	_	_
Restricted	Y	47,662,220	30,604,023	61,255,209	46,325,132	147,066,899	110,965,483	161,445,708	131,075,730	319,619,945	240,007,926
Committed		7,257,834	4,166,932	8,599,219	8,127,167	7,415,455	11,003,946	9,060,673	49,553,858	72,932,667	35,232,495
Assigned		-	-	-	-	-	-	-	-	-	-
Unassigned	_	(123,274)	(5,169,337)	(746,862)	(1,883,107)	(93,996)	(7,526,246)	29,744,017	(3,014,302)	(210,586)	(939,865)
Total all other governmental funds	\$	54,796,780	29,601,618	69,107,566	52,569,192	154,388,358	114,443,183	200,250,398	177,615,286	392,342,026	274,300,556

CHANGES IN FUND BALANCES OF GOVERNMENTAL FUNDS FORSYTH COUNTY, NORTH CAROLINA

Last Ten Fiscal Years (modified accrual basis of accounting)

,,	37				Fiscal	Year				
	<u>2013</u>	<u>2014</u>	<u>2015</u>	<u>2016</u>	<u>2017</u>	<u>2018</u>	<u>2019</u>	<u>2020</u>	<u>2021</u>	<u>2022</u>
Revenues									<u>restated</u>	
Property taxes	\$ 240,017,934	242,188,927	238,433,384	249,097,206	254,356,987	267,708,214	275,322,245	291,138,751	297,548,508	305,118,758
Occupancy taxes	558,116	619,138	673,224	747,342	787,567	843,065	907,089	719,675	586,773	990,022
Local option sales tax	52,933,206	52,905,448	59,852,643	61,889,139	63,841,660	65,500,369	68,839,822	70,352,709	97,253,545	107,725,307
Other taxes	314,099	363,830	408,843	430,692	475,501	459,794	492,137	441,334	483,922	579,661
Licenses and permits	867,200	790,379	840,176	885,379	837,632	888,557	847,930	950,621	1,101,224	964,200
Intergovernmental	57,669,048	58,735,531	59,319,667	58,522,653	59,841,104	46,209,318	46,976,546	56,333,247	61,245,137	103,820,832
Charges for services	24,945,629	23,733,229	23,624,514	23,129,592	22,105,829	22,306,846	24,005,139	24,201,585	26,376,464	31,341,027
Investment earnings	152,564	727,569	502,238	892,558	1,575,590	3,741,305	6,572,370	5,145,319	374,496	(9,483)
Other	9,041,885	10,014,487	10,780,239	10,599,508	8,630,891	13,920,565	9,271,542	12,797,968	10,730,182	13,482,669
Total revenues	386,499,681	390,078,538	394,434,928	406,194,069	412,452,761	421,578,033	433,234,820	462,081,209	495,700,251	564,012,993
Expenditures										
Current:										
General government	36,031,427	36,546,154	34,751,181	36,742,065	39,040,088	39,422,533	40,088,488	41,406,663	41,709,821	43,700,089
Public safety	68,062,518	69,651,727	71,415,681	75,399,678	78,879,635	79,004,885	82,827,983	83,035,269	86,541,683	95,727,671
Environmental protection	2,477,195	2,206,012	2,557,325	2,770,670	2,497,067	2,813,935	2,854,242	2,980,933	2,893,124	3,443,896
Human services	70,607,949	68,544,801	69,035,342	72,603,478	74,918,617	63,432,141	63,428,312	71,681,462	75,921,480	101,220,489
Culture and recreation	14,488,772	14,453,569	14,172,939	14,523,516	15,064,741	15,592,888	15,525,342	15,841,182	15,105,354	16,733,075
Comm. and econ. development	2,798,505	2,774,655	2,935,327	4,212,562	3,839,152	9,453,076	6,287,498	6,454,644	5,374,313	8,007,881
Education	698,383	604,563	969,082	789,485	807,656	801,446	733,935	719,385	665,601	707,748
Intergovernmental:										
Human services	6,742,601	5,740,312	5,861,305	5,811,072	1,948,784	-	-	-	-	-
Education	151,695,430	143,738,262	133,713,158	135,157,216	142,452,410	169,076,299	189,876,343	189,510,247	214,804,734	213,566,541
Debt service:										
Principal retirement	39,097,635	41,565,055	39,050,432	40,054,752	39,184,853	41,885,000	41,220,000	45,885,000	61,701,068	56,193,650
Interest and other charges	24,130,833	22,433,916	22,056,472	20,643,389	19,090,480	22,031,256	20,646,227	24,628,108	21,917,395	25,731,530
Capital outlay	13,136,326	8,029,369	7,626,935	13,083,061	23,260,508	14,734,363	11,202,508	27,653,351	21,902,049	66,683,835
Total expenditures	429,967,574	416,288,395	404,145,179	421,790,944	440,983,991	458,247,822	474,690,878	509,796,244	548,536,622	631,716,405
Deficiency of revenues over expenditures	(42 467 902)	(26,209,857)	(0.710.251)	(1E EO6 97E)	/20 E21 220\	/26 660 780\	(41 4E6 0E9)	(A7 71E 02E)	/E2 026 271\	(67 702 412)
over experiances	(43,467,893)	(20,203,637)	(9,710,251)	(15,596,875)	(28,531,230)	(36,669,789)	(41,456,058)	(47,715,035)	(52,836,371)	(67,703,412)

(continued)

Schedule 4

CHANGES IN FUND BALANCES OF GOVERNMENTAL FUNDS FORSYTH COUNTY, NORTH CAROLINA

Last Ten Fiscal Years
(modified accrual basis of accounting)

	Fiscal Year									
	<u>2013</u>	<u>2014</u>	<u>2015</u>	<u>2016</u>	<u>2017</u>	<u>2018</u>	<u>2019</u>	<u>2020</u>	<u>2021</u>	<u>2022</u>
									restated	
Other financing sources (uses):										
General obligation bonds issuance	18,750,000	-	47,550,000	-	123,145,000	-	119,790,000	-	129,040,000	-
Premium on general obligation bonds	811,977	-	4,114,935	-	6,157,030	-	11,522,863	-	13,881,196	-
Limited obligation bonds issued	-	-	-	-	-	-	-	-	103,661,233	-
Premium on limited obligation bonds	-	-	-	-	-	-	-	-	17,613,889	-
Installment purchases	-	-	-	-	-	-	-	2,690,477	7,776,941	-
Lease liabilities issued	-	-	-	-	-	-	-	-	-	1,605,549
Other long-term borrowing	-	-	-	-	-	-	-	2,247,974	1,621,775	1,050,551
Refunding bonds issued	35,090,000	8,230,000	72,245,000	29,720,000	-	-	-	66,810,000	19,850,000	-
Premium on refunding bonds	8,795,717	-	18,145,244	-	-	-	-	10,879,285	2,710,414	-
Refunding LOBs issuance	-	-	-	-	-	-	-	-	23,278,767	-
Premium on LOBs refunding bonds	-	-	-	-	-	-	-	-	3,481,327	-
Transfers in	13,712,606	13,687,885	16,176,832	15,574,472	18,622,313	16,187,298	25,444,016	179,579,649	165,817,505	147,411,007
Transfers out	(13,712,606)	(13,687,885)	(16,176,832)	(15,574,472)	(18,622,313)	(16,187,298)	(25,444,016)	(179,579,649)	(165,817,505)	(147,411,007)
Payment to refunded bond										
escrow agent	(43,562,043)	(8,141,925)	(89,882,337)	(29,600,400)		-		(77,220,000)	(31,941,116)	-
Total other financing sources (uses)	19,885,651	88,075	52,172,842	119,600	129,302,030	-	131,312,863	5,407,736	290,974,426	2,656,100
Net change in fund balances \$	(23,582,242)	(26,121,782)	42,462,591	(15,477,275)	100,770,800	(36,669,789)	89,856,805	(42,307,299)	238,138,055	(65,047,312)
Debt service as a percentage of noncapital expenditures	15.2%	15.6%	15.4%	14.9%	14.0%	14.4%	13.4%	14.6%	15.9%	14.5%

ASSESSED VALUE AND ACTUAL VALUE OF TAXABLE PROPERTY FORSYTH COUNTY, NORTH CAROLINA

Last Ten Fiscal Years

							(2) Ratio of	
Fiscal	(1)						Assessed	(3) Total
Year	Tax Year						Value to	Direct
Ended	Ended	Real	Personal	Registered	Corporate		Estimated	Tax
<u>June 30</u>	December 31	Property	Property	<u>Vehicles</u>	Excess	<u>Total</u>	Actual Value	<u>Rate</u>
2013	2012	28,311,900,597	3,077,593,236	2,359,763,765	613,418,118	34,362,675,716	100%	0.6740
2014	2013	25,962,868,887	3,060,564,808	3,379,328,693	587,034,662	32,989,797,050	100%	0.7168
2015	2014	26,041,986,825	2,809,383,967	2,736,319,899	611,422,481	32,199,113,172	100%	0.7168
2016	2015	26,239,522,214	3,040,006,463	2,885,713,744	660,896,757	32,826,139,178	100%	0.7310
2017	2016	26,875,173,026	3,012,441,003	3,024,187,570	675,048,940	33,586,850,539	100%	0.7310
2018	2017	28,493,555,596	3,409,057,936	3,142,046,637	695,663,473	35,740,323,642	100%	0.7235
2019	2018	28,896,922,657	3,691,746,250	3,338,057,975	721,340,710	36,648,067,592	100%	0.7235
2020	2019	29,439,875,290	3,757,915,292	3,403,069,908	754,389,347	37,355,249,837	100%	0.7535
2021	2020	29,924,209,616	3,874,685,012	3,831,282,353	779,851,424	38,410,028,405	100%	0.7435
2022	2021	34,468,614,147	3,902,969,828	3,853,932,295	838,198,571	43,063,714,841	100%	0.6778

Source: Assessed Valuation amounts provided by the Forsyth County Tax Office.

Notes: (1) Tax year for registered vehicles is the same as fiscal year.

⁽²⁾ Assessed value is established at estimated market value. Real property was revalued on January 1 of 2013, 2017 and 2021. As of January 1, 1993, assessed value for registered vehicles is established monthly. Assessed value for all other property is established annually.

⁽³⁾ Tax Rates per \$100 Valuation. Direct Rate shown does not include Fire Tax District Rates. See Schedule 6 for complete Direct and Overlapping Tax Rates.

DIRECT AND OVERLAPPING PROPERTY TAX RATES FORSYTH COUNTY, NORTH CAROLINA

Last Ten Fiscal Years Page 1 of 2

	Tax Rates per \$100 Valuation, Year Ended June 30,									
	2022	2021	2020	2019	2018	2017	<u>2016</u>	2015	2014	2013
Forsyth County \$	0.6778	0.7435	0.7535	0.7235	0.7235	0.7310	0.7310	0.7168	0.7168	0.6740
Municipalities: (1)										
City of Winston-Salem	0.6124	0.6374	0.6374	0.5974	0.5974	0.5850	0.5650	0.5400	0.5300	0.4910
Combined Rate	1.2902	1.3809	1.3909	1.3209	1.3209	1.3160	1.2960	1.2568	1.2468	1.1650
Town of Bethania	0.3000	0.3000	0.3000	0.3000	0.3000	0.3000	0.3000	0.3000	0.3000	0.3200
Combined Rate	0.9778	1.0435	1.0535	1.0235	1.0235	1.0310	1.0310	1.0168	1.0168	0.9940
Letter Col	0.4450			0.4450					0.4450	
Village of Clemmons Combined Rate	0.1150 0.7928	0.1150 0.8585	0.1150 0.8685	0.1150 0.8385	0.1150 0.8385	0.1150 0.8460	0.1150 0.8460	0.1150 0.8318	0.1150 0.8318	0.1150 0.7890
Combined Nate	0.7328	0.8383	0.8085	0.8383	0.8383	0.0400	0.0400	0.0510	0.0510	0.7830
City of High Point	0.6475	0.6475	0.6475	0.6475	0.6475	0.6475	0.6500	0.6640	0.6750	0.6750
Combined Rate	1.3253	1.3910	1.4010	1.3710	1.3710	1.3785	1.3810	1.3808	1.3918	1.3490
Town of Kernersville	0.5590	0.5700	0.5700	0.5700	0.5545	0.5700	0.5425	0.5425	0.5275	0.4975
Combined Rate	1.2368	1.3135	1.3235	1.2935	1.2780	1.3010	1.2735	1.2593	1.2443	1.1715
City of King	0.4700	0.4220	0.4220	0.4220	0.4220	0.4220	0.4220	0.4220	0.4220	0.3999
Combined Rate	1.1478	1.1655	1.1755	1.1455	1.1455	1.1530	1.1530	1.1388	1.1388	1.0739
Town of Lewisville Combined Rate	0.1770 0.8548	0.1770 0.9205	0.1770 0.9305	0.1770 0.9005	0.1770 0.9005	0.1770 0.9080	0.1770 0.9080	0.1770 0.8938	0.1770 0.8938	0.1770 0.8510
Combined Rate	0.0340	0.9205	0.9303	0.9005	0.9003	0.9060	0.9080	0.0950	0.0930	0.6510
Town of Rural Hall	0.3100	0.3100	0.3100	0.3100	0.3100	0.3100	0.3100	0.3000	0.2800	0.2500
Combined Rate	0.9878	1.0535	1.0635	1.0335	1.0335	1.0410	1.0410	1.0168	0.9968	0.9240
Village of Tobaccoville	0.0500	0.0500	0.0500	0.0500	0.0500	0.0500	0.0500	0.0500	0.0500	0.0500
Combined Rate	0.7278	0.7935	0.8035	0.7735	0.7735	0.7810	0.7810	0.7668	0.7668	0.7240
Town of Walkertown	0.2000	0.2000	0.2000	0.2000	0.2000	0.2000	0.2000	0.2000	0.2000	0.2000
Combined Rate	0.8778	0.9435	0.9535	0.9235	0.9235	0.9310	0.9310	0.9168	0.9168	0.8740
Fire Terr Districtor (2)										
Fire Tax Districts: (2) Countywide Fire Service District	0.0039	0.0073	0.0073							
Beesons Crossroads	0.0950	0.0950	0.0950	0.0986	0.0880	0.0880	0.0880	0.0880	0.0800	0.0800
Combined Direct Rate	0.7767	0.8458	0.8558	0.8221	0.8190	0.8190	0.8190	0.8048	0.7968	0.7540
Beesons Crossroads Service	0.0950	0.0950	0.0950	0.0986	0.0880	0.0880	0.0880	0.0880		
Combined Direct Rate	0.7767	0.8458	0.8558	0.8221	0.8190	0.8190	0.8190	0.8048		
Belews Creek	0.1100	0.1100	0.1100	0.1136	0.1100	0.0750	0.0750	0.0750	0.0700	0.0700
Combined Direct Rate	0.7917	0.8608	0.8708	0.8371	0.8410	0.8060	0.8060	0.7918	0.7868	0.7440
City View	0.1000	0.1000	0.1050	0.1086	0.1050	0.0900	0.0800	0.0800	0.0800	0.0800
Combined Direct Rate	0.7817	0.8508	0.8658	0.8321	0.8360	0.8210	0.8110	0.7968	0.7968	0.7540
Clemmons Combined Direct Rate	0.0600 0.7417	0.0600 0.8108	0.0600 0.8208	0.0636 0.7871	0.0600 0.7910	0.0600 0.7910	0.0500 0.7810	0.0500 0.7668	0.0500 0.7668	0.0500 0.7240
Combined Direct Rate	0.7417	0.8108	0.8208	0.7871	0.7910	0.7910	0.7810	0.7008	0.7008	0.7240
Forest Hill	0.1150	0.1150	0.1150	0.1086	0.1050	0.0900	0.0850	0.0850	0.0750	0.0750
Combined Direct Rate	0.7967	0.8658	0.8758	0.8321	0.8360	0.8210	0.8160	0.8018	0.7918	0.7490
Griffith	0.0650	0.0650	0.0650	0.0586	0.0550	0.0550	0.0550	0.0550	0.0550	0.0550
Combined Direct Rate	0.7467	0.8158	0.8258	0.7821	0.7860	0.7860	0.7860	0.7718	0.7718	0.7290
Gumtree	0.1000	0.1000	0.1000	0.1036	0.1000	0.1000	0.1000	0.1000	0.0950	0.0850
Combined Direct Rate	0.1000	0.1000	0.1000	0.1036	0.1000	0.1000	0.1000	0.1000	0.0950	0.0850

DIRECT AND OVERLAPPING PROPERTY TAX RATES Schedule 6

FORSYTH COUNTY, NORTH CAROLINA

Last Ten Fiscal Years Page 2 of 2

Last rentrisear rears				Tax Rates	per \$100 Va	luation, Year	Ended June	30,		Bc 2 01 2
	2022	<u>2021</u>	2020	2019	2018	<u>2017</u>	<u>2016</u>	2015	<u>2014</u>	<u>2013</u>
Fire Tax Districts (cont.): (2)										
Horneytown	\$ 0.1500	0.1500	0.1500	0.1336	0.1220	0.1100	0.1100	0.1100	0.1100	0.1000
Combined Direct Rate	0.8317	0.9008	0.9108	0.8571	0.8455	0.8410	0.8410	0.8268	0.8268	0.7740
10			0.0750	0.0700			0.0550	0.0550	0.00=0	2 2 2 5 2
King Combined Direct Bate	0.0838	0.0750	0.0750	0.0786	0.0750	0.0750	0.0650	0.0650	0.0650	0.0650
Combined Direct Rate	0.7655	0.8258	0.8358	0.8021	0.7985	0.8060	0.7960	0.7818	0.7818	0.7390
Lewisville	0.0800	0.0800	0.0800	0.0836	0.0800	0.0800	0.0800	0.0780	0.0740	0.0600
Combined Direct Rate	0.7617	0.8308	0.8408	0.8071	0.8035	0.8110	0.8110	0.7948	0.7908	0.7340
Mineral Springs	0.1150	0.1150	0.1150	0.1086	0.1050	0.1050	0.0900	0.0850	0.0850	0.0750
Combined Direct Rate	0.7967	0.8658	0.8758	0.8321	0.8285	0.8360	0.8210	0.8018	0.8018	0.7490
Mineral Springs Service	0.1150	0.1150	0.1150	0.1086	0.1050	0.1050	0.0900	0.0850	0.0850	0.0750
Combined Direct Rate	0.7967	0.8658	0.8758	0.8321	0.8285	0.8360	0.8210	0.8018	0.8018	0.7490
Mount Tabor	0.0850	0.0850	0.0850	0.0786	0.0750	0.0750	0.0750	0.0750	0.0750	0.0750
Combined Direct Rate	0.7667	0.8358	0.8458	0.8021	0.7985	0.8060	0.8060	0.7918	0.7918	0.7490
Old Richmond	0.0950	0.0950	0.0950	0.0986	0.0950	0.0950	0.0950	0.0900	0.0900	0.0850
Combined Direct Rate	0.0930	0.0930	0.8558	0.0986	0.0930	0.8260	0.8260	0.8068	0.8068	0.7590
compiled birect nate	0.7.07	0.0.50	0.0550	0.0222	0.0103	0.0200	0.0200	0.000	0.0000	0.7000
Piney Grove	0.1400	0.1400	0.1400	0.1436	0.1300	0.1300	0.1300	0.1150	0.1150	0.1070
Combined Direct Rate	0.8217	0.8908	0.9008	0.8671	0.8535	0.8610	0.8610	0.8318	0.8318	0.7810
Salem Chapel	0.1109	0.1200	0.1200	0.1236	0.1200	0.1200	0.1200	0.0900	0.0900	0.0900
Combined Direct Rate	0.7926	0.8708	0.8808	0.8471	0.8435	0.8510	0.8510	0.8068	0.8068	0.7640
0 11 5 1	2 2522			0.000				0.0500		2 25 22
South Fork Combined Direct Rate	0.0600 0.7417	0.0600 0.8108	0.0600 0.8208	0.0636 0.7871	0.0600 0.7835	0.0600 0.7910	0.0600 0.7910	0.0500 0.7668	0.0500 0.7668	0.0500 0.7240
Combined Direct Rate	0.7417	0.8108	0.8208	0.7871	0.7833	0.7910	0.7910	0.7008	0.7008	0.7240
Suburban (Rural Hall)	0.1050	0.1100	0.1050	0.1086	0.1050	0.1050	0.1050	0.0960	0.0860	0.0750
Combined Direct Rate	0.7867	0.8608	0.8658	0.8321	0.8285	0.8360	0.8360	0.8128	0.8028	0.7490
Talley's Crossing	0.1000	0.1000	0.1050	0.1086	0.1050	0.1050	0.0900	0.0800	0.0800	0.0800
Combined Direct Rate	0.7817	0.8508	0.8658	0.8321	0.8285	0.8360	0.8210	0.7968	0.7968	0.7540
Triangle	0.0920	0.0920	0.0920	0.0956	0.0920	0.0920	0.0920	0.0920	0.0920	0.0800
Combined Direct Rate	0.7737	0.8428	0.8528	0.8191	0.8155	0.8230	0.8230	0.8088	0.8088	0.7540
Union Cross	0.1200	0.1200	0.1200	0.1236	0.1200	0.1200	0.1000	0.1000	0.1000	0.1000
Combined Direct Rate	0.8017	0.8708	0.8808	0.8471	0.8435	0.8510	0.8310	0.8168	0.8168	0.7740
Vienna	0.0850	0.0850	0.0850	0.0786	0.0750	0.0750	0.0750	0.0750	0.0750	0.0750
Combined Direct Rate	0.7667	0.8358	0.8458	0.8021	0.7985	0.8060	0.8060	0.7918	0.7918	0.7490
Walkertown (Northeast)	0.1000	0.1000	0.1000	0.1036	0.1000	0.1000	0.0950	0.0950	0.0870	0.0800
Combined Direct Rate	0.7817	0.8508	0.8608	0.8271	0.8235	0.8310	0.8260	0.8118	0.8038	0.7540
West Bend	0.0800	0.0800	0.0800	0.0836	0.0800	0.0800	0.0800	0.0780	0.0740	0.0600
Combined Direct Rate	0.7617	0.8308	0.8408	0.8071	0.8035	0.8110	0.8110	0.7948	0.7908	0.7340

Source:

Notes:

Property Tax Rates provided by the Forsyth County Tax Office

⁽¹⁾ Municipalities set their own direct rate. This rate, combined with the County Rate and any applicable Fire Tax District Rate, is the total

⁽²⁾ The Forsyth County Board of Commissioners sets each Fire Tax District Rate.

PRINCIPAL PROPERTY TAX PAYERS FORSYTH COUNTY, NORTH CAROLINA

Current Year and Nine Years Ago

				Percentage			Percentage
		2021		of Total	2012		of Total
		Assessed		Assessed	Assessed		Assessed
<u>Taxpayer</u>	Type of Business	<u>Valuation</u>	<u>Rank</u>	<u>Valuation</u>	<u>Valuation</u>	<u>Rank</u>	<u>Valuation</u>
R. J. Reynolds Industries, Inc	Tobacco, Foods, Petroleum and Transportation	\$ 1,063,900,118	1	2.47%	\$ 896,447,570	1	2.65%
Duke Energy Corporation	Electric Utility	602,834,907	2	1.40%	288,365,180	3	0.85%
Wells Fargo Bank NA	Banking	398,324,580	3	0.92%	292,816,580	2	0.87%
Caterpillar Inc	Manufacturer	271,423,871	4	0.63%			
Wexford Science & Technology, LLC	Real Estate Development	178,173,355	5	0.41%			
Novant Health Inc	Medical	152,477,722	6	0.35%			
JG Winston-Salem	Real Estate Management	147,578,047	7	0.34%	203,206,800	5	0.60%
American Homes 4 Rent	Real Estate Management	143,603,570	8	0.33%			
Firstkey Homes	Real Estate Management	121,898,348	9	0.28%			
Winston Salem Healthcare Development	Real Estate Management	115,309,973	10	0.27%			
Wake Forest University Health	Medical				149,143,550	7	0.44%
Wal-Mart	Retail				124,471,330	9	0.37%
Lowes Home Center	Retail				251,484,010	4	0.74%
Hanesbrands Inc.	Textiles				147,579,350	8	0.44%
Highwoods/Forsyth Partners	Real Estate Management				114,981,900	10	0.34%
Time Warner Entertainment	Television Utilities				189,945,680	6	0.56%
		\$ 3,195,524,491		7.40%	\$ 2,658,441,950		7.86%

Source: Assessed Valuation amounts provided by the Forsyth County Tax Office.

Note: Hanesbrands Inc. includes property previously reported under Sara Lee Corporation. Wells Fargo Bank NA includes property previously reported under Wachovia Bank NA

PROPERTY TAX LEVIES AND COLLECTIONS FORSYTH COUNTY, NORTH CAROLINA

Last Ten Fiscal Years

Collected within the

Fiscal Year	Total Tax	Fiscal Year of	the Levy	Collections in	Total Collection	ns to Date
Ended	Levy for		Percentage	Subsequent		Percentage
June 30	Fiscal Year	<u>Amount</u>	of Levy	<u>Years</u>	Amount	of Levy
2013	232,910,975	228,359,406	98.05%	3,813,328	232,172,734	99.68%
2014	234,215,900	230,760,638	98.52%	2,204,726	232,965,364	99.47%
2015	230,986,702	228,618,034	98.97%	1,681,794	230,299,828	99.70%
2016	241,192,603	239,063,497	99.12%	1,439,696	240,503,193	99.71%
2017	246,544,840	244,417,516	99.14%	1,293,863	245,711,379	99.66%
2018	259,184,864	257,172,253	99.22%	1,398,503	258,570,756	99.76%
2019	266,203,284	264,297,009	99.28%	1,176,586	265,473,595	99.73%
2020	281,867,417	279,198,788	99.05%	1,988,765	281,187,553	99.76%
2021	286,211,607	284,394,322	99.37%	903,197	285,297,519	99.68%
2022	293,652,311	291,834,443	99.38%		291,834,443	99.38%

RATIOS OF OUTSTANDING DEBT BY TYPE FORSYTH COUNTY, NORTH CAROLINA

Last Ten Fiscal Years

		Bonded Debt as a	
		Percentage of	Total
	General	Actual Taxable	Bonded
Fiscal	Obligation	Value of	Debt Per
<u>Year</u>	<u>Bonds</u>	Property ^a	Capita ^b
2013	506,841,054	1.47%	1,415.77
2014	467,559,237	1.42%	1,296.45
2015	492,044,964	1.53%	1,351.00
2016	452,707,749	1.38%	1,234.46
2017	543,957,057	1.62%	1,467.34
2018	503,677,229	1.41%	1,344.25
2019	595,792,576	1.63%	1,575.76
2020	550,875,637	1.47%	1,447.15
2021	649,080,268	1.69%	1,693.51
2022	597,184,121	1.39%	1,549.16

600	/erni		+-1	۸.		.:+:.	
GOV	/erni	mer	ıτaı	A	Œ۱	/ITI6	25

Fiscal <u>Year</u>	General Obligation Bonds	Certificates of <u>Participation</u>	Limited Obligation Bonds	Installment Purchase Obligations	Other Long Term Borrowing	Total Primary <u>Government</u>	Percentage of Personal <u>Income ^b</u>	Total Debt Per <u>Capita ^b</u>
2013	506,841,054	49,976,539	31,680,167	2,141,649	-	590,639,409	4.05%	1,649.84
2014	467,559,237	37,650,582	29,874,372	9,620,166	-	544,704,357	3.77%	1,510.36
2015	492,044,964	33,730,604	28,076,784	8,335,996	-	562,188,348	3.58%	1,543.60
2016	452,707,749	-	26,287,402	36,475,000	-	515,470,151	3.14%	1,405.60
2017	543,957,057	-	24,506,733	31,195,000	-	599,658,790	3.58%	1,617.60
2018	503,677,229	-	22,736,295	25,830,000	-	552,243,524	3.14%	1,473.87
2019	595,792,576	-	20,976,088	20,390,000	-	637,158,664	3.57%	1,685.17
2020	550,875,637	-	19,226,747	18,555,477	2,247,974	590,905,835	3.17%	1,552.31
2021	649,080,268	-	148,855,848	11,270,000	3,646,099	812,852,215	4.13%	2,120.81
2022	597,184,121	-	139,390,898	6,610,000	4,473,000	747,658,019	n/a	1,939.51

Notes: Details regarding the County's outstanding debt can be found in the notes to the financial statements.

^a See Schedule 5 for property value data.

^b See Schedule 12 for population and personal income data. The last year of personal income data was not published at the time of this schedule.

_

DIRECT AND OVERLAPPING GOVERNMENTAL ACTIVITIES DEBT FORSYTH COUNTY, NORTH CAROLINA

FORSYTH COUNTY, NORTH CAROLINA As of June 30, 2022

<u>Governmental Unit</u>	Debt <u>Outstanding</u>	Percentage Applicable to Forsyth <u>County ^a</u>		Estimated Share of Direct and Overlapping <u>Debt</u>
Debt repaid with property taxes				
City of Winston-Salem	\$ 211,130,320	100.0%	\$	211,130,320
Town of Kernersville	22,992,938	91.2%		20,969,559
Town of Lewisville	1,800,000	100.0%		1,800,000
Town of King	2,034,591	10.0%		203,443
City of High Point	136,681,223	0.7%		925,389
Other debt				
City of Winston-Salem	160,588,215	100.0%		160,588,215
City of High Point	177,543,000	0.7%	_	1,202,040
Subtotal, overlapping debt				396,818,966
County direct debt			_	747,658,019
Total direct and overlapping debt			\$_	1,144,476,985

Sources: Assessed value data used to estimate applicable percentages provided by the Forsyth County Tax Office or the governmental units. Debt outstanding data provided by each governmental unit.

Notes: Overlapping governments are those that coincide, at least in part, with the geographic boundaries of the County.

This schedule estimates the portion of the outstanding debt of those overlapping governments that is borne by the residents and businesses of Forsyth County. This process recognizes that, when considering the County's ability to issue and repay long-term debt, the entire debt burden borne by the residents and businesses should be taken into account. However, this does not imply that every taxpayer is a resident - and therefore responsible for repaying the debt - of each overlapping government.

^a For debt repaid with property taxes, the percentage of overlapping debt applicable is estimated using taxable assessed property values. Applicable percentages were estimated by determining the portion of another governmental unit's taxable assessed value which is within the County's boundaries and dividing it by each unit's total taxable assessed value. This approach was also used for the City of Winston-Salem's Other Debt.

LEGAL DEBT MARGIN INFORMATION FORSYTH COUNTY, NORTH CAROLINA

Schedule 11

Last Ten Fiscal Years (dollars in thousands)

Legal Debt Margin Calculation for Fiscal Year 2022	
Assessed Value of Taxable Property	\$ 43,063,715
Debt Limit - Eight percent (8%) of assessed value	3,445,097
Debt applicable to limit:	
General obligation bonds	597,184
Limited obligation bonds	139,391
Installment purchase obligations	6,610
Other long term borrowing	4,473
Total debt applicable to legal debt limit	747,658
Legal debt margin	\$ 2,697,439

		Fiscal Year								
	<u>2013</u>	<u>2014</u>	<u>2015</u>	<u>2016</u>	<u>2017</u>	<u>2018</u>	<u>2019</u>	<u>2020</u>	<u>2021</u>	2022
Debt Limit	\$ 2,749,014	2,639,184	2,575,929	2,626,091	2,686,948	2,859,226	2,931,845	2,988,420	3,072,802	3,445,097
Total net debt applicable to limit	 590,639	544,704	562,188	515,470	599,659	552,244	637,159	590,906	812,808	747,658
Legal debt margin	\$ 2,158,375	2,094,479	2,013,741	2,110,621	2,087,289	2,306,982	2,294,687	2,397,514	2,259,994	2,697,439
Total net debt applicable to the										
limit as a percentage of debt limit	21.5%	20.6%	21.8%	19.6%	22.3%	19.3%	21.7%	19.8%	26.5%	21.7%

Note: Under state law, the County's outstanding general obligation debt should not exceed eight percent (8%) of total assessed property value. By law, the general obligation debt subject to the limitation may be offset by amounts set aside for repaying general obligation bonds.

DEMOGRAPHIC AND ECONOMIC STATISTICS FORSYTH COUNTY, NORTH CAROLINA

Last Ten Calendar Years

Calendar <u>Year ^a</u>	Population ¹	Personal Income (000's) ²	Per Capita Personal Income ²	Median Age ³	Dropout Rates for <u>Grades 9-12</u> 4	Public School Enrollment ⁴	Private School Enrollment ^{5, b}	Unemployment Rate ⁶
2012	357,998	14,569,716	40,990	37.3	3.4%	52,860	4,691	8.9%
2013	360,646	14,457,236	40,348	37.5	2.7%	53,107	4,579	7.5%
2014	364,207	15,685,729	43,321	37.6	2.3%	53,693	4,494	6.0%
2015	366,725	16,403,372	45,042	37.7	2.8%	53,908	4,458	5.5%
2016	370,709	16,747,404	45,425	38.0	2.4%	54,162	4,505	4.9%
2017	374,689	17,599,958	47,390	38.2	2.5%	54,094	4,511	4.9%
2018	378,098	17,836,150	47,819	38.3	2.5%	53,438	4,255	3.8%
2019	380,663	18,630,684	49,247	38.4	3.1%	53,277	4,461	3.8%
2020	383,274	19,700,003	51,323	38.6	3.1%	49,728	4,675	7.4%
2021	385,489	n/a	n/a	39.4	2.7%	49,728	4,953	4.9%

Sources:

Notes

¹ Office of State Budget and Management. Subject to annual updates.

² U.S. Department of Commerce: Bureau of Economic Analysis. Population used in calculation may vary from OSBM population. Subject to annual updates.

³ U.S. Census Bureau. Subject to annual updates.

⁴ North Carolina Department of Public Instruction

⁵ State of North Carolina Division of Non-Public Education

⁶ North Carolina Department of Commerce

^a Personal Income and Per Capital Personal Income for 2021 had not been released by the Bureau of Economic Analyis or Census Bureau at the time of this schedule.

^b Private School Enrollment does not include special schools or home schools.

PRINCIPAL EMPLOYERS FORSYTH COUNTY, NORTH CAROLINA

Current Year and Ten Years Ago

		2022			2013	
			Percentage of			Percentage of
	Number of		Total County	Number of		Total County
<u>Employer</u>	Employees	<u>Rank</u>	Employment	Employees	<u>Rank</u>	Employment
Atrium Health Wake Forest Baptist ^a	18,570	1	10.3%	12,837	1	7.8%
Novant Health	11,010	2	6.1%	8,145	2	4.9%
Winston-Salem/Forsyth County School System	5,500	3	3.1%	6,692	3	4.1%
Truist Bank ^b	4,000	4	2.2%	2,200	8	1.3%
Wells Fargo Bank	3,500	5	1.9%	2,800	5	1.7%
Reynolds American	2,500	6	1.4%	3,000	4	1.8%
Hanesbrands, Inc.	2,400	7	1.3%	2,500	7	1.5%
City of Winston-Salem	2,287	8	1.3%	2,660	6	1.6%
Wake Forest University	2,270	9	1.3%	1,680	10	1.0%
Forsyth County	2,127	10	1.2%	2,029	9	1.2%
Total	54,164		30.1%	44,543		27.0%

^a Formerly Wake Forest University Baptist Medical Center

Sources: Direct from companies and institutions. Also provided by Greater Winston-Salem, Inc., as reported by individual companies and institutions. Data is now being collected regionally in some cases. County civilian labor force information used to calculate percentage of total employment provided by the North Carolina Department of Commerce.

^b Formerly BB&T

FULL-TIME-EQUIVALENT COUNTY GOVERNMENT EMPLOYEES BY FUNCTION/PROGRAM

FORSYTH COUNTY, NORTH CAROLINA

Last Ten Fiscal Years

Full-time	Fauivalent	Employees as	of June 30.

<u>Function</u>	<u>2013</u>	<u>2014</u>	<u>2015</u>	<u>2016</u>	<u>2017</u>	<u>2018</u>	<u>2019</u>	<u>2020</u>	<u>2021</u>	<u>2022</u>
General government	336	320	314	314	325	308	305	311	299	293
Public safety	771	781	784	782	786	774	790	813	806	791
Human services	667	662	661	661	710	693	688	688	649	644
Environmental protection	22	22	23	24	23	23	22	22	22	23
Community and										
economic development	5	5	5	4	5	5	11	17	16	17
Education	4	4	5	5	6	6	5	4	3	3
Culture and recreation	205	198	191	184	192	192	198	196	188	183
Total	2,061	2,015	2,010	1,992	2,047	2,001	2,019	2,051	1,983	1,954

Source: Forsyth County Finance Department

Notes: The County has full-time employees scheduled to work 40-hour (2,080 hours per year), 42-hour (2,184 hours per year), 42.5-hour (2,210 hours per year), 42.88-hour (2,230 hours per year), or 56-hour (2,912 hours per year) work weeks.

Full-time-equivalent employment is calculated by dividing total labor hours employed by the standard scheduled hours.

OPERATING INDICATORS BY FUNCTION FORSYTH COUNTY, NORTH CAROLINA

Last Ten Fiscal Years Page 1 of 2

<u>Function</u>	2012	2013	2014	2015	2016	2017	2018	2019	2020	2021
General government										
General services										
Number of facilities	46	47	47	47	41	42	44	42	42	42
Square footage - active	1,827,073	2,257,302	2,277,389	2,150,982	2,099,727	2,158,870	2,229,705	2,212,809	2,212,809	2,212,809
Assigned fleet vehicles	585	577	577	577	562	583	572	617	696	652
Register of deeds										
Deeds recorded	9,651	10,875	11,399	11,335	12,108	12,753	13,131	13,954	13,713	15,218
Real estate copies	21,542	24,193	18,413	15,795	17,735	18,138	17,483	16,759	11,775	7,308
Birth certificates	8,140	8,499	5,575	8,134	9,691	9,328	8,308	8,291	8,194	7,961
Marriage certificates	2,083	2,038	2,092	2,329	2,483	2,444	2,341	2,313	2,145	2,196
Vital records copies	59,439	62,319	60,826	65,744	65,740	67,406	63,206	64,357	61,418	73,195
Tax administration										
Current year levy collection percentage	97.91%	98.05%	98.43%	98.89%	99.04%	99.08%	99.17%	99.25%	99.00%	99.32%
Public safety										
Emergency management										
Responders receiving specialized training	474	125	125	125	75	390	212	175	286	280
Emergency services										
Emergency dispatches	30,912	31,349	29,348	29,364	30,311	31,512	32,298	34,051	33,698	36,385
Non-emergency dispatches	5,560	2,968	8,095	9,484	10,236	12,273	13,743	13,700	12,425	11,683
Fire										
Fire alarms (total dispatches)	3,738	4,058	7,518	7,241	7,711	8,110	8,506	9,453	8,186	7,490
Volunteer rescue squad response	28,846	10,478	19,744	20,060	20,942	19,850	18,371	19,027	15,439	8,986
911 calls received	89,006	44,444	89,695	93,542	98,333	102,769	98,170	99,959	104,494	118,121
Telephone calls processed	188,363	97,758	204,839	209,199	215,479	216,701	209,031	193,765	207,322	259,308
Sheriff										
Patrol service calls	47,669	74,125	66,409	80,851	83,851	76,016	81,189	88,782	77,957	78,574
Detention - avg. daily inmate population	775	695	761	731	684	766	797	835	634	563
Detention - avg. length of stay (in days)	21	20	22	21	22	23	25	28	45	26
Calls received (Animal Services)	14,902	14,650	12,583	11,077	10,671	11,007	10,547	10,899	8,499	10,109
Economic development										
Housing										
Homes rehabilitated	35	24	23	16	16	24	16	22	22	18
First time home buyers	24	15	33	39	36	35	29	22	27	18

(continued)

OPERATING INDICATORS BY FUNCTION FORSYTH COUNTY, NORTH CAROLINA

Last Ten Fiscal Years

Page 2 of 2


<u>Function</u>	2012	2013	2014	2015	2016	2017	2018	2019	2020	2021
Human services						'				
Public health										
Communicable disease investigations	1,418	1,536	1,648	1,640	1,253	751	292	128	4,238	33,660
Environmental health improvement permits	324	371	449	471	525	535	650	590	866	809
Social services										
Adult guardianships	227	229	278	338	328	306	311	224	228	216
Adoptions finalized	34	22	24	25	29	45	31	16	31	34
Child protective services investigations	2,893	2,724	2,952	2,819	3,514	3,686	3,292	3,689	3,556	3,856
Child day care clients served	37,639	36,994	34,941	33,423	32,505	n/a	n/a	n/a	n/a	n/a
Environmental protection										
Environmental assistance & protection										
Permits processed within prescribed timeframe	91%	91%	100%	100%	85%	85%	85%	90%	94%	95%
Correct air quality forecasting	78%	81%	78%	77%	81%	82%	80%	80%	84%	
Culture and recreation										
NC cooperative extension service										
Educational meetings attendance	5,493	4,145	2,824	4,522	5,423	6,581	2,965	2,807	2,732	1,846
Economic value of volunteer service	\$565,117	\$523,119	\$613,391	\$663,391	\$1,093,246	\$903,533	\$504,961	\$1,287,522	\$765 <i>,</i> 489	\$95,674
Library										
Number of libraries	10	10	10	10	10	10	10	10	10	10
Program Attendance	96,108	104,377	81,141	102,577	108,526	117,978	120,882	132,098	104,696	21,458
Materials Circulated	1,915,971	1,887,526	1,819,410	1,613,189	1,560,638	1,478,637	1,525,622	1,499,950	1,270,919	1,117,880
Recreation and parks										
Number of parks	11	11	11	11	11	11	11	11	11	11
Park visitors	2,854,524	3,192,212	3,716,992	4,256,936	4,376,870	4,114,472	4,714,586	5,139,851	6,039,138	5,318,092
Golf rounds played	56,553	52,038	51,370	52,513	51,950	52,090	47,584	41,863	58,597	63,838
Festival of lights - visitors	263,100	262,818	245,808	280,842	281,016	294,942	294,894	266,292	309,036	384,342
Education										
Winston-Salem/Forsyth County Schools										
Number of schools	80	79	81	81	81	80	80	79	79	79
Number of teachers	3,778	3,878	3,749	3,826	3,758	3,763	3,782	3,837	3,767	3,793
Forsyth Technical Community College										
Enrollment	9,941	9,881	12,968	13,036	12,238	11,477	11,306	11,450	11,450	10,309

Sources: Forsyth County Departments. North Carolina Department of Public Instruction. Forsyth Technical Community College. Fiscal Year 2021 is the most recent actual data available.

CAPITAL ASSET STATISTICS BY FUNCTION FORSYTH COUNTY, NORTH CAROLINA

Last Ten Fiscal Years

<u>Function</u>	2013	2014	2015	2016	2017	2018	2019	2020	2021	2022
General government										
General services										
Number of facilities ¹	47	48	44	41	41	43	44	43	42	44
Square footage - active ²	2,257,302	2,277,389	2,150,982	2,099,727	2,146,032	2,264,658	2,229,705	2,212,809	2,223,609	2,224,805
Fleet vehicles ³	575	569	562	577	571	574	617	632	666	638
Public safety ³										
Emergency medical services										
Assigned vehicles	34	34	34	35	38	38	39	41	48	49
Fire										
Assigned vehicles	17	16	14	15	14	14	14	14	14	15
Sheriff										
Assigned vehicles	237	227	229	238	234	237	265	282	319	305





Report of Independent Auditor on Internal Control over Financial Reporting and on Compliance and Other Matters Based on an Audit of Financial Statements Performed in Accordance with Government Auditing Standards

To the Honorable Members of the Board of County Commissioners Forsyth County, North Carolina

We have audited, in accordance with the auditing standards generally accepted in the United States of America and the standards applicable to financial audits contained in *Government Auditing Standards* issued by the Comptroller General of the United States, the financial statements of the governmental activities, each major fund, and the aggregate remaining fund information of Forsyth County, North Carolina (the "County"), as of and for the year ended June 30, 2022, and the related notes to the financial statements, which collectively comprise the County's basic financial statements, and have issued our report thereon dated January 30, 2023.

Report on Internal Control over Financial Reporting

In planning and performing our audit of the financial statements, we considered the County's internal control over financial reporting ("internal control") as a basis for designing audit procedures that are appropriate in the circumstances for the purpose of expressing our opinions on the financial statements, but not for the purpose of expressing an opinion on the effectiveness of the County's internal control. Accordingly, we do not express an opinion on the effectiveness of the County's internal control.

A deficiency in internal control exists when the design or operation of a control does not allow management or employees, in the normal course of performing their assigned functions, to prevent, or detect and correct, misstatements, on a timely basis. A material weakness is a deficiency, or a combination of deficiencies, in internal control, such that there is a reasonable possibility that a material misstatement of the entity's financial statements will not be prevented, or detected and corrected, on a timely basis. A significant deficiency is a deficiency, or a combination of deficiencies, in internal control that is less severe than a material weakness, yet important enough to merit attention by those charged with governance.

Our consideration of the internal control was for the limited purpose described in the first paragraph of this section and was not designed to identify all deficiencies in internal control that might be material weaknesses or significant deficiencies and therefore, material weaknesses or significant deficiencies may exist that were not identified. We identified a certain deficiency in internal control, described in the accompanying schedule of findings and questioned costs as item 2022-001, that we consider to be a material weakness.

Report on Compliance and Other Matters

As part of obtaining reasonable assurance about whether the County's financial statements are free from material misstatement, we performed tests of its compliance with certain provisions of laws, regulations, contracts, and grant agreements, noncompliance with which could have a direct and material effect on the financial statements. However, providing an opinion on compliance with those provisions was not an objective of our audit and, accordingly, we do not express such an opinion. The results of our tests disclosed no instances of noncompliance or other matters that are required to be reported under *Government Auditing Standards*.

County Response to Finding

Government Auditing Standards requires the auditor to perform limited procedures on the County's response to the finding identified in our audit and described in the accompanying schedule of findings and questioned costs. The County's response was not subjected to the other auditing procedures applied in the audit of the financial statements and, accordingly, we express no opinion on the response.

cbh.com

Purpose of This Report

The purpose of this report is solely to describe the scope of our testing of internal control and compliance and the results of that testing, and not to provide an opinion on the effectiveness of the County's internal control or on compliance. This report is an integral part of an audit performed in accordance with *Government Auditing Standards* in considering the County's internal control and compliance. Accordingly, this communication is not suitable for any other purpose.

Charlotte, North Carolina January 30, 2023

Cherry Bekaert LLP



Report of Independent Auditor on Compliance for Each Major Federal Program and on Internal Control over Compliance Required by the Uniform Guidance and the State Single Audit Implementation Act

To the Honorable Members of the Board of County Commissioners Forsyth County, North Carolina

Report on Compliance for Each Major Federal Program

Opinion on Each Major Federal Program

We have audited Forsyth County, North Carolina (the "County")'s compliance with the types of compliance requirements identified as subject to audit in the *OMB Compliance Supplement* and the *Audit Manual for Governmental Auditors in North Carolina*, issued by the Local Government Commission, that could have a direct and material effect on each of the County's major federal programs for the year ended June 30, 2022. The County's major federal programs are identified in the summary of auditor's results section of the accompanying schedule of findings and questioned costs.

In our opinion, the County complied, in all material respects, with the types of compliance requirements referred to above that could have a direct and material effect on each of its major federal programs for the year ended June 30, 2022.

Basis for Opinion on Each Major Federal Program

We conducted our audit of compliance in accordance with auditing standards generally accepted in the United States of America ("GAAS"); the standards applicable to financial audits contained in *Government Auditing Standards*, issued by the Comptroller General of the United States; the audit requirements of Title 2 U.S. *Code of Federal Regulations* Part 200, *Uniform Administrative Requirements, Cost Principles, and Audit Requirements for Federal Awards* ("Uniform Guidance") and the State Single Audit Implementation Act. Our responsibilities under those standards, Uniform Guidance, and the State Single Audit Implementation Act are further described in the *Auditor's Responsibilities for the Audit of Compliance* section of our report.

We are required to be independent of the County and to meet our other ethical responsibilities, in accordance with relevant ethical requirements relating to our audit. We believe that the audit evidence we have obtained is sufficient and appropriate to provides a reasonable basis for our opinion on compliance for each major federal program. Our audit does not provide a legal determination of the County's compliance with the compliance requirements referred to above.

Responsibilities of Management for Compliance

Management is responsible for compliance with the requirements referred to above and for the design, implementation, and maintenance of effective internal control over compliance with the requirements of laws, statutes, regulations, rules, and provisions of contracts or grant agreements applicable to the County's federal programs.

Auditor's Responsibilities for the Audit of Compliance

Our objectives are to obtain reasonable assurance about whether material noncompliance with the compliance requirements referred to above occurred, whether due to fraud or error, and express an opinion on the County's compliance based on our audit. Reasonable assurance is a high level of assurance but is not absolute assurance and, therefore, is not a guarantee that an audit conducted in accordance with GAAS, *Government Auditing Standards*, Uniform Guidance, and the State Single Audit Implementation Act will always detect material noncompliance when it exists. The risk of not detecting material noncompliance resulting from fraud is higher than for that resulting from error, as fraud may involve collusion, forgery, intentional omissions, misrepresentations, or the override of internal control. Noncompliance with the compliance requirements referred to above is considered material, if there is a substantial likelihood that, individually or in the aggregate, it would influence the judgment made by a reasonable user of the report on compliance about the County's compliance with the requirements of each major federal program as a whole.

cbh.com

In performing an audit in accordance with GAAS, *Government Auditing Standards*, Uniform Guidance, and the State Single Audit Implementation Act, we:

- Exercise professional judgment and maintain professional skepticism throughout the audit.
- Identify and assess the risks of material noncompliance, whether due to fraud or error, and design and
 perform audit procedures responsive to those risks. Such procedures include examining, on a test
 basis, evidence regarding the County's compliance with the compliance requirements referred to above
 and performing such other procedures as we considered necessary in the circumstances.
- Obtain an understanding of the County's internal control over compliance relevant to the audit in order
 to design audit procedures that are appropriate in the circumstances and to test and report on internal
 control over compliance in accordance with Uniform Guidance and the State Single Audit
 Implementation Act, but not for the purpose of expressing an opinion on the effectiveness of the
 County's internal control over compliance. Accordingly, no such opinion is expressed.

We are required to communicate with those charged with governance regarding, among other matters, the planned scope and timing of the audit and any significant deficiencies and material weaknesses in internal control over compliance that we identified during the audit.

Other Matters

The results of our auditing procedures disclosed instances of noncompliance which are required to be reported in accordance with Uniform Guidance and which is described in the accompanying schedule of findings and questioned costs as items 2022-004 and 2022-005. Our opinion on each major federal program is not modified with respect to these matters.

Government Auditing Standards requires the auditor to perform limited procedures on the County's response to the noncompliance findings identified in our audit described in the accompanying schedule of findings and questioned costs. The County's response was not subjected to the other auditing procedures applied in the audit of compliance and, accordingly, we express no opinion on the response.

Report on Internal Control over Compliance

Our consideration of internal control over compliance was for the limited purpose described in the *Auditor's Responsibilities for the Audit of Compliance* section above and was not designed to identify all deficiencies in internal control over compliance that might be material weaknesses or significant deficiencies in internal control over compliance and therefore, material weaknesses or significant deficiencies may exist that were not identified. However, as discussed below, we did identify certain deficiencies in internal control over compliance that we consider to be material weaknesses and significant deficiencies.

A deficiency *in internal control over compliance* exists when the design or operation of a control over compliance does not allow management or employees, in the normal course of performing their assigned functions, to prevent, or detect and correct, noncompliance with a type of compliance requirement of a federal program on a timely basis. A *material weakness in internal control over compliance* is a deficiency, or a combination of deficiencies, in internal control over compliance, such that there is a reasonable possibility that material noncompliance with a type of compliance requirement of a federal program will not be prevented, or detected and corrected, on a timely basis. We consider the deficiency in internal control over compliance described in the accompanying schedule of findings and questioned costs as item 2022-002 to be a material weakness.

A significant deficiency in internal control over compliance is a deficiency, or combination of deficiencies, in internal control over compliance with a type of compliance requirement of a federal program that is less severe than a material weakness in internal control over compliance, yet important enough to merit attention by those charged with governance. We consider the deficiencies in internal control over compliance described in the accompanying schedule of findings and questioned costs as items 2022-003 and 2022-004 to be significant deficiencies.

Our audit was not designed for the purpose of expressing an opinion on the effectiveness of internal control over compliance. Accordingly, no such opinion is expressed.

Government Auditing Standards requires the auditor to perform limited procedures on the County's response to internal control over compliance findings identified in our audit described in the accompanying schedule of findings and questioned costs. The County's response was not subjected to the other auditing procedures applied in the audit of compliance and, accordingly, we express no opinion on the response.

The purpose of this report on internal control over compliance is solely to describe the scope of our testing of internal control over compliance and the results of that testing based on the requirements of the Uniform Guidance and the State Single Audit Implementation Act. Accordingly, this report is not suitable for any other purpose.

Charlotte, North Carolina

Cherry Bekaert LLP

March 28, 2023



Report of Independent Auditor on Compliance for Each Major State Program and on Internal Control Over Compliance Required by the Uniform Guidance and the State Single Audit Implementation Act

To the Honorable Members of the Board of County Commissioners Mecklenburg County, North Carolina

Report on Compliance for Each Major State Program

Opinion on Each Major State Program

We have audited Forsyth County, North Carolina (the "County")'s compliance with the types of compliance requirements identified as subject to audit in the *Audit Manual for Governmental Auditors in North Carolina*, issued by the Local Government Commission, that could have a direct and material effect on each of the County's major State programs for the year ended June 30, 2022. The County's major State programs are identified in the summary of auditor's results section of the accompanying schedule of findings and questioned costs.

In our opinion, the County complied, in all material respects, with the types of compliance requirements referred to above that could have a direct and material effect on each of its major State programs for the year ended June 30, 2022.

Basis for Opinion on Each Major State Program

We conducted our audit of compliance in accordance with auditing standards generally accepted in the United States of America ("GAAS"); the standards applicable to financial audits contained in *Government Auditing Standards*, issued by the Comptroller General of the United States; the audit requirements of Title 2 U.S. *Code of Federal Regulations* Part 200, *Uniform Administrative Requirements, Cost Principles, and Audit Requirements for Federal Awards* ("Uniform Guidance") and the State Single Audit Implementation Act. Our responsibilities under those standards, Uniform Guidance and the State Single Audit Implementation Act are further described in the *Auditor's Responsibilities for the Audit of Compliance* section of our report.

We are required to be independent of the County and to meet our other ethical responsibilities, in accordance with relevant ethical requirements relating to our audit. We believe that the audit evidence we have obtained is sufficient and appropriate to provides a reasonable basis for our opinion on compliance for each major state program. Our audit does not provide a legal determination of the County's compliance with the compliance requirements referred to above.

Responsibilities of Management for Compliance

Management is responsible for compliance with the requirements referred to above and for the design, implementation, and maintenance of effective internal control over compliance with the requirements of laws, statutes, regulations, rules, and provisions of contracts or grant agreements applicable to the County's State programs.

Auditor's Responsibilities for the Audit of Compliance

Our objectives are to obtain reasonable assurance about whether material noncompliance with the compliance requirements referred to above occurred, whether due to fraud or error, and express an opinion on the County's compliance based on our audit. Reasonable assurance is a high level of assurance but is not absolute assurance and, therefore, is not a guarantee that an audit conducted in accordance with GAAS, *Government Auditing Standards*, Uniform Guidance, and the State Single Audit Implementation Act will always detect material noncompliance when it exists. The risk of not detecting material noncompliance resulting from fraud is higher than for that resulting from error, as fraud may involve collusion, forgery, intentional omissions, misrepresentations, or the override of internal control. Noncompliance with the compliance requirements referred to above is considered material, if there is a substantial likelihood that, individually or in the aggregate, it would influence the judgment made by a reasonable user of the report on compliance about the County's compliance with the requirements of each major state program as a whole.

cbh.com

In performing an audit in accordance with GAAS, *Government Auditing Standards*, Uniform Guidance, and the State Single Audit Implementation Act, we:

- Exercise professional judgment and maintain professional skepticism throughout the audit.
- Identify and assess the risks of material noncompliance, whether due to fraud or error, and design and
 perform audit procedures responsive to those risks. Such procedures include examining, on a test
 basis, evidence regarding the County's compliance with the compliance requirements referred to above
 and performing such other procedures as we considered necessary in the circumstances.
- Obtain an understanding of the County's internal control over compliance relevant to the audit in order
 to design audit procedures that are appropriate in the circumstances and to test and report on internal
 control over compliance in accordance with Uniform Guidance and the State Single Audit
 Implementation Act, but not for the purpose of expressing an opinion on the effectiveness of the
 County's internal control over compliance. Accordingly, no such opinion is expressed.

We are required to communicate with those charged with governance regarding, among other matters, the planned scope and timing of the audit and any significant deficiencies and material weaknesses in internal control over compliance that we identified during the audit.

Other Matters

The results of our auditing procedures disclosed an instance of noncompliance which is required to be reported in accordance with the State Single Audit Implementation Act and which is described in the accompanying schedule of findings and questioned costs as items 2022-005. Our opinion on each major State program is not modified with respect to this matter.

Government Auditing Standards requires the auditor to perform limited procedures on the County's response to the noncompliance findings identified in our audit described in the accompanying schedule of findings and questioned costs. The County's response was not subjected to the other auditing procedures applied in the audit of compliance and, accordingly, we express no opinion on the response.

Report on Internal Control over Compliance

Our consideration of internal control over compliance was for the limited purpose described in the *Auditor's Responsibilities for the Audit of Compliance* section above and was not designed to identify all deficiencies in internal control over compliance that might be material weaknesses or significant deficiencies in internal control over compliance and, therefore, material weaknesses or significant deficiencies may exist that were not identified. However, as discussed below, we did identify a certain deficiency in internal control over compliance that we consider to be a significant deficiency.

A deficiency *in internal control over compliance* exists when the design or operation of a control over compliance does not allow management or employees, in the normal course of performing their assigned functions, to prevent, or detect and correct, noncompliance with a type of compliance requirement of a state program on a timely basis. A *material weakness in internal control over compliance* is a deficiency, or a combination of deficiencies, in internal control over compliance, such that there is a reasonable possibility that material noncompliance with a type of compliance requirement of a state program will not be prevented, or detected and corrected, on a timely basis.

A significant deficiency in internal control over compliance is a deficiency, or combination of deficiencies, in internal control over compliance with a type of compliance requirement of a state program that is less severe than a material weakness in internal control over compliance, yet important enough to merit attention by those charged with governance. We consider the deficiency in internal control over compliance described in the accompanying schedule of findings and questioned costs as item 2022-003 to be a significant deficiency.

Our audit was not designed for the purpose of expressing an opinion on the effectiveness of internal control over compliance. Accordingly, no such opinion is expressed.

Government Auditing Standards requires the auditor to perform limited procedures on the County's response to internal control over compliance findings identified in our audit described in the accompanying schedule of findings and questioned costs. The County's response was not subjected to the other auditing procedures applied in the audit of compliance and, accordingly, we express no opinion on the response.

The purpose of this report on internal control over compliance is solely to describe the scope of our testing of internal control over compliance and the results of that testing based on the requirements of the Uniform Guidance. Accordingly, this report is not suitable for any other purpose.

Charlotte, North Carolina

Cherry Bekaert LLP

March 28, 2023

Grantor / Pass-through Grantor / Program Title	Assistance Listing Number	Federal/State Pass-Through Grantor's Number	Fed. (Direct & Pass-through) Expenditures	State Expenditures	Passed-through to Subrecipients
Federal Awards:	Number	Grantor 3 Number	Experialtures	Experiarcies	Subrecipients
U.S. Dept. of Health and Human Services					
Administration for Children and Families					
Passed-through the N.C. Dept. of Health and Human Services: Division of Social Services:					
Temporary Assistance for Needy Families:					
TANF Administration	93.558		\$ 242,970 \$	-	\$
TANF Services/Domestic Violence	93.558	-	1,252,823	, _	7
TANF Child Protective Services/Foster Care/Adoption	93.558	-	490,197	_	
TANF Incentives	93.558	-	-	133	
Total TANF Cluster	30.330		1,985,990	133	-
Total TAIN Cluster			1,565,550		-
Child Support Enforcement Administration	93.563	-	2,758,297	_	
Child Support Incentive	93.563	-	427,109	_	
Child Support Reimbursement	93.563	-	22,382	-	
Child Support Enforcement Fees	93.563	-	46,180	-	
Low Income Home Energy Assistance:			,		
Low Income Home Energy Assistance Administration	93.568	-	275,033	_	
Low Income Home Energy Assistance Crisis Intervention	93.568	-	969,388	_	
Low Income Home Energy Assistance Payments	93.568	-	1,957,870	_	
COVID-19: Low-Income Energy Assistance Program (LIEAP)	93.568	_	2,214,014	_	
Low Income Household Water Assistance Program	93.499	-	1,021,405	_	
Child Welfare Services - State Grants:	33.133		1,021,103		
Child Welfare Services Permanency Special/Regular	93.645	_	103,062	_	
Child Welfare Services Adoption Assistance	-	_	-	41	
Family Reunification	93.556	-	83,480	-	
Foster Care Caseworker Visit	93.556	_	12,580	_	
Foster Care and Adoption Cluster: (Note 3)	33.330		12,500		
Title IV-E Foster Care Administration	93.658	_	657,535		
Title IV-E Foster Care	93.658	_	535,390	108,967	
Title IV-E Foster Care Child Protective Services	93.658	_	62,756	100,507	
Title IV-E Maximization	93.658	_	481,486	738,779	
State Foster Care/HIV	-	_	401,400	172,410	
CPS State	93.658	_	131,178	179,063	
Adoption Assistance	93.659	_	182,421	175,005	
Total Foster Care and Adoption Cluster (Note 3)	33.033		2,050,766	1,199,219	-
·			2,030,766	1,199,219	
Social Services Block Grant:	02.667		1 400 007	F1 404	
Social Services Block Grant Administration	93.667	-	1,489,987	51,404	
Social Services Block Grant In Home Services	93.667	-	60,501		
Social Services Block Grant Adult Day Care	93.667	-	73,322	59,378	
Social Services Block Grant Adult Protective Services	93.667	-	34,980	100.003	
Chafee Foster Care - Independent Living	93.674	-	17,218	199,692	
Subsidized Child Care (Note 3)					
Child Care and Development Fund Cluster					
Division of Social Services:	03.500		(24.212		
Child Care and Development Fund Administration	93.596	-	624,312		
Centers for Medicare and Medicaid Services					
Passed-through the N.C. Dept. of Health and Human Services:					
Division of Social Services:	00				
State Children's Insurance Program - N.C. Health Choice Administration	93.767	-	187,210	7,957	
Medicaid Cluster					
Medical Assistance Program:					
Medical Assistance Administration	93.778	-	6,343,919	-	
Adult Home Specialist	93.778	=	93,985	29,671	
MAC CORD Transp	93.778	-	228,194	-	
Medical Assistance Transportation Administration	93.778	=	267,375	=	
State/County Special Assistance	93.778	-	174,302	-	

	Assistance Listing	Federal/State Pass-Through	Fed. (Direct & Pass-through)	State	Passed-through to
Grantor / Pass-through Grantor / Program Title	Number	Grantor's Number	Expenditures	Expenditures	Subrecipients
U.S. Dept. of Health and Human Services (cont)					
Passed-through the N.C. Dept. of Health and Human Services: Division of Social Services:					
Division of Medical Assistance:					
Non-Emergency Medicaid Transportation	93.778	-	\$ 41,059 \$	<u> </u>	\$
Total Medicaid Cluster			7,148,834	29,671	-
Administration on Aging					
Passed-through the N.C. Dept. of Health and Human Services:					
Division of Aging:					
Family Caregiver Support	93.052	=	133,403	6,902	140,305
Social Services Block Grant	93.667	-	66,831	1,909	47,257
Aging Cluster:					
Passed-through Piedmont Regional Council of Government: Access	93.044		335,015	19,707	354,722
HCCBG	93.044	_	392,903	19,911	300,807
Nutrition	33.044		332,303	15,511	300,807
Congregate Nutrition	93.045	-	84,288	3,277	87,565
Home Delivery Nutrition	93.045	-	426,727	9,702	436,429
NSIP Supplement	93.053	_	141,649	-	141,649
Total Aging Cluster			1,380,582	52,597	1,321,172
. Octain garage classes			2,550,552	32,337	
Total Administration of Aging			1.580.816	61,408	1,508,734
Centers for Disease Control and Prevention			1,550,610		1,500,70
Passed-through the N.C. Dept. of Health and Human Services:					
Division of Public Health:					
Project Grants and Cooperative Agreements for					
North Carolina's TB Elimination and Laboratory Project	93.116	_	26,427	_	
Healthy Communities	93.991	_	26,289	_	
Prevent Disease, Disability, & Death from Vaccine Prevention	93.268	_	68,510	_	
Cooperative Agreements for State-Based Comprehensive:					
CancerPrevention and Control for State	93.898	=	33,525	-	
BCCP Wisewoman Project	93.436	-	245	-	
Immunization and Vaccines for Children	93.268		181,913	-	
North Carolina Overdose Data to Action	93.136	-	83,898	-	
NC's Intergrated HIV Surveillance and Prevention Project	93.940	-	30,452	-	
PHER Cities Readiness	93.069	=	55,515	-	=
Health Resources and Services Administration					
Passed-through the N.C. Dept. of Health and Human Services:					
Division of Public Health:					
Eliminating Disparities in Perinatal Health	93.926	-	194,563	-	
Maternal and Child Health	93.994	-	17,868	13,402	
Maternal and Child Health	93.994	-	176,112	-	
Refugee Cash and Medical Assistance Program	93.566	-	2,820	-	
Temporary Assistance for Needy Families	93.558	-	44,856	-	
NC Statewide Family Planning Program	93.217	-	168,324	-	
National Initative to Address COVID-19 Health Disparities	93.391	-	7,009	-	-
ELC for Prevention and Control of Emergeing Infectious Diseases	93.323		1,644,999		
PHER Cities Readiness	93.354	-		-	_
Total U.S. Dept. of Health and Human Services	95.554	-	54,196 27,962,257	1,622,305	1,508,734
I. S. Dept. of Housing and Urban Development Community Planning and Development					
Passed-through N.C. Housing Finance Agency:					
Addiction Recovery Care building uplift				130,000	
NCHFA Single Family Rehabilitation	14.239	-	229,008	150,000	- -
NCHFA Single Family Kenabintation	14.233	-	-	100,000	-
NGTITA ONI		-	-	100,000	

For the Year Ended June 30, 2022					
Grantor / Pass-through Grantor / Program Title	Assistance Listing Number	Federal/State Pass-Through Grantor's Number	Fed. (Direct & Pass-through) Expenditures	State Expenditures	Passed-through to Subrecipients
U. S. Dept. of Housing and Urban Development (cont)	Number	Grantor's Number	Experiultures	Lxperiuitures	Subrecipients
Community Planning and Development					
Passed through N. C. Department of Commerce:					
Passed through City of Winston-Salem:					
HOME Investment Partnerships Program:	14.239	M18-DC-37-0204 \$	7F 022 . Ć		\$ -
2018 Winston-Salem/Forsyth County HOME Consortium 2019 Winston-Salem/Forsyth County HOME Consortium	14.239	M19-DC-37-0204 3	75,022 \$ 164,815	_	· -
2020 Winston-Salem/Forsyth County HOME Consortium	14.239	M20-DC-37-0204	112,277	_	_
2021 Winston-Salem/Forsyth County HOME Consortium	14.239	M21-DC-37-0204	40,300	-	-
Total U. S. Dept. of Housing and Urban Development			621,422	230,000	
U.S. Dept. of Agriculture					
Food and Nutrition Service					
Passed-through the N.C. Dept. of Health and Human Services: Division of Social Services:					
Supplemental Nutrition Assistance Program (SNAP) Cluster:					
State Administrative Matching Grants:					
SNAP Administration	10.561	-	2,560,633	-	-
SNAP Incentives	10.561	-	33,495	-	-
SNAP Fraud Administration	10.561	-	260,685		
Total SNAP Cluster			2,854,813		
Division of Public Health:					
Special Supplemental Nutrition Program for					
Women, Infants, & Children:					
Administration	10.557	-	1,706,354	-	=
Emergency Watershed Protection Program Total U. S. Dept. of Agriculture	10.923	-	249,989 4,811,156		
· ·			.,,		
Environmental Protection Agency					
Direct Programs:	66.034		121 202		
Surveys, Studies, Investigations and Special Purpose Grants Office of Air and Radiation:	00.034	-	131,203	-	-
Air Pollution Control Program Support	66.001	-	484,388		
Total Environmental Protection Agency			615,591		-
U.S. Dept. of Treasury					
Direct Programs:					
COVID-19: Coronavirus State and Local Fiscal Recovery Funds	21.027	-	9,513,808		
COVID-19: Emergency Assistance Program (ERAP)	21.023	-	6,636,522		
Passed through State of North Carolina Pandemic Response Office:					
COVID-19 Nurse Family Partnership	21.019	-	120,000		
COVID-19: Emergency Assistance Program (ERAP)	21.023	ERA1-2021-0004, ERA2-	15,959,105		-
Passed through City of Winston-Salem:		2022-0004		-	
COVID-19: Emergency Assistance Program (ERAP)	21.023	-	4,918,393	-	-
Total U.S. Dept. of Treasury			37,147,827.57	-	-
U.S. Dept. of Justice					
Office of Justice Programs					
Office of Justice Programs					
Bureau Of Justice Assistance	16.738	2019-DJ-BX-0503	06 556		
2019 Justice Assistance Grant Program 2020 Justice Assistance Grant Program Coronovirus Supplement	16.738	- 7012-D1-DV-0202	96,556 74,912	-	-
Total U.S. Dept. of Justice	10.750		171,468		
<u>Total federal awards</u>			71,329,722	1,852,305	1,508,734

For the Year Ended June 30, 2022		5 1 1/5 ·	5 1 /5:		- Lui :
	Assistance Listing	Federal/State Pass-Through	Fed. (Direct & Pass-through)	State	Passed-through to
Grantor / Pass-through Grantor / Program Title	Number	Grantor's Number	Expenditures	Expenditures	Subrecipients
State Awards:					
N.C. Dept. of Health and Human Services					
Division of Social Services:					
State Adoption Fund		- \$	- \$	2,400 \$	-
Share the Warmth		-	-	32,869	-
Child WLFR STNHM SVC		-	-	120,307	-
ST COS Caseload Reduction		=	-	113,516	=
General Aid to Counties / PH Capacity Building		-	-	205,554	-
HIV/STD State		-	-	154,773	-
TB Control		=	-	54,354	=
Breast and Cervical Cancer State		-	-	37,700	
Women's Health Service Funds Health Communities		-	-	15,862 3,747	-
Division of Child Development:		-	-	3,747	-
Passed-through Forsyth Early Childhood Partnership:					
General Communicable Disease Control		_	_	17,760	_
Child Health		_	-	141,046	-
Maternal Health				90,522	
School Nurse Funding Initiative		-	-	100,123	-
Public Health Pest Management		-	_	15,440	-
Minority Diabetes Prevention Program		<u>-</u>	-	176,266	=
Healthy Beginnings		-	-	77,541	-
Family Planning - State		-	-	51,258	-
Nurse Family Partnership		-	-	518,425	-
Division of Aging:					
Passed-through Piedmont Regional Council of Government					
In-Home Services:					
Congregate Meals		-	-	10,923	10,923
State Funds		-	-	503,084	345,859
Home Delivery Nutrition		-	-	382,341	382,341
State Appropriation		-	-	7,348	5,051
Senor Services General Purpose		-	-	24,661	21,386
Access		-		99,649	99,649
Total N.C. Dept. of Health and Human Services			<u> </u>	2,957,469	865,209
N.C. Dept. of Natural and Cultural Resources					
Land and Water Fund		-	-	640,000	-
Division of State Library:					
State Aid to Libraries		-	-	382,185	-
Office of Archives and History					
State Historical Preserveation Office		-		12,000	
Total N.C. Dept. of Cultural and Natural Resources			-	1,034,185	=
No. 2 (2) 1			, ,		
N.C. Dept. of Agriculture					
Emergency Watershed Protection Program				130,541	-
Total N.C. Dept. of Agriculture			<u> </u>	130,541	
N.C. Dept. of Environmental Quality					
Air Quality Mobile Source Program				214,058	
Food and Lodging Permit Distribution		_	_	56,142	_
SWC - Agricultural Cost Share Program		_	_	22,964	_
SWC - Administration and Technical Assistance		_	-	3,600	-
Total N.C. Dept. of Environmental Quality			·	296,764	
rotal N.C. Dept. of Environmental Quanty			 -	250,704	
N.C. Department of Information Technology					
NC 911 Board					
911 Fund Grant		-	<u> </u>	313,896	=
Total N.C. Dept. of Information Technology			-	313,896	-
N.C. Donortmont of Bublic Safatu					
N.C. Department of Public Safety				040.053	040.050
Juvenile Justice and Delinquency Prevention		-		940,852	940,852
Total N.C. Dept. of Public Safety			<u> </u>	940,852	940,852
N.C. Dept. of Public Instruction					
Public School Building Capital Fund		0-002-933	-	3,648,510	-
or o				-,,	

Forsyth County, North Carolina Schedule of Expenditures of Federal and State Awards For the Year Ended June 30, 2022

Grantor / Pass-through Grantor / Program Title	Assistance Listing Number	Federal/State Pass-Through Grantor's Number	Pá	ed. (Direct & ass-through) xpenditures	State Expenditures	Passed-through to Subrecipients
State Awards:						
N.C. Dept. of Transportation						
Rural Operating Assistance Program:						
Elderly and Disabled Transportation Assistance		9.9050716	\$	- \$	5,419 \$	5,419
State Aid to Airports:						
Payroll Grant				=	116,162	-
Runway 15-33 Rehabilitation		36244.37.8.1		-	6,539,009	-
Taxiway Lima and Ram				=	118,718	-
Taxiway Q		36244.37.7.4		-	29,897	-
Runway Drain Repairs		36237-26.15.1		<u> </u>	46,650	
Total N.C. Dept. of Transportation				<u> </u>	6,855,855	5,419
Total state awards				<u> </u>	16,178,072	1,811,480
Total federal and state awards			\$	71,329,722 \$	18,030,377 \$	3,320,214

Notes to the Schedule of Expenditures of Federal and State Awards For the Year Ended June 30, 2022

(1) Basis of Presentation

The accompanying schedule of expenditures of federal and State awards (SEFSA) includes the federal and state grant activity of Forsyth County, North Carolina (the "County") under the program of the federal government and the State of North Carolina for the year ended June 30, 2022. The information in this SEFSA is presented in accordance with the requirements of Title 2 US Code of Federal Regulations Part 200, Uniform Administrative Requirements, Cost Principles, and Audit Requirements for Federal Awards and the State Single Audit Implementation Act. Because the SEFSA presents only a selected portion of the operations of the County it is not intended to and does not present the financial position, changes in net position or cash flows of the County.

(2) Summary of Significant Accounting Policies

Expenditures reported in the SEFSA are reported on the modified accrual basis of accounting. Such expenditures are recognized following the cost principles contained in Uniform Guidance, wherein certain types of expenditures are not allowable or are limited as to reimbursement. Forsyth County has elected not to use the 10-percent de minimis indirect cost rate as allowed under the Uniform Guidance.

(3) Clusters

The following are clustered by the NC Department of Health and Human Services and are treated separately for state audit requirements: Foster Care and Adoption, Subsidized Child Care.

FORSYTH COUNTY, NORTH CAROLINASCHEDULE OF FINDINGS AND QUESTIONED COSTS

YEAR ENDED JUNE 30, 2022

Section I – Summary of Auditor's Results	
Financial Statements Type of auditor's report issued on whether the financial Statements were prepared in accordance with GAAP:	Unmodified
Internal control over financial reporting:	
Material weakness(es) identified?	X yes no
 Significant deficiency(ies) identified that are not considered to be material weaknesses? 	yes <u>X</u> no
Noncompliance material to financial statements noted?	yesX no
Federal Awards Internal control over major federal programs:	
Material weakness(es) identified?	X yes no
 Significant deficiency(ies) identified that are not considered to be material weaknesses? 	X yes none reported
Noncompliance material to federal awards?	yesX no
Type of auditor's report issued on compliance for major federal programs:	Unmodified
Any audit findings disclosed that are required to be reported in accordance with the 2 CFR 200.516 (a)?	X no
Identification of major federal programs:	
<u>Federal Assistance Listing Number</u> 21.023	Names of Federal Program or Cluster COVID-19: Emergency Rental Assistance
21.027	Program COVID-19: Coronavirus State and Local Fiscal Recovery Fund
93.658	Foster Care
93.659	Adoption Assistance
93.568	Low-Income Home Energy Assistance Program
93.778	Medicaid Cluster
Dollar threshold used to distinguish between Type A and Type B Programs:	<u>\$ 2,136,360</u>
Auditee qualified as low-risk auditee?	X ves no

SCHEDULE OF FINDINGS AND QUESTIONED COSTS

YEAR ENDED JUNE 30, 2022

State Awards Internal control over major state programs:	
Material weakness(es) identified?	yes <u>X</u> no
 Significant deficiency(ies) identified that are not considered to be material weaknesses? 	X yes none reported
Noncompliance material to state awards?	yesXno
Type of auditor's report issued on compliance for major state programs:	Unmodified
Any audit findings disclosed that are required to be reported in accordance with the Audit Manual for Governmental Auditors in North Carolina?	Xyes no
Identification of major state programs:	

Names of State Program or Cluster

DSS Croscutting
Land and Water Fund
Public Lottery Funds
State Aid for Airports
Foster Care and Adoption State Cluster

Section II – Financial Statement Findings

Material Weakness Finding 2022-001

Criteria: Under generally accepted accounting principles ("GAAP"), revenues related to government-mandated nonexchange transactions should be recognized when all applicable eligibility requirements are met.

Condition: The County recognized revenue related to two federal grant programs in fiscal year 2021 prior to incurring eligible expenditures under the grant agreements.

Effect: The County overstated its beginning fund balance and beginning net position in the pandemic response fund and governmental activities, respectively, by \$23,146,113. The County also understated its unearned revenue reported for the pandemic response fund and governmental activities by \$23,146,113.

Cause: The County did not have a process in place to ensure federal grants received in advance were properly expended prior to recognizing the related revenue.

Recommendation: We recommend the County verify all grants received in advance are properly accounted for and reconciled with eligible expenditures incurred to ensure proper revenue recognition in accordance with GAAP.

Views of Responsible Officials: Management agrees with the finding and is implementing procedures to correct this which is further discussed in the corrective action plan.

Corrective Action Plan: See Corrective Action Plan prepared by the County.

SCHEDULE OF FINDINGS AND QUESTIONED COSTS

YEAR ENDED JUNE 30, 2022

Section III - Federal Award Findings and Questioned Costs

U.S. Department of Health and Human Services
Passed through the North Carolina Department of Health and Human Services
Program Name: Low-Income Home Energy Assistance Program
Federal Assistance Listing Number: 93.568
Material Weakness - Eligibility
Finding 2022-002

Criteria: In accordance with Section 200.303 of the Uniform Grant Guidance, a non-federal entity must establish and maintain effective internal control over the Federal award that provides reasonable assurance that the non-federal entity is managing the Federal award in compliance with Federal statutes, regulations, and the terms and conditions of the Federal award.

Condition: While the County noted reviews had taken place, the County does not have a formal policy for supervisor reviews of eligibility determinations related to this program. Further, the County did not retain copies of all reviews that were completed during the year.

Context: We tested a sample of 60 approved applications out of over 5,700 total applications approved during the year, in which it was noted the County did not have a formalized process for documenting their review of eligibility determinations.

Effect: The County could have provided funding to ineligible recipients or amounts that exceeded the allowable limits which resulted in guestioned costs.

Questioned Costs: None.

Cause: There is no formal policy or checklist to document the review process in place.

Recommendation: We recommend the County develop a formal checklist that is specific to what is being reviewed for each approved application, including but not limited to reviewing income support documentation and the income limit calculation, and ensure it is being completed prior to disbursing funds to the applicant.

Views of responsible officials: Management agrees with the finding and is implementing procedures to correct this which is further discussed in the corrective action plan.

Corrective Action Plan: See Corrective Action Plan prepared by the County.

SCHEDULE OF FINDINGS AND QUESTIONED COSTS

YEAR ENDED JUNE 30, 2022

U.S. Department of Health and Human Services

Pass-through Entity: North Carolina Department of Health and Human Services

Program Name: Medical Assistance Federal Assistance Listing Number: 93.778

Significant Deficiency - Eligibility

Finding 2022-003

Criteria: In accordance with Section 200.303 of the Uniform Grant Guidance, a non-federal entity must establish and maintain effective internal control over the Federal award that provides reasonable assurance that the non-federal entity is managing the Federal award in compliance with Federal statutes, regulations, and the terms and conditions of the Federal award.

Condition: The County did not follow up with individuals after reviews were complete in accordance with its policies on a consistent basis.

Context: There were 14 instances out of 60 program participants tested in which the County did not remediate the errors identified timely.

Effect: The caseworkers that had errors identified in their eligibility determinations were not notified timely of the issues which could result in on going error.

Cause: The County has a policy in place but does not have a way to ensure the policy is being enforced.

Recommendation: We recommend that the County assign individuals to ensure all reviews are taking place timely in accordance with its policy including timely follow up with case workers once the review is complete.

Views of responsible officials: Management agrees with the finding and is implementing procedures to correct this which is further discussed in the corrective action plan.

Corrective Action Plan: See Corrective Action Plan prepared by the County.

FORSYTH COUNTY, NORTH CAROLINA SCHEDULE OF FINDINGS AND QUESTIONED COSTS

YEAR ENDED JUNE 30, 2022

U.S. Department of Treasury
Federal Program Name: Emergency Rental Assistance Program
Assistance Listing Number 21.023
Significant Deficiency and Non-Material Non-Compliance - Reporting
Finding 2022-004

Criteria: In accordance with Section 200.303 of the Uniform Grant Guidance, a non-federal entity must establish and maintain effective internal control over the Federal award that provides reasonable assurance that the non-federal entity is managing the Federal award in compliance with Federal statutes, regulations, and the terms and conditions of the Federal award.

Condition: While the County noted it has a review process in place for submitted reports, there was no evidence that the review took place. Additionally, copies of certain reports submitted were not retained.

Context: We tested nine reports out of thirty-eight submitted during the year and found all nine did not have evidence that a review took place prior to submission and the date it was submitted. Additionally, copies of four out of the nine reports had not been retained on file.

Effect: We could not determine if the County was compliant with certain reporting requirements or that reports were reviewed and submitted timely.

Cause: The County did not retain all reports submitted through the Treasury or State website including proof of review and date of submission.

Recommendation: We recommend the County save a copy of all reports, along with evidence of all supporting documentation to the County's records and including who prepared and reviewed the report prior to submission.

Views of responsible officials: Management agrees with the finding and is implementing procedures to correct this, which is further discussed in the corrective action plan.

SCHEDULE OF FINDINGS AND QUESTIONED COSTS

YEAR ENDED JUNE 30, 2022

U.S. Department of Health and Human Services Federal Program Name: Foster Care and Adoption Assistance Assistance Listing Number 93.658; 93.659 Non-Material Non-Compliance - Eligibility Finding 2022-005

Criteria: In accordance with Section 200.303 of the Uniform Grant Guidance, a non-federal entity must establish and maintain effective internal control over the Federal award that provides reasonable assurance that the non-federal entity is managing the Federal award in compliance with Federal statutes, regulations, and the terms and conditions of the Federal award.

Condition: We were not able to obtain one of the family service agreements required to be completed during the year under audit due to turnover and the County not having a formalized policy in place.

Context: There was one instance out of 25 program participants tested where the family service agreement could not be provided for the period under audit. The County was able to provide a family service agreement completed for the period prior and subsequent to the period under audit.

Effect: The County was not in compliance with forms that are required to be completed each year that a child is in the Foster Care system.

Cause: The County did not have a process in place ensure the form is completed timely and kept on file when turnover occurs.

Recommendation: We recommend the County implement a process to ensure the Family Services Agreement is completed timely and retained on file.

Views of responsible officials: Management agrees with the finding and is implementing procedures to correct this, which is further discussed in the corrective action plan.

Section IV - State Award Findings and Questioned Costs

Findings 2022-003 and 2022-005 as listed in Section III *Federal Award Findings and Questioned Costs* are also considered to be state award findings.

Section V - Schedule of Prior Year Audit Findings

2021-001 - Corrected

2021-002 - Corrected

2021-003 - Repeated as finding 2022-003

Terri L. Goodman, CPA CHIEF FINANCIAL OFFICER

Michael J. Phelps, CPA
DEPUTY CHIEF FINANCIAL OFFICER



Lee H. Plunkett
ASSISTANT CHIEF FINANCIAL OFFICER

Miranda C. Stafford
CONTROLLER & ACCOUNTING MANAGER

FINANCE DEPARTMENT

FORSYTH COUNTY, NORTH CAROLINA SCHEDULE OF CORRECTIVE ACTION PLAN

FOR THE FISCAL YEAR ENDED JUNE 30, 2022

Section II. Financial Statement Findings

Finding 2022-001, Material Weakness

Summary of Finding 2022-001: The County recognized revenue related to two federal grant programs in fiscal year 2021 prior to incurring eligible expenditures under the grant agreements.

Response and Corrective Action Plan: The County recognized \$23,146,113 of revenue in the Pandemic Response fund in the prior year that should have been presented as unearned revenue. Fund balance as of June 30, 2021 was restated from \$23,151,168 to \$5,055 as result of this prior period adjustment. Net position in the governmental activities at June 30, 2021 was also restated from \$(73,635,766) to \$(96,781,879). The Grants Program Compliance Manager will verify all grants received in advance are properly accounted for and reconciled with eligible expenditures incurred to ensure proper revenue recognition in accordance with GAAP.

Proposed Completion Date: Immediate.

Christine M. Dowdell, MSW Director



Christa Smith, MPA
Deputy Director

Department of Social Services

Section III. Federal Award Findings and Questioned Costs

Finding 2022-002, Material Weakness - Eligibility

Corrective Action Plan:

Goal: To ensure eligibility determination related to income documentation and calculation is completed appropriately for all applications by auditing a minimum of 5% of all applications completed monthly per employee and retaining electronic copies of the audits in One Drive.

Plan: Designated Supervisors/Managers, Senior Income Maintenance Caseworkers, and Quality Assurance staff will be tasked with auditing cases using the state audit form.

Performance Improvement Strategies:

- 1. Errors will be discussed individually with staff via monthly conferences with their supervisor or member of the supervisory team.
- 2. Copies of audit forms will be shared with staff which will identify trends, areas of improvement and progress.
- 3. In-service training will be developed based on common errors offered throughout the fiscal year and for all staff who are responsible for administering this program.
- 4. The QA/Training department will collaborate with Economic Services to develop a checklist to review approved applications that includes income documentation and calculation to ensure timely benefits to customers.

Responsible Parties: Energy Programs Team and Customer Care Center Team management as well as the Quality Assurance Team will perform second party audits on 5% of all processed Low-Income Household Energy Assistance Program applications.

Timeframes: Audits will be completed and retained on a monthly basis by IMC III (Lead Worker), and supervisor.

Christine M. Dowdell, MSW Director



Christa Smith, MPA

Deputy Director

Department of Social Services

Finding 2022-003, Significant Deficiency - Eligibility

Corrective Action Plan:

Goal: To ensure necessary Medicaid corrections are made by caseworkers in a timely manner and verified as completed by Medicaid management and/or Quality Assurance staff.

Plan: The County will include a due date to the auditing tool so that correction tasks request can be tracked and monitored for completion and accurateness. Eligibility errors will be given five business days to be completed by workers and Internal Controls will be completed in 10 business days as they may require streamlining or revamping of internal processes.

Performance Improvement Strategies:

- 1. Training will be given to supervisors, lead workers, and QA staff on proper usage and monitoring of due date requirements added to the audit tool.
- 2. Copies of reports will be stored in the shared Teams Channel for Medicaid Services.

Responsible Parties: Marissa D. Adams, Medicaid Services Division Director

Timeframes: Training for the usage of an audit tool is to be held no later than June 30, 2023, and usage of to begin immediately after is completed.

Christine M. Dowdell, MSW Director



Christa Smith, MPA Deputy Director

Department of Social Services

Finding 2022-004, Significant Deficiency and Non-Material Non-Compliance - Reporting

Corrective Action Plan:

Goal: To ensure US Treasury reports are submitted timely and accurately, the County will log into the US Treasury website to download and save copies of previously submitted ERAP reports.

Plan: The County will retain a repository with internally reviewed and uploaded reports.

Performance Improvement Strategies:

- 1. Prior to March 10, 2023, reports that were submitted in the US Treasury website related to ERAP were not able to be saved/retained.
- 2. Leadership will log into the US Treasury website and download all prior reports submitted + will continue to download and save reports submitted henceforth.
- 3. All staff who participate in the submission of reports will sign and date the submitted report to verify internal review of information submitted.
- 4. Copies of reports will be stored in the shared Teams Channel for ERAP.
- 5. Supporting reports/documentation and meetings related to US Treasury reports will be retained via printed/signed copies.

Responsible Parties: Mia Stockton, Economic Services Division Director

Timeframes: Prior reports submitted will be downloaded and retained no later than 3/17/2023. Future reports/updates to reports will be retained upon submission.

Christine M. Dowdell, MSW Director



Christa Smith, MPA Deputy Director

Department of Social Services

Finding 2022-005, Non-Material Non-Compliance - Eligibility

Corrective Action Plan:

Goal: To ensure timely completion, review, and all required signatures are obtained on the Family Services Agreements and retained on file.

Plan: The County will require F&C Supervisors to log the most recent PPR/CFT meetings on the monthly spreadsheet to track when the next FSA will be due for review.

Performance Improvement Strategies:

- 1. All PPR/CFT meetings will be held for each child in FC DSS custody every three months.
- 2. The meeting includes but is not limited to completion of FSAs and any other review tools necessary. All completed forms will have two-level review and signature and be maintained in the record.
- 3. The F&C Division already has a monthly spreadsheet to track monthly contact with youth in care. Two additional columns will be added to track the most recent meeting/form and the second column will target when the next id due to be reviewed.
- 4. All Supervisors will be expected to complete the two additional columns monthly recording the date of the last FSA review and projecting the next FSA review due date.
- 5. The Program Manager and Division Director will review the spreadsheet monthly to ensure that all FSAs have been completed timely.
- 6. In the event that an FSA is found to be untimely, the Supervisor/Program Manager/Division Director will ensure that the assigned caseworker completes the FSA review within 5 business days and routes any untimely forms for Program Manager review.

Responsible Parties: Family & Children's Services Division Director, Foster Care/Adoptions Program Manager, All Foster Care Supervisors, and Social Workers

Timeframes: Policy will be communicated to responsible parties no later than April 1, 2023 and implemented effective immediately.

